## CITY OF REVERE

*MASSACHUSETTS* 

Thomas G. Ambrosino, Mayor

PROGRAM AND OPERATING BUDGET

FISCAL YEAR 2012

## **CITY OF REVERE**

#### FISCAL YEAR - 2012 TOTAL BUDGET

Programs	FY12 Budget	FY11 Budget	Increase (Decrease)
General Government	36,083,097	36,103,146	(20,049)
Public Safety	16,478,798	16,387,113	91,685
Inspectional Services	715,380	696,860	18,520
Public Works	23,240,010	23,310,877	(70,867)
Human Services	1,513,846	1,310,636	203,210
Cultural and Recreation	700,673	625,800	<u>74,873</u>
Total Municipal Government:	78,731,804	78,434,432	297,372
Public Education	60,010,228	56,972,743	3,037,485
Total Fiscal Year 2011 Budget	138,742,032	<u>135,407,175</u>	<u>3,334,857</u>

Summaries of Appropriations	Pages A - F
General Government	Pages 1 - 44
Appeal Board Assessors Auditing City Clerk City Council Collector/Treasurer Conservation Commission Election License Management Information Systems Mayor Planning/Community Development Purchasing Solicitor Pension & Retirement	Pg. 1 Pg. 3 Pg. 6 Pg. 9 Pg. 12 Pg. 14 Pg. 19 Pg. 21 Pg. 24 Pg. 26 Pg. 28 Pg. 35 Pg. 38 Pg. 40 Pg. 44
Public Safety	Pages 45 - 73
Fire Police	Pg. 45 Pg. 59

Inspectional Services			Pages	74 - 82
Building	Pg.	74		
Health	Pg.	77		
Weights & Measures	Pg.	81		
Public Works			Pages	83 - 116
Public Works - General	Pg.	83		
PW - Parks Division	Pg.			
PW - Sewer/Water Billing	_	103		
PW - Sewer Division	_	107		
PW - Water Division	Pg.	112		
Health and Human Services			Pages	117 - 124
Council on Elder Affairs	Pg.	117		
Commission on Disabilities	Pg.	120		
Consumer Affairs	Pg.	122		
Veterans Affairs	Pg.	123		
Cultural and Recreation			Pages	125 - 133
Library	Pg.	125		
Recreation Services	Pg.	130		
List of City Employees			Pages	134 - 147
Public Education			Under	Separate Cover

#### **GENERAL GOVERNMENT:**

Department	Dept. Rec.	Mayor <i>Rec.</i>	Difference Mayor/	Previous Year	Increase (Decrease)
2 oparanom	2012	2012	Dept.	Approp.	(200,000)
Appeal Board	12,400	12,400	0	12,400	0
Assessors	428,044	399,491	(28,553)	276,591	122,900
Auditing	881,478	875,794	(5,684)	839,741	36,053
City Clerk	439,208	250,569	(188,639)	250,473	96
City Council	288,081	288,081	0	286,746	1,335
Collector/Treasurer	5,896,850	5,842,773	(54,077)	5,633,050	209,723
Conservation Commission	7,200	7,200	0	7,200	0
Election	291,896	287,550	(4,346)	258,547	29,003
License Commission	3,950	3,950	0	3,950	0
Management Info. System	702,817	656,336	(46,481)	624,819	31,517
Mayor	17,638,721	17,628,891	(9,830)	18,367,994	(739,103)
Community Development	183,895	180,891	(3,004)	171,788	9,103
Purchasing	192,653	190,146	(2,507)	186,212	3,934
Solicitor	318,657	305,158	(13,498)	302,309	2,849
Pension & Retirement	9,153,867	<u>9,153,867</u>	<u>0</u>	8,881,326	<u>272,541</u>
Total G. G.:	36,439,717	36,083,097	(356,619)	36,103,146	(20,049)

#### **PUBLIC SAFETY:**

Department	Dept. Rec. 2012	Mayor <i>Rec.</i> 2012	Difference Mayor/ Dept.	Previous Year Approp.	Increase (Decrease)
Fire Police	7,850,814 8,734,480	7,755,592 <u>8,723,206</u>	(95,222) (11,274)	7,960,695 <u>8,426,418</u>	(205,103) 296,788
Total P.S.:	16,585,294	16,478,798	(106,496)	16,387,113	91,685

#### **INSPECTIONAL SERVICES:**

Department	Dept. Rec. 2012	Mayor <i>Rec.</i> 2012	Difference Mayor/ Dept.	Previous Year Approp.	Increase (Decrease)
Building	376,806	279,667	(97,139)	269,632	10,035
Health	362,061	355,437	(6,624)	350,386	5,051
Weights & Measures	<u>81,505</u>	80,276	<u>(1,229)</u>	76,842	<u>3,434</u>
Total P.S.:	820,372	715,380	(104,992)	696,860	18,520

#### **PUBLIC WORKS:**

Department	Dept. Rec. 2012	Mayor <i>Rec.</i> 2012	Difference Mayor/ Dept.	Previous Year Approp.	Increase (Decrease)
Public Works	6,556,576	6,373,404	(183,172)	6,329,390	44,014
PW-Parks Division	531,077	522,077	(9,000)	620,375	(98,298)
PW-S/W Billing Division	13,791,484	13,786,348	(5,136)	14,008,516	(222,168)
PW-Sewer Division	1,591,576	1,572,976	(18,600)	1,204,811	368,165
PW-Water Division	985,205	<u>985,205</u>	<u>0</u>	1,147,785	(162,580)
Total P.W.:	23,455,918	23,240,010	(215,908)	23,310,877	(70,867)

#### **HUMAN SERVICES:**

Department	Dept. Rec. 2012	Mayor Rec. 2012	Difference Mayor/ Dept.	Previous Year Approp.	Increase (Decrease)
Council on Elder Affairs	247,282	238,155	(9,127)	230,594	7,561
Commission on Disabilities	4,900	4,900	0	4,900	0
Consumer Affairs	23,627	23,239	(388)	23,618	(379)
Veterans Affairs	1,249,121	1,247,552	<u>(1,569)</u>	1,051,524	196,028
Total H. & H. Srv.:	1,524,930	1,513,846	(11,084)	1,310,636	203,210

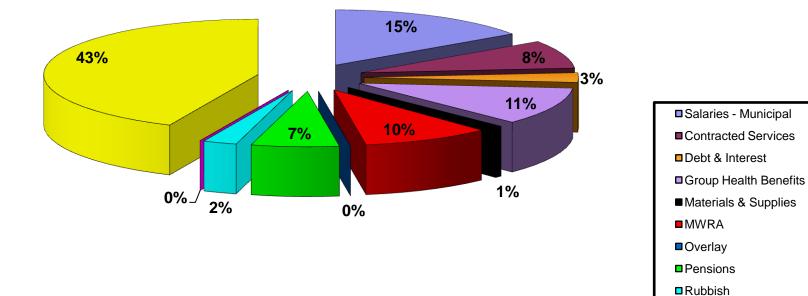
#### **CULTURAL and RECREATION:**

Department	Dept. Rec. 2012	Mayor Rec. 2012	Difference Mayor/ Dept.	Previous Year Approp.	Increase (Decrease)
Library	461,482	455,744	(5,738)	431,842	23,902
Recreation Services	247,052	<u>244,929</u>	<u>(2,123)</u>	193,958	<u>50,971</u>
Total C. & R.:	708,534	700,673	(7,861)	625,800	74,873

Totals					
Department	Dept. Rec. 2012	Mayor Rec. 2012	Difference Mayor/ Dept.	Previous Year Approp.	Increase (Decrease)
City Total:	79,534,765	78,731,804	(802,959)	78,434,432	297,372
School Dept:	60,010,228	60,010,228	<u>0</u>	56,972,743	3,037,485
Grand Total:	139,544,993	138,742,032	( <u>802,959</u> )	135,407,175	3,334,857
Proof					
Total G. G.:			0		0
Total P.S.:			0		0
Total P.S.: Total P.W.:			0 0		0
Total H. & H. Srv.:			0		0
Total C. & R.:			0		0
	-	-	0	-	-



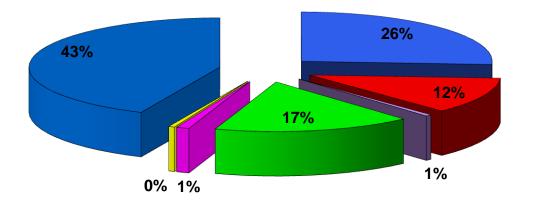
Total Amount Estimated - \$138,742,032



■ State Charges
■ Public Education

## **CITY OF REVERE FY 2012**

## **Program and Operating Budget**



- ■General Government \$36,083,097
- Public Safety \$16,478,798
- □Inspectional Services \$715,380
- Public Works \$23,240,010
- Human Services \$1,513,846
- □Cultural & Recreation \$700,673
- Public Education \$60,010,228

DEPARTMENT: APPEAL BOARD FY 2012

Position	Number Req.	Personnel Status	New Y or N	Salary Rate	Dept. Rec. 2012	Mayor Rec. 2012	Difference Mayor/ Dept.
Chairman	1	Appointed	N	1,600	1,600	1,600	
Members	5	Appointed	N	800	4,000	4,000	
Clerk	1	Appointed	N	6,000	6,000	6,000	
		TOTALS:			11,600	<u>11,600</u>	0
	Daniera V	/ A			44.000	D.W. D	0
	Previous Y	ear Appropriat	IOH.		11,600	Diff. Prev:	0

APPEAL BOARD FY 2012 **DEPARTMENT: Appropriations:** Difference Dept. Mayor Mayor/ Rec. Rec. 2012 2012 Dept. Summary of Materials and Supplies - FY 2012 Control Account: Office Supplies Miscellaneous Office Supplies, Book Binding, Etc. 800 800 Totals: 800 800 0 Previous Year Appropriation: 800 0 Diff. Prev: APPEAL BOARD - DEPARTMENTAL TOTALS **CURRENT YEAR RECOMMENDATION:** 12,400 12,400 0

12,400

Diff. Prev:

PREVIOUS YEAR APPROPRIATION:

0

DEPARTMENT: ASSESSORS FY 2012

Position:	Number Req.	Personnel Status	New Y or N	Salary Rate	Dept. Rec. 2012	Mayor Rec. 2012	Difference Mayor/ Dept.
Chairman	1	Appointed	N	66,422	48,138	46,997	(1,140)
Assessor - Office Manager	1	Appointed	N	50,007	50,007	48,823	(1,184)
Assessor - Data Manager	1	Appointed	N	42,065	42,065	41,069	(997)
Special Assistant to Board (pt 28 hrs)	1	Appointed	N	52,362	37,593	36,703	(891)
Principal Clerk	1	Civil Serv.	N	39,398	39,398	38,465	(932)
Part Time (22 hrs)	1		N	Hourly	15,009	0	(15,009)
Longevity					12,800	12,497	(303)
Overtime					5,000	2,500	(2,500)
Educational Incentive					7,957	7,769	(188)
Sick Leave Buy Back					4,576	4,468	(108)
		TOTALS:			262,544	<u>239,291</u>	(23,253)
	Previous `	Year Appropria	tion:		235,391	Diff. Prev:	3,900

DEPARTMENT:	ASSESSORS		FY 2012	
Appropriations:		Dept. Rec. 2012	Rec.	Difference Mayor/ Dept.
Summary of Purchase of Services Control Account: Data Processing	- FY 2012			
Supplies and Materials for Processing of	of Tax Bills	7,500	5,000	
	Totals:	<u>7,500</u>	<u>5,000</u>	(2,500)
	Previous Year Appropriation:	5,000	Diff. Prev:	0
Summary of Materials and Supplies Control Account: Office Supplies	- FY 2012			
Miscellaneous Office Supplies, Book Bi	nding, maint/service equipment, Etc.	5,000	3,700	
	Totals:	5,000	<u>3,700</u>	(1,300)
	Previous Years Appropriation:	3,700	Diff. Prev:	0
Summary of Other Charges and Expend Control Account: Other Expenses	ditures - FY 2012			
Dues, Conferences, Etc.		3,000	1,500	
	Totals:	3,000	<u>1,500</u>	(1,500)

1,500

Diff. Prev:

Previous Year Appropriation:

0

DEPARTMENT:	ASSESSORS	F	Y 2012	
Appropriations:		Dept. Rec. 2012	Mayor Rec. 2012	Difference Mayor/ Dept.
Revaluation - FY 2012				
Interim Year Adjustment - Patriot Prope Patriot Properties Computer support	rties	150,000 0	150,000 0	
	Totals:	<u>150,000</u>	<u>150,000</u>	0
	Previous Year Appropriation:	31,000	Diff. Prev:	119,000
ASSESSORS - DEPARTMENTAL TOT	ALS:			

428,044

276,591

399,491

Diff. Prev:

**CURRENT YEAR RECOMMENDATIONS:** 

PREVIOUS YEAR APPROPRIATION:

(28,553)

122,900

DEPARTMENT: AUDITING FY 2012

Position:	Number Req.	Personnel Status	New Y or N	Salary Rate	Dept. Rec. 2012	Mayor Rec. 2012	Difference Mayor/ Dept.
Auditor/Budget Dir.	1	Appointed	N	88,541	88,541	86,446	(2,096)
Assistant City Auditor	1	Appointed	N	50,007	50,007	48,823	(1,184)
Principal Clerk	1	Appointed	N	39,399	39,399	38,466	(933)
Principal Clerk	1	Appointed	N	39,399	39,399	38,466	(933)
Overtime					2,500	2,500	
Longevity					2,000	1,953	(47)
Educational Incentive					16,488	16,103	(386)
Sick Leave Buy Back					4,535	4,428	(107)
		TOTALS:			242,869	<u>237,185</u>	(5,684)
	Previous `	Year Appropriat	ion:		229,066	Diff. Prev:	8,119

DEPARTMENT: AUDITING FY 2012

Appropriations:		Dept. Rec. 2012	Mayor Rec. 2012	Difference Mayor/ Dept.
Control Account: City Hall Telephone S	System			
Telephone Service for Centrex System Maintenance Cost	and	47,000	47,000	
	Totals:	<u>47,000</u>	<u>47,000</u>	0
	Previous Year Appropriation:	47,000	Diff. Prev:	0
Summary of Materials and Supplies Control Account: Office Supplies	- FY 2012			
Office Supplies, Stationery, Schedules,	, Printing of Budget, Etc.	5,000	5,000	
	Totals:	<u>5,000</u>	<u>5,000</u>	0
	Previous Year Appropriation:	5,000	Diff. Prev:	0

DEPARTMENT:	AUDITING		FY 2012	
Appropriations:		Dept. Rec. 2012	Mayor Rec. 2012	Difference Mayor/ Dept.
Summary of Other Charges and Expe Control Account: Insurance	enditures - FY 2012			
Insurance Coverage for all City-Owner and other Real Property, Liability, Equipments, Casualty. Including Institute of the Control of the Con	uipment, Bonding	586,609	586,609	*
	Totals:	<u>586,609</u>	<u>586,609</u>	0
	Previous Year Appropriation:	558,675	Diff. Prev:	27,934
Summary of Local Aid Reserves	- FY 2012			
Local Aid Reserve Account		0	0	
	Totals:	<u>0</u>	<u>0</u>	0
	Previous Year Appropriation:	0	Diff. Prev:	0
AUDITING - DEPARTMENTAL TOTA	ALS:			
CURRENT YEAR R	RECOMMENDATIONS:	<u>881,478</u>	875,794	(5,684)
PREVIOUS YEAR A	APPROPRIATION:	839,741	Diff. Prev:	36,053

<sup>\*</sup> This represents an estimated 5% of increase

DEPARTMENT: CITY CLERK FY 2012

Position	Number Req.	Personnel Status	New Y or N	Salary Rate	Dept. Rec. 2012	Mayor Rec. 2012	Difference Mayor/ Dept.
City Clerk	1	Tenured	N	75,356	75,356	73,424	(1,932)
Assistant City Clerk	1	Appointed	N	44,033	44,033	42,904	(1,129)
1st Assistant City Clerk (16.5 hrs)	1	Appointed	N	39,398	16,668	16,163	(505)
Asst City Clerk (21.5 hrs) (26 yr step)	1	Appointed	N	46,234	25,488	25,488	0
* Assistant City Clerk (26 yr Step) (15.5 hrs)	1	Appointed	N	44,033	17,500	0	(17,500)
* 1st Assistant City Clerk (20 hrs)	1	Appointed	N	39,398	20,204	0	(20,204)
Assistant City Clerk	1	Appointed	N	44,033	44,033	42,904	(1,129)
Extra Clerk - Overtime					2,000	2,000	
Longevity				11,550	14,485	14,433	(52)
Educational Incentive					5,652	5,507	(145)
Sick Leave Buy Back					5,066	4,346	(720)
		TOTALS:			270,485	<u>227,169</u>	(43,316)
	Previous `	Year Appropriat	ion:		227,073	Diff. Prev:	96

<sup>\*</sup> Compensation derived from parking meter receipts

DEPARTMENT: CITY CLERK FY 2012

Position	Number Req.	Personnel Status	New Y or N	Salary Rate	Dept. Rec. 2012	Mayor Rec. 2012	Difference Mayor/ Dept.
*** Parking Clerk	1	Appointed	N	25,968	25,968	0	(25,968)
** Sr. Parking Control Officer	3	Appointed	N	36,671	110,013	0	(110,013)
** Prk. Control Officer PT (17.5hrs)	1	Appointed	N	36,671	16,455	0	(16,455)
** Special Transportation Clerk (18.50 hrs)	1	Appointed	N	36,671	16,455	0	(16,455)
** Transportation Expenses					2,400	0	(2,400)
		TOTALS:			145,323	<u>0</u>	(145,323)
	Previous \	∕ear Appropriat	ion:		0	Diff. Prev:	0

<sup>\*\*</sup> Compensation derived from parking violation receipts

<sup>\*\*\*</sup> Compensation derived from parking meter receipts

DEPARTMENT:	TMENT: CITY CLERK		FY 2012			
Appropriations:		Dept. Rec. 2012	Mayor Rec. 2012	Difference Mayor/ Dept.		
Summary of Purchase of Services Control Account: Contracted Services	- FY 2012					
Copy Machine Rental and Supplies, Sul Office Supplies, Dues and Fees, Etc.	oscriptions,	23,400	23,400			
	Totals:	<u>23,400</u>	<u>23,400</u>	0		
	Previous Year Appropriation:	23,400	Diff. Prev:	0		
CITY CLERK - DEPARTMENTAL TOTA	ALS					
CURRENT YEAR RE	COMMENDATIONS:	<u>439,208</u>	<u>250,569</u>	(188,639)		
PREVIOUS YEAR AP	PROPRIATION:	250,473	Diff. Prev:	96		

DEPARTMENT: CITY COUNCIL FY 2012

Position	Number Req.	Personnel Status	New Y or N	Salary Rate	Dept. Rec. 2012	Mayor Rec. 2012	Difference Mayor/ Dept.
President	1	Elected	N	16,976	16,976	16,976	
Members	10	Elected	N	15,232	152,325	152,325	
Clerk of Council and Comm.	4	Appointed	N	5,330	21,320	21,320	
Longevity					34,100	34,100	
		TOTALS:			224,721	224,721	0
	Dania	/			000 000	D.W. D	4 225
	Previous \	∕ear Appropriat	ion:		223,386	Diff. Prev:	1,335

DEPARTMENT: CITY COUNCIL FY 2012

## **Appropriations:**

Summary of Purchase of Services - FY 2	2012	Dept. Rec. 2012	Mayor Rec. 2012	Difference Mayor/ Dept.
Control Account: Office Supplies				
Office Supplies, Dues, City Council Expenses,				
Publications, Equipment, Maintenance, Rentals	Etc.	63,360	63,360	
	Totals:	<u>63,360</u>	63,360	0
Previ	ous Year Appropriation:	63,360	Diff. Prev:	0
CITY COUNCIL - DEPARTMENTAL TOTALS				
CURRENT YEAR RECOMME	ENDATIONS:	<u>288,081</u>	<u>288,081</u>	0
PREVIOUS YEAR APPROPR	IATION:	286,746	Diff. Prev:	1,335

**DEPARTMENT:** 

# DIRECTOR OF FINANCE COLLECTOR / TREASURER

FY 2012

Position	Number Req.	Personnel Status	New Y or N	Salary Rate	Dept. Rec. 2012	Mayor Rec. 2012	Difference Mayor/ Dept.
City Collector/Treasurer (26 yr step)	1	Tenured	N	114,715	114,715	112,000	(2,715)
Asst. City Collector	1	Appointed	N	50,007	50,007	48,823	(1,184)
Principal Clerk	1	Appointed	N	39,398	39,398	38,465	(932)
Deputy Coll/Cashier Sr.	2	Appointed	N	36,671	73,342	71,606	(1,736)
Deputy Coll/Cashier Jr.	2	Appointed	N	34,330	68,660	67,035	(1,625)
Asst. City Treasurer	1	Appointed	N	50,007	50,007	48,823	(1,184)
Principal Clerk	2	Appointed	N/Y	39,398	78,796	38,465	(40,330)
Asst. Tax Title Custodian	1	Appointed	N	34,330	34,330	33,518	(813)
Longevity					9,000	8,787	(213)
Educational Incentive					38,194	34,405	(3,789)
Sick Leave Buy Back					6,252	6,696	444
Overtime					5,000	5,000	
		TOTALS:			567,701	<u>513,624</u>	(54,077)
	Previous `	Year Appropriat	ion:		509,716	Diff. Prev:	3,908

**DEPARTMENT:** 

# DIRECTOR OF FINANCE COLLECTOR / TREASURER

FY 2012

**Appropriations:** 

	Dept. Rec. 2012	Mayor Rec. 2012	Difference Mayor/ Dept.
Summary of Purchase of Services - FY 2012 Control Account: Banking Services			
Bank Charges and Related Services.	161,000	161,000	
Totals:	<u>161,000</u>	<u>161,000</u>	0
Previous Year Appropriation:	121,000	Diff. Prev:	40,000
Control Account: Certification of Notes and Bonds			
Certification of Notes and Bonds Issued by the City.	80,000	80,000	
Totals:	80,000	80,000	0
Previous Year Appropriation:	80,000	Diff. Prev:	0

**DEPARTMENT:** 

## DIRECTOR OF FINANCE COLLECTOR / TREASURER

FY 2012

**Appropriations:** 

		Dept. Rec. 2012	Mayor Rec. 2012	Difference Mayor/ Dept.
Summary of Materials and Supplies Control Account: Office Supplies	- FY 2012			200
Misc. Office Supplies, Equipment Lease	e, Tax Bills Etc.	43,000	43,000	
	Totals:	43,000	43,000	0
	Previous Year Appropriation	43,000	Diff. Prev:	0
Summary of Other Charges and Expen Control Account: Tax Title	ditures - FY 2012			
Tax Title Foreclosures and Takings		100,000	100,000	
	Totals:	100,000	100,000	0
	Previous Year Appropriation	100,000	Diff. Prev:	0
Control Account: Medicare Tax Accour	nt			
Medicare Tax Account as Per Budget F of 1985, For Employees Hired after Ma Mandated Appropriation.		1,031,496	1,031,496	
	Totals:	<u>1,031,496</u>	<u>1,031,496</u>	0
	Previous Year Appropriation	982,378	Diff. Prev:	49,118

DEPARTMENT:	DIRECTOR OF FINANCE	
	COLLECTOR / TREASURER	

Appropriations:		Dept. Rec. 2012	Mayor Rec. 2012	Difference Mayor/ Dept.
Summary of Purchase of Services Control Account: Municipal Auditing S	- FY 2012 Services			
Full Financial Audit to Include all City Mandated by the Single Audit Act of 1 Includes School Department, Retirem Community Development.	984.	61,000	61,000	
GASB 45 Actuarial Services		1,500	1,500	
	Totals:	<u>62,500</u>	<u>62,500</u>	0
	Previous Year Appropriation:	81,000	Diff. Prev:	(18,500)
Summary of Debt Service Control Account: Bonded Debt	- FY 2012			
Principal Payments on Outstanding Bonded Indebtedness (tax levy)		2,454,643	2,454,643 (1)	
Less: Lease Rental Car Subsidy Less: Ameresco Payment from School	ol Dept	(500,000) (424,000)	(500,000) (424,000)	
	Totals:	<u>1,530,643</u>	<u>1,530,643</u>	0
	Previous Year Appropriation	887,600	Diff. Prev:	643,043
Control Account: Bonded Debt - Intere	est			
Interest Payments on Outstanding Bo Temporary Borrowing (tax levy) Less: Lease Rental Car Subsidy Less: Ameresco Payment from School		2,135,160 (500,000) (320,159)	2,135,160 <b>(1)</b> (500,000) (320,159)	
	Totals:	<u>1,315,001</u>	<u>1,315,001</u>	0
	Previous Year Appropriation	2,030,960	Diff. Prev:	(715,959)

FY 2012

DEPARTMENT:	DIRECTOR OF FINANCE	FY 2012		
	COLLECTOR / TREASURER			
Appropriations:		Dept. Rec. 2012	Mayor Rec. 2012	Difference Mayor/ Dept.
Summary of Debt Service Control Account: Bonded Debt	- FY 2012			·
Principal Payments on Outstanding E	Bonded Indebtedness (Enterprise Fund)	847,100	847,100 *	
	Totals:	<u>847,100</u>	<u>847,100</u> (2)	0
	Previous Year Appropriation	696,783	Diff. Prev:	150,317
Control Account: Bonded Debt - Inter	rest			
Interest Payments on Outstanding Bo	onded Indebtedness and			
Temporary Borrowing (Enterprise Fu	nd)	158,409	158,409 *	
	Totals:	<u>158,409</u>	<u>158,409</u> (2)	0
	Previous Year Appropriation	100,613	Diff. Prev:	57,796
COLLECTOR/TREASURER - DEPA	RTMENTAL TOTALS			
CURRENT YEAR F	RECOMMENDATIONS:	<u>5,896,850</u>	<u>5,842,773</u>	(54,077)
PREVIOUS YEAR	APPROPRIATIONS:	5,633,050	Diff. Prev:	209,723

#### (2) See Appendix, Exhibit 2

<sup>\*</sup> Note: Although Debt & Interest amounts are listed in the Collector/Treasure budget, the cost associated will be included in the enterprise fund figures and not included as part of the tax levy.

DEPARTMENT: CONSERVATION COMMISSION FY 2012

	Number Req.	Personnel Status	New Y or N	Salary Rate	Dept. Rec. 2012	Mayor Rec. 2012	Difference Mayor/ Dept.
Chairman	1	Appointed		1,600	1,600	1,600	
Members	6	Appointed		800	4,800	4,800	
		TOTALS:			6,400	<u>6,400</u>	0
	Previous Y	ear Appropriat	ion:		6,400	Diff. Prev:	0

DEPARTMENT: CONSERVATION COMMISSION FY 2012

## **Appropriations:**

		Dept. Rec. 2012	Mayor Rec. 2012	Difference Mayor/ Dept.
Summary of Materials and Supplies Control Account: Office Supplies	- FY 2012			
Office Supplies, Maintenance		800	800	
	Totals:	<u>800</u>	800	0
	Previous Year Appropriation	800	Diff. Prev:	0
CONSERVATION COMMISSION - DE	PARTMENTAL TOTALS			
CURRENT YEAR RI	ECOMMENDATIONS	<u>7,200</u>	<u>7,200</u>	0
PREVIOUS YEAR A	PPROPRIATIONS	7,200	Diff. Prev:	0

DEPARTMENT: ELECTION FY 2012

Position	Number Req.	Personnel Status	New Y or N	Salary Rate	Dept. Rec. 2012	Mayor Rec. 2012	Difference Mayor/ Dept.
Election Commissioner and Secretary	1	Appointed	N	61,047	61,047	59,601	(1,446)
Assistant Election Commissioner (26 yr step)	1	Appointed	N	46,234	46,234	45,140	(1,094)
Clerk & Typist	1	Appointed	N	34,330	34,330	33,518	(813)
Chairman of Board	1	Appointed	N	1,600	1,600	1,600	
Board Members	2	Appointed	N	800	1,600	1,600	
Longevity					6,500	6,346	(154)
Educational Incentive					7,153	6,984	(169)
Sick Leave Buy Back					2,986	2,915	(71)
		TOTALS:			161,450	<u>157,704</u>	(3,736)
	Previous Y	ear Appropriat	ion:		154,147	Diff. Prev:	3,557

DEPARTMENT: ELECTION FY 2012

A			
ADI	orob	riatic	ns:

дрорнацона.		Dept. Rec. 2012	Mayor Rec. 2012	Difference Mayor/ Dept.
Summary of Purchase of Services Control Account: Administrative Person	- FY 2012 onnel			
Poll Workers and Talliers		57,375	57,375	
Other Salaries		8,500	8,500	
Custodial Services (School)		8,300	8,300	
	Totals:	<u>74,175</u>	<u>74,175</u>	0
	Previous Year Appropriation:	56,000	Diff. Prev:	18,175
Control Account: Rentals				
Rental of Polling Locations, Handicap	Ramp, and Vehicles for			
Transportation of Equipment.		4,386	4,386	
	Totals:	<u>4,386</u>	<u>4,386</u>	0
	Previous Year Appropriation:	3,000	Diff. Prev:	1,386
Control Account: Data Processing				
Services & Software, Street Listings, C	Census, Etc.	37,885	37,885	
	Totals:	<u>37,885</u>	<u>37,885</u>	0
	Previous Year Appropriation	32,000	Diff. Prev:	5,885

DEPARTMENT:	ELECTION		FY 2012	
Appropriations:  Control Account: Census Material		Dept. Rec. 2012	Mayor Rec. 2012	Difference Mayor/ Dept.
Postage for Distribution of Census Mat	erial	11,500	11,500	
1 ostage for Distribution of Cerisas Mat	Totals:	11,500	<u>11,500</u>	0
	Previous Year Appropriation	11,500	Diff. Prev:	0
Summary of Materials and Supplies Control Account: Office Supplies	- FY 2012			
Newspaper Publications, Data Process Miscellaneous Supplies.	ing Materials,	2,500	1,900	
Miscellarieous Supplies.	Totals:	<u>2,500</u>	<u>1,900</u>	(600)
	Previous Year Appropriation	1,900	Diff. Prev:	0
ELECTION - DEPARTMENTAL TOTAL	_S			
CURRENT YEAR RE	COMMENDATIONS	<u>291,896</u>	<u>287,550</u>	(4,346)
PREVIOUS YEAR AF	PPROPRIATIONS	258,547	Diff. Prev:	29,003

DEPARTMENT: LICENSE COMMISSION FY 2012

### Salaries and Wages:

Position	Number Req.	Personnel Status	New Y or N	Salary Rate	Dept. Rec. 2012	Mayor Rec. 2012	Difference Mayor/ Dept.
Chairperson/Secretary	1	Appointed	N	1,600	1,600	1,600	
Commissioner	2	Appointed	N	800	1,600	1,600	
		TOTALS:			3,200	<u>3,200</u>	0
	Previous \	∕ear Appropriat	ion		3,200	Diff. Prev:	0

DEPARTMENT: LICENSE COMMISSION FY 2012

		Dept. Rec. 2012	Mayor Rec. 2012	Difference Mayor/ Dept.
Summary of Materials and Supplies Control Account: Office Supplies	- FY 2012			
Purchase of Supplies, License Forms, Date		750	750	
Stamp Maintenance, Legal Ads, Etc.	Totals:	<u>750</u>	<u>750</u>	0
	Previous Year Appropriation:	750	Diff. Prev:	0
LICENSE COMMISSION - DEPARTME	ENTAL TOTALS			
CURRENT YEAR RE	COMMENDATIONS:	<u>3,950</u>	<u>3,950</u>	0
PREVIOUS YEAR AF	PPROPRIATIONS:	3,950	Diff. Prev:	0

**DEPARTMENT:** 

### MANAGEMENT INFORMATION FY 2012 **SYSTEMS**

### **Salaries and Wages**

Position	Number Req.	Personnel Status	New Y or N	Salary Rate	Dept. Rec. 2012	Mayor Rec. 2012	Difference Mayor/ Dept.
M.I.S. Director	1	Appointed	N	83,981	83,981	81,993	(1,988)
Assistant Director	1	Appointed	N	44,033	44,033	0	(44,033)
Educational Incentive					0	0	
Sick Leave Buy Back					1,632	1,593	(39)
Longevity					900	<u>879</u>	(21)
		TOTALS:			130,546	<u>84,465</u>	(46,081)
	Previous Y	ear Appropriat	ion:		83,776	Diff. Prev:	689

DEPARTMENT: MANAGEMENT INFORMATION FY 2012
SYSTEMS

Appropriations:	EV 2242	Dept. Rec. 2012	Rec.	Difference Mayor/ Dept.
Summary of Purchase of Services Control Account: Computer Operation	- FY 2012 is			
Maintenance & Supplies for Unisys Ha Software. Support Services, Miscellan Acquisitions, Professional Services, E	eous	570,271	570,271	
	Totals:	<u>570,271</u>	<u>570,271</u> <b>(3</b> )	0
	Previous Year Appropriation:	539,443	Diff. Prev:	30,828
Summary of Materials and Supplies Control Account: Office Supplies	- FY 2012			
Miscellaneous Office Supplies		2,000	1,600	
	Totals:	<u>2,000</u>	<u>1,600</u>	(400)
	Previous Year Appropriation:	1,600	Diff. Prev:	0
MANAGEMENT INFORMATION SYST	TEMS - DEPARTMENTAL TOTALS			
CURRENT YEAR RI	ECOMMENDATIONS:	702,817	<u>656,336</u>	(46,481)
PREVIOUS YEAR A	PPROPRIATIONS:	624,819	Diff. Prev:	31,517

### Salaries and Wages:

Position	Number Req.	Personnel Status	New Y or N	Salary Rate	Dept. Rec. 2012	Mayor Rec. 2012	Difference Mayor/ Dept.
Mayor	1	Elected	N	112,235	112,235	109,579	(2,656)
Mayor's Administrative Assistant	1	Appointed	N	58,658	58,658	57,269	(1,388)
Executive Secretary	1	Appointed	N	50,007	50,007	48,823	(1,184)
Sr. Secretary (26.25 hrs) (26 yr step)	1	Appointed	N	38,505	25,917	25,423	(494)
Principal Clerk	1	Appointed	N	39,398	39,398	38,465	(932)
Longevity					19,742	19,275	(467)
Educational Incentive					18,489	17,928	(561)
Sick Leave Buy Back					6,239	6,092	(148)
Revere Representative to Northeast Regional Vocational School	1 I	Elected	N	6,000	6,000	6,000	
Longevity					5,100	5,100	
		TOTALS:			341,785	<u>333,954</u>	(7,830)
	Previous Y	ear Appropriat	ion:		329,234	Diff. Prev:	4,720

Ann	ronr	iatio	ne:
App	ropr	ialio	115.

		Dept. Rec. 2012	Mayor Rec. 2012	Difference Mayor/ Dept.
Summary of Purchase of Services - FY 2012 Control Account: Regional Vocational Schools				200.
City of Revere Contribution to Operation of Northeast Metropolitan Regional Vocational School		1,516,156	1,516,156 (4	1)
Minuteman Technical		0	0	
Тс	otals:	<u>1,516,156</u>	<u>1,516,156</u>	0
Previous Yea	r Appropriation:	1,580,723	Diff. Prev:	(64,567)
Control Account: Expenses- Northeast Met. Reg. Voc.	School			
Expense Allowance for Northeast Metropolitan Regional Vocational School Representative	ıl	6,000	6,000	
To	otals:	6,000	<u>6,000</u>	0
Previous Yea	r Appropriation:	6,000	Diff. Prev:	0
Control Account: Human Rights Commission				
Expenses Associated with Affairs of the Revere Human Rights Commission	1	0	0	
To	otals:	<u>0</u>	<u>0</u>	0
Previous Yea	r Appropriation:	0	Diff. Prev:	0

<sup>(4)</sup> See Appendix, Exhibit 4

		Dept. Rec. 2012	Mayor Rec. 2012	Difference Mayor/ Dept.
Control Account: Home Care				
Chelsea, Revere, Winthrop, Home Car Contribution by City of Revere.	e Center, Inc.	45,000	45,000	
	Totals:	<u>45,000</u>	<u>45,000</u>	0
	Previous Year Appropriation:	40,000	Diff. Prev:	5,000
Control Account: Consultant Negotiato	r			
Contract for Labor Consultant Negotiate	or	15,000	15,000	
	Totals:	<u>15,000</u>	<u>15,000</u>	0
	Previous Year Appropriation:	15,000	Diff. Prev:	0

DEPARTMENT:	MAYOR		FY 2012	
Appropriations:		Dept. Rec. 2012	Mayor Rec. 2012	Difference Mayor/ Dept.
Summary of Materials and Supplies Control Account: Office Supplies	- FY 2012			
Office Supplies, Equipment Maintenan	ce,	10,000	8,000	
	Totals:	10,000	<u>8,000</u>	(2,000)
	Previous Year Appropriation:	8,000	Diff. Prev:	0
Summary of Personal Services Control Account: Employee Dental/Vis	- FY 2012 ion - DPW			
Mass. Public Employee Dental/ Vision		25,000	25,000	
	Totals:	<u>25,000</u>	<u>25,000</u>	0
	Previous Year Appropriation:	0	Diff. Prev:	25,000
Summary of Personal Services Control Account: Group Health	- FY 2012			
Employee Group Health and Insurance Less: Premium Holiday (4 weeks)	e Program.	16,456,281 (1,265,868)	16,456,281 <b>(5</b> ) (1,265,868)	)
	Totals:	<u>15,190,413</u>	<u>15,190,413</u>	0
	Previous Year Appropriation:	15,918,241	Diff. Prev:	(727,828)

DEPARTMENT:	MAYOR		FY 2012	
Appropriations:		Dept. Rec. 2012	Mayor Rec. 2012	Difference Mayor/ Dept.
Control Account: Worker's Compensat	ion			
Benefits to Injured City Employees Including Utilization Review Third Party Administrative Fee		300,724.67 25,000	300,725 25,000	
	Totals:	<u>325,725</u>	<u>325,725</u> (6)	0
	Previous Year Appropriation:	307,900	Diff. Prev:	17,825
Control Account: Unemployment Comp	pensation			
Unemployment Compensation Benefits	Charged to City	60,000	60,000	
	Totals:	60,000	60,000	0
	Previous Year Appropriation:	41,896	Diff. Prev:	18,104

<sup>(6)</sup> See Appendix, Exhibit 6

дриорнацона.	Dept. Rec. 2012	Mayor Rec. 2012	Difference Mayor/ Dept.
Control Account: Medical Benefits			
Payment of Medical Benefits to All Eligible City Employees	75,643	75,643	
Totals:	<u>75,643</u>	<u>75,643</u> (6)	0
Previous Year Appropriation:	95,000	Diff. Prev:	(19,357)
Control Account: Reserve for Contract Negotiation			
Contract Negotiations	0	0	
Totals:	<u>0</u>	<u>0</u>	0
Previous Year Appropriation:	0	Diff. Prev:	0

<sup>(6)</sup> See Appendix, Exhibit 6

DEPARTMENT:	MAYOR	FY	/ 2012	
Appropriations:		Dept. Rec. 2012	Mayor Rec. 2012	Difference Mayor/ Dept.
Control Account: Municipal Association	ons			
Payment of US Conf of Mayors; Mass	s Municipal Assoc;	28,000	28,000	
Metro. Mayors Coalition	Totals:	28,000	<u>28,000</u>	0
	Previous Year Appropriation:	26,000	Diff. Prev:	2,000

#### MAYOR - DEPARTMENTAL TOTALS

CURRENT YEAR RECOMMENDATIONS:	<u>17,638,721</u>	<u>17,628,891</u>	(9,830)
PREVIOUS YEAR APPROPRIATIONS:	18,367,994	Diff. Prev:	(739,103)

**DEPARTMENT:** 

# PLANNING and COMMUNITY DEVELOPMENT

FY 2012

### **Salaries and Wages:**

Position	Number Req.	Personnel Status	New Y or N	Salary Rate	Dept. Rec. 2012	Mayor Rec. 2012	Difference Mayor/ Dept.
City Planner (26yr step)	1	Civil Service	N	62,329	62,329	60,854	(1,475)
Sr. Clerk Typist	1	Appointed	N	36,671	0	0	
Planning Board Chairman	1	Appointed	N	1,600	1,600	1,600	
Planning Board Members	8	Appointed	N	800	6,400	6,400	
Longevity					21,450	20,942	(508)
Educational Incentive					35,216	34,382	(834)
Sick Leave Buy Back					7,900	7,713	(187)
		TOTALS:			134,895	<u>131,891</u>	(3,003)
	Previous Y	ear Appropriati	on:		122,788	Diff. Prev:	9,103

**DEPARTMENT:** 

# PLANNING and COMMUNITY DEVELOPMENT

FY 2012

		Dept. Rec. 2012	Mayor Rec. 2012	Difference Mayor/ Dept.
Summary of Purchase of Services Control Account: Design & Engineering	- FY 2012 g			
Engineering/Design Community Develo	opment Projects.			
		36,000	36,000	
	Totals:	<u>36,000</u>	<u>36,000</u>	0
	Previous Year Appropriation:	36,000	Diff. Prev:	0
Control Account: Work Study Program				
College Work Study Program for Rever	re College Students.	7,500	7,500	
	Totals:	<u>7,500</u>	<u>7,500</u>	0
	Previous Year Appropriation:	7,500	Diff. Prev:	0
Summary of Materials and Supplies Control Account: Office Supplies	- FY 2012			
Supplies, legal ads and Equipment.		3,000	3,000	
	Totals:	3,000	3,000	0
	Previous Year Appropriation:	3,000	Diff. Prev:	0

**PLANNING** and FY 2012 **DEPARTMENT:** 

**COMMUNITY DEVELOPMENT** 

-					-						
л	_	_	ra	_		•	ь.	^	n	<b>~</b> :	
$\boldsymbol{H}$	L	L		LJ		1				s:	
	~	~	. •	~		•	••	•		•	

Appropriat	tions:	Dept. Rec. 2012	Mayor Rec. 2012	Difference Mayor/ Dept.
_	Materials and Supplies - FY 2012 unt - Office Supplies - Traffic Commission			
Miscellaneou Maintenance	s Office Supplies, Equipment, , Legal Ads.	2,500	2,500	
	Totals:	<u>2,500</u>	<u>2,500</u>	0
	Previous Year Appropriation:	2,500	Diff. Prev:	0
PLANNING a	and COMMUNITY DEVELOPMENT - DEPARTMENTAL TOTALS			
	CURRENT YEAR RECOMMENDATIONS:	<u>183,895</u>	<u>180,891</u>	(3,004)
	PREVIOUS YEAR APPROPRIATIONS:	171,788	Diff. Prev:	9,103

DEPARTMENT: PURCHASING FY 2012

### Salaries and Wages:

Position	Number Req.	Personnel Status	New Y on N	Salary Rate	Dept. Rec. 2012	Mayor Rec. 2012	Difference Mayor/ Dept.
Purchasing Agent (26 yr step)	1	Appointed	N	64,523	64,523	62,996	(1,527)
Clerk Typist	1	Appointed	N	34,330	34,330	33,518	(813)
Longevity					3,900	3,808	(92)
Educational Incentive					1,202	1,173	(28)
Sick Leave Buy Back					1,999	1,952	(47)
		Totals:			105,953	<u>103,446</u>	(2,508)
	Previous Y	ear Appropriat	ion:		99,512	Diff. Prev:	3,934

**PURCHASING** FY 2012 **DEPARTMENT: Appropriations:** Dept. Mayor **Difference** Rec. Mayor/ Rec. 2012 2012 Dept. Summary of Purchase of Services - FY 2012 Control Account: Postage Postage for City Hall Mailings, Quarterly Tax Bills, Excise Tax Bills, Water and Sewer Bills, Etc. 84,000 84,000 Totals: 84,000 84,000 0 Previous Year Appropriation: 84,000 0 Diff. Prev: Summary of Materials and Supplies - FY 2012 Control Account: Office Supplies Office Supplies, Purchase Orders, Schedules, Equipment Maintenance, Etc. 2,700 2,700 Totals: 2,700 2,700 0 Previous Year Appropriation: 2,700 Diff. Prev: 0

PURCHASING - DEPARTMENTAL TOTALS			
CURRENT YEAR RECOMMENDATION	<u>192,653</u>	<u>190,146</u>	(2,507)
PREVIOUS YEAR APPROPRIATION	186.212	Diff. Prev:	3.934

DEPARTMENT: SOLICITOR FY 2012

### Salaries and Wages:

Position	Number Req.	Personnel Status	New Y or N	Salary Rate	Dept. Rec. 2012	Mayor Rec. 2012	Difference Mayor/ Dept.
City Solicitor	1	Appointed	N	71,397	71,397	69,708	(1,690)
1st Asst. City Solicitor	1	Appointed	N	67,512	67,512	65,914	(1,598)
Principal Clerk (35 hrs)	1	Civil Service	N	39,398	39,398	35,357	(4,041)
Para Legal (35 hrs)	1	Civil Service	N	8,910	8,910	7,996	(914)
Principal Clerk (35 hrs)	1	Civil Service	N	39,398	39,398	35,357	(4,041)
Longevity					3,225	3,013	(212)
Educational Incentive					18,893	18,051	(842)
Sick Leave Buy Back					3,854	3,693	(161)
		Totals:			252,587	<u>239,088</u>	(13,499)
	Previous Y	ear Appropriati	on:		236,239	Diff. Prev:	2,849

DEPARTMENT: SOLICITOR FY 2012

Δn	nra	priations:
7	Pi V	priations.

Appropriations:		Dept. Rec. 2012	Mayor Rec. 2012	Difference Mayor/ Dept.
Summary of Purchase of Services - FY 2 Control Account: Outside Legal Services	2012			200.
Legal Services		35,000	35,000	
	Totals:	<u>35,000</u>	<u>35,000</u>	0
Previ	ous Year Appropriation:	35,000	Diff. Prev:	0
Control Account: Software Updates				
Mass General Laws and First Circuit Reporter Decisions on CD ROM-Monthly Updates		7,670	7,670	
	Totals:	<u>7,670</u>	<u>7,670</u>	0
Previ	ous Year Appropriation:	7,670	Diff. Prev:	0
Summary of Other Charges and Expenditures Control Account: Other Expenses	- FY 2012			
Travel Expenses, Dues and Medical Exams, Appraisals		3,400	3,400	
	Totals:	<u>3,400</u>	<u>3,400</u>	0
Previ	ous Year Appropriation	3,400	Diff. Prev:	0

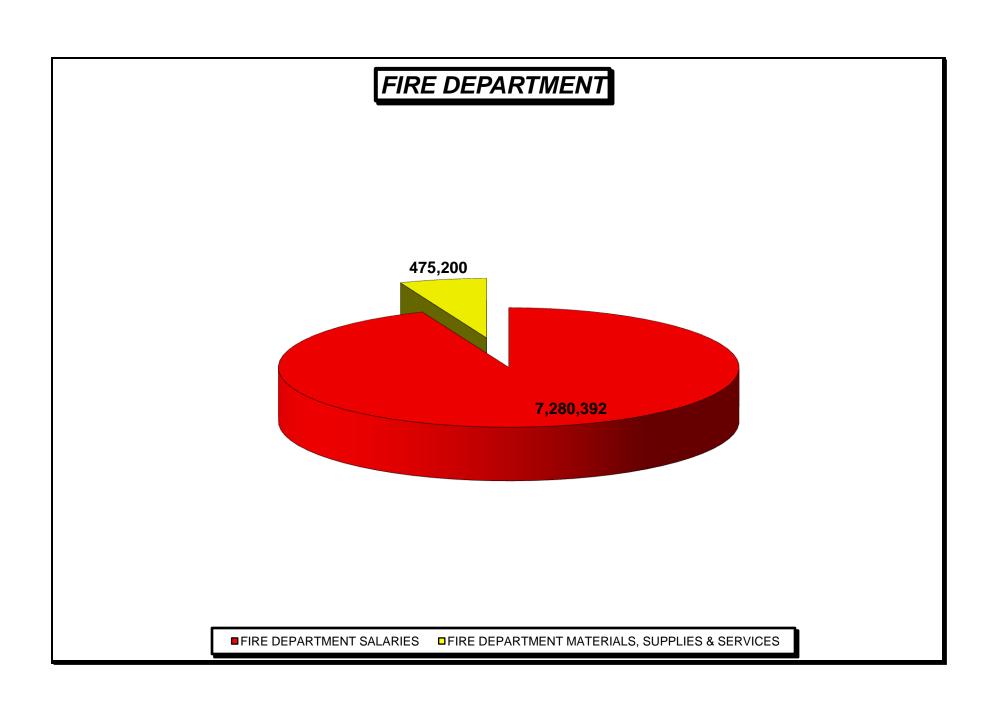
DEPARTMENT: SOLICITOR FY 2012

		Dept. Rec. 2012	Mayor Rec. 2012	Difference Mayor/ Dept.
Control Account: Executions				•
Payment of Court Judgments		0	0	
	Totals:	<u>0</u>	<u>0</u>	0
	Previous Year Appropriation	0	Diff. Prev:	0
Control Account: Releases				
Settlement of Claims Not In Suit		10,000	10,000	
	Totals:	10,000	<u>10,000</u>	0
	Previous Year Appropriation	10,000	Diff. Prev:	0
Summary of Materials and Supplies Control Account: Office Supplies	- FY 2012			
Office Supplies, Equip. Maintenance, S Law Books, Etc.	Stationery,	5,000	5,000	
	Totals:	<u>5,000</u>	<u>5,000</u>	0
	Previous Year Appropriation:	5,000	Diff. Prev:	0

DEPARTMENT:	ARTMENT: SOLICITOR		FY 2012				
Appropriations:		Dept. Rec. 2012	Mayor Rec. 2012	Difference Mayor/ Dept.			
Summary of Other Charges an Control Account: Litigation Ex							
Deposition transcripts, filing feetravel expenses.	es, process service,	5,000	5,000				
	Totals:	<u>5,000</u>	<u>5,000</u>	0			
	Previous Year Appropriation:	5,000	Diff. Prev:	0			
Control Account: Eminent Dom	nain						
Expenses related to taking of processing construction of the Paul Reverse		0	0				
	Totals:	<u>0</u>	<u>0</u>	0			
	Previous Year Appropriation:	0	Diff. Prev:	0			
SOLICITOR - DEPARTMENTA	AL TOTALS						
CURRENT Y	EAR RECOMMENDATION:	318,657	<u>305,158</u>	(13,499)			
PREVIOUS \	YEAR APPROPRIATION:	302,309	Diff. Prev:	2,849			

DEPARTMENT:	PENSION & RETIREMENT	F	Y 2012	
Appropriations:  Summary of Personal Services Control Account: Pension - Contributory	- FY 2012	Dept. Rec. 2012	Mayor Rec. 2012	Difference Mayor/ Dept.
Pension Fund Accumulated		9,843,417	9,843,417	
Less Revere Housing Share		(689,550)	(689,550)	
	Totals:	9,153,867	<u>9,153,867</u> (7)	0
	Previous Year Appropriation:	8,863,033	Diff. Prev:	290,834
Control Account: Pension - Non Contributory Pensions for Retired M	lembers	0	0	
	Totals:	<u>0</u>	<u>0</u>	0
	Previous Year Appropriation:	18,293	Diff. Prev:	(18,293)
PENSION & RETIREMENT - DEPARTM	ENTAL TOTALS			
CURRENT YEAR REC	OMMENDATION:	<u>9,153,867</u>	<u>9,153,867</u>	0
PREVIOUS YEAR APP	PROPRIATION:	8,881,326	Diff. Prev:	272,541

<sup>(7)</sup> See Appendix, Exhibit 7



Salaries and Wages: Basic

Position	Number Req.	Personnel Status	New Y or N	Salary Rate	Dept. Rec. 2012	Mayor Rec. 2012	Difference Mayor/ Dept.
Chief (26yr step)	1	Civil Service	N	101,350	101,350	101,350	
Sr Deputy Chief (26yr step)	1	Civil Service	N	81,079	81,079	81,079	
Deputy Chief (26yr step)	4	Civil Service	N	77,219	308,876	308,876	
Deputy Chief	1	Civil Service	N	73,541	73,541	73,541	
Captain (26yr step)	4	Civil Service	N	66,568	266,272	266,272	
Captain	9	Civil Service	Ν	63,399	570,591	570,591	
Lieutenant (26yr step)	7	Civil Service	N	57,385	401,695	401,695	
Lieutenant	12	Civil Service	Ν	54,654	655,848	655,848	
Firefighters (26yr step)	9	Civil Service	N	49,470	445,230	445,230	
Firefighters	43	Civil Service	N	47,113	2,025,859	2,025,859	
Firefighters Firefighters	1 0	Civil Service Civil Service	N N	44,511 41,766	44,511 0	44,511 0	
i irenginers	U	Civil Service	IN	41,700	O	O	
Chief - Civil Defense	1	Appointed	N	2,102	2,102	2,102	
Administrative Assistant	1	Provisional	N	43,722	43,722	0	(43,722)
Deputy Emergency Mgmt Dir.	1	Appointed	N	1,500	1,500	0	(1,500)
Longevity	1				263,780	263,780	
		TOTALS:			5,285,956	<u>5,240,734</u>	(45,222)

Salaries and Wages: Holiday Pay

Position	Number Req.	Personnel Status	New Y or N	Salary Rate	Dept. Rec. 2012	Mayor Rec. 2012	Difference Mayor/ Dept.
Chief	1	Contract	N	8,260	8,260	8,260	
Senior Deputy Chief	1	Contract	N	6,608	6,608	6,608	
Deputy Chief	4	Contract	N	6,293	25,173	25,173	
Deputy Chief	1	Contract	N	5,994	5,994	5,994	
Captain	4	Contract	N	5,425	21,701	21,701	
Captain	9	Contract	N	5,167	46,503	46,503	
Lieutenant	7	Contract	N	4,677	32,738	32,738	
Lieutenant	12	Contract	N	4,454	53,452	53,452	
Firefighters	9	Contract	N	4,032	36,286	36,286	
Firefighters	43	Contract	N	3,840	165,108	165,108	
Firefighters	1	Contract	N	3,404	3,404	3,404	
		TOTALS:			405,227	405,227	0

Salaries and Wages: Hazardous Duty Pay

Position	Number Req.	Personnel Status	New Y or N	Salary Rate	Dept. Rec. 2012	Mayor Rec. 2012	Difference Mayor/ Dept.
Chief	1	Contract	N	7,095	7,095	7,095	
Senior Deputy Chief	1	Contract	N	5,676	5,676	5,676	
Deputy Chief	4	Contract	N	5,405	21,621	21,621	
Deputy Chief	1	Contract	N	5,148	5,148	5,148	
Captain	4	Contract	N	4,660	18,639	18,639	
Captain	9	Contract	N	4,438	39,941	39,941	
Lieutenant	7	Contract	N	4,017	28,119	28,119	
Lieutenant	12	Contract	N	3,826	45,909	45,909	
Firefighters	9	Contract	N	3,463	31,166	31,166	
Firefighters	43	Contract	N	3,298	141,810	141,810	
Firefighters	1	Contract	N	2,924	2,924	2,924	
		TOTALS:			348,047	<u>348,047</u>	0

Salaries and Wages: Personal Day

Position	Number Req.	Personnel Status	New Y or N	Salary Rate	Dept. Rec. 2012	Mayor Rec. 2012	Difference Mayor/ Dept.
Chief	1	Contract	N	456	456	456	
Senior Deputy Chief	1	Contract	N	360	360	360	
Deputy Chief	5	Contract	N	344	1,722	1,722	
Captain	13	Contract	N	289	3,755	3,755	
Lieutenant	19	Contract	N	250	4,746	4,746	
Firefighters	53	Contract	N	231	12,259	12,259	
		TOTALS:			23,299	<u>23,299</u>	0

Salaries and Wages: B2 Schedule

Position	Number Req.	Personnel Status	New Y or N	Salary Rate	Dept. Rec. 2012	Mayor Rec. 2012	Difference Mayor/ Dept.
Chief Fire Inspector	1	Contract	N	2,000	2,000	2,000	
Fire Prevention Director	1	Contract	Ν	1,500	1,500	1,500	
Fire Prevention Inspector	4	Contract	N	1,500	6,000	6,000	
Fire Alarm Supervisor	1	Contract	N	1,500	1,500	1,500	
Fire Carpenter	1	Contract	N	1,500	1,500	1,500	
Fire Electrician	1	Contract	Ν	1,500	1,500	1,500	
Fire Drill Master	1	Contract	N	1,500	1,500	1,500	
Fire Mechanic	1	Contract	N	5,000	5,000	5,000	
Fire Clerk	2	Contract	N	1,500	3,000	3,000	
Station Commander	5	Contract	N	1,500	7,500	7,500	
Private Details	2	Contract	N	1,000	2,000	2,000	
Wire Inspectors	2	Contract	N	7,500	15,000	15,000	
Fire Investigator	2	Contract	N	1,500	3,000	3,000	
Fire Plumber	1	Contract	N	1,500	1,500	1,500	
Fire MIS	1	Contract	N	2,500	2,500	2,500	
Fire Groundskeeper	1	Contract	Ν	1,500	1,500	1,500	
Senior Fire Alarm	1	Contract	Ν	1,000	1,000	1,000	
CISM	1	Contract	Ν	2,500	2,500	2,500	
Day Staff Stipend (5% Base)	6	Contract	N	25,629	25,629	25,629	
		TOTALS:			85,629	<u>85,629</u>	0

### Salaries and Wages: *EMT, Academic Achievement, Defibrillator*

Position	Number Req.	Personnel Status	New Y or N	Salary Rate	Dept. Rec. 2012	Mayor Rec. 2012	Difference Mayor/ Dept.
EMT Certified	92	Contract	N	2,827	260,064	260,064	
			Total:		<u>260,064</u>	<u>260,064</u>	0
Academic Achievement Certifications		Contract Contract	N N		124,351 99,500	124,351 99,500	
			Total:		223,851	<u>223,851</u>	0
Defibrillator Certified	92	Contract	N	1,413	130,032	130,032	
			Total:		130,032	130,032	0
		TOTALS:			613,947	<u>613,947</u>	0

Salaries and Wages: Sick Lo

### Sick Leave Buy Back, Retirement Sick Leave Buy Back, Call Takers, Overtime

Position	Number Req.	Personnel Status	New Y or N	Salary Rate	Dept. Rec. 2012	Mayor Rec. 2012	Difference Mayor/ Dept.
Sick Leave Buy Back	80	Contract	N	Contract	106,431	106,431	
			Total:		106,431	106,431	0
Retirement Sick Leave Buy Back	4	Contract	N	12,500	50,000	50,000	
			Total:		50,000	<u>50,000</u>	0
Call Takers Call Takers Holiday/Overtime	7	Provisional	N	Hourly	150,909 6,170	150,909 6,170	
			Total:		<u>157,079</u>	<u>157,079</u>	0
Overtime		Contract	N	Hourly	300,000	250,000	
			Total:		300,000	<u>250,000</u>	(50,000)
		TOTALS:			613,510	<u>563,510</u>	(50,000)

Salaries and Wages: Summary

Position	Number Req.	Personnel Status	New Y or N	Salary Rate	Dept. Rec. 2012	Mayor Rec. 2012	Difference Mayor/ Dept.
BASIC SALARY					5,285,956	5,240,734	(45,222)
HOLIDAY PAY					405,227	405,227	
HAZARDOUS DUTY					348,047	348,047	
PERSONAL DAY					23,299	23,299	
B2 SCHEDULE					85,629	85,629	
EMT					260,064	260,064	
ACADEMIC ACHIEVEMENT					223,851	223,851	
DEFIBRILLATOR					130,032	130,032	
SICK LEAVE BUY BACK					106,431	106,431	
RETIREMENT SICK LEAVE BUY BACK					50,000	50,000	
CALL TAKERS					157,079	157,079	0
OVERTIME					300,000	250,000	(50,000)
		TOTALS:			7,375,614	7,280,392	(95,222)
	Previous Y	ear Appropriat	ion:		7,424,045	Diff. Prev:	(143,653)

		Dept. Rec. 2012	Mayor Rec. 2012	Difference Mayor/ Dept.
Summary of Purchase of Services Control Account: Emergency Med		2012	2012	Бері.
Emergency Training, Book and Te	est.	4,000	4,000	
	Totals:	<u>4,000</u>	<u>4,000</u>	0
	Previous Year Appropriation:	4,000	Diff. Prev:	0
Control Account: Contracted Amb	oulance Service			
Primary Ambulance Service Conti	Primary Ambulance Service Contract for City of Revere		0	
	Totals:	<u>0</u>	<u>0</u>	0
	Previous Year Appropriation:	0	Diff. Prev:	0
Control Account: Fire Alarm				
Telephones, Maintenance & Repair, Supplies.		25,000	25,000	
	Totals:	<u>25,000</u>	<u>25,000</u>	0
	Previous Year Appropriation:	25,000	Diff. Prev:	0

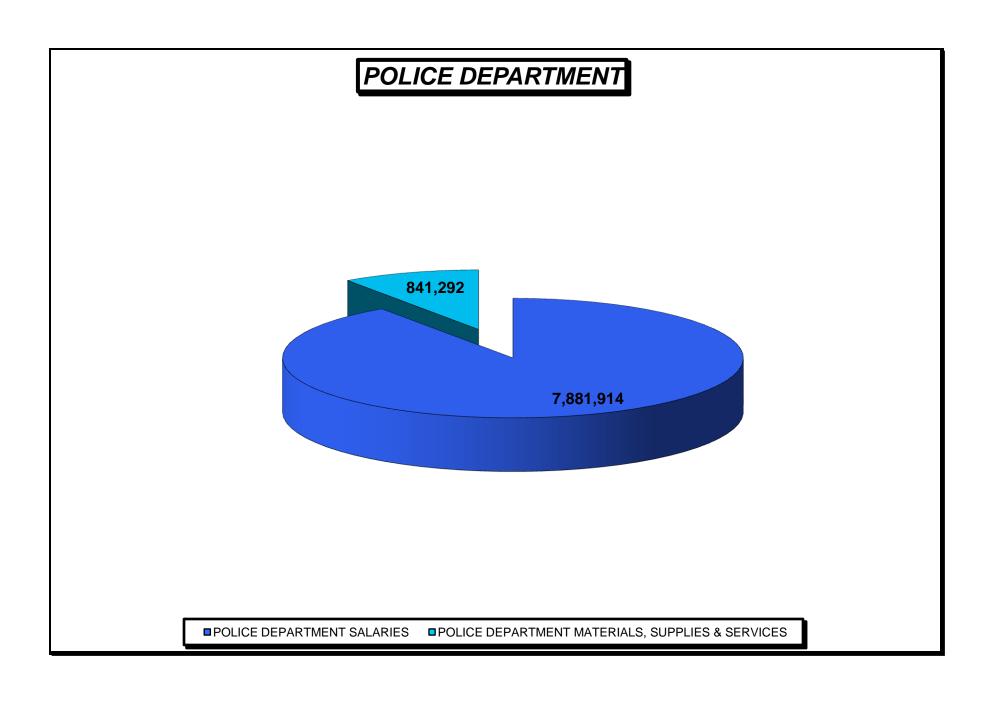
		Dept. Rec. 2012	Mayor Rec. 2012	Difference Mayor/ Dept.
Control Account: Utilities				•
#2 Fuel Oil (Heat), Domestic Gas, Elec Telephone	ctricity,	85,000	85,000	
	Totals:	<u>85,000</u>	<u>85,000</u>	0
	Previous Year Appropriation:	80,000	Diff. Prev:	5,000
Control Account: Fire Radio & Vocal				
Maintenance Contract Repair and Upkeep of 911 System		12,114 <u>32,886</u>	12,114 <u>32,886</u>	
	Totals:	<u>45,000</u>	<u>45,000</u>	0
	Previous Year Appropriation:	45,000	Diff. Prev:	0
Control Account: Medical				
Medical Exp. of Personnel Injured in the Line of Duty Medical Payments Nursing Homes		45,000 <u>0</u>	45,000 <u>0</u>	
	Totals:	<u>45,000</u>	<u>45,000</u>	0
	Previous Year Appropriation:	<u>52,000</u>	Diff. Prev:	(7,000)

**FIRE** FY 2012 **DEPARTMENT: Appropriations: Difference** Dept. Mayor Rec. Rec. Mayor/ 2012 2012 Dept. Summary of Materials and Supplies - FY 2012 Control Account: Emergency Management Office Supplies 400 400 Totals: 0 400 <u>400</u> Previous Year Appropriation: 400 0 Diff. Prev: Control Account: EMS Supplies Emergency Medical Services Supplies, Rubber Gloves, Oxygen, Etc. 5,000 5,000 Totals: 5,000 5,000 0 Previous Year Appropriation: 5,000 0 Diff. Prev: Control Account: Maintenance and Supplies Materials, Supplies, Services for Maintenance of and Repairs 60,000 60,000 to Fire Stations Totals: 60,000 60,000 0 Previous Year Appropriation: 61,200 (1,200)Diff. Prev:

**FIRE** FY 2012 **DEPARTMENT: Appropriations:** Difference Dept. Mayor Rec. Rec. Mayor/ 2012 2012 Dept. Control Account: Motor Vehicles Gasoline, Diesel Fuel, Motor Oil, Equipment for Repairs, Fire Hose, Tires, Nozzles, Masks, Etc. 80,000 80,000 Totals: 80,000 80,000 0 Previous Year Appropriation: 83,800 (3,800)Diff. Prev: Summary of Other Charges and Expenditures - FY 2012 Control Account: Firefighters Memorial Services and Supplies. 1,000 1,000 Totals: 1,000 1,000 0 Previous Year Appropriation: 1,000 Diff. Prev: 0 Control Account: Other Expenses Laundry, Metro District Dues, Misc. Charges not Covered by Other Accounts. 3,000 3,000 Totals: 3,000 3,000 0 Previous Year Appropriation: 0 3,000 Diff. Prev:

DEPARTMENT:	FIRE	F	Y 2012	
Appropriations:		Dept. Rec. 2012	Mayor Rec. 2012	Difference Mayor/ Dept.
Summary of Personal Services	- FY 2012			
Clothing Allowance as per Contra Clothing Allowance Call Takers F		101,200 <u>600</u>	101,200 <u>600</u>	
	Totals:	<u>101,800</u>	<u>101,800</u>	0
	Previous Year Appropriation:	156,250	Diff. Prev:	(54,450)
Control Account: Personal Equip	ment			
Replacement of Firefighters Pers Coats, Boots, Helmets and Glove		10,000	10,000	
	Totals:	<u>10,000</u>	10,000	0
	Previous Year Appropriation:	10,000	Diff. Prev:	0

DEPARTMENT:	PARTMENT: FIRE		FY 2012		
Appropriations:		Dept. Rec. 2012	Mayor Rec. 2012	Difference Mayor/ Dept.	
Summary of Capital Outlay Control Account: New Equipment	- FY 2012				
Purchase of Personal Protective Equipment		10,000	10,000		
	Totals:	10,000	10,000	0	
	Previous Year Appropriation:	10,000	Diff. Prev:	0	
FIRE - DEPARTMENTAL TOTALS					
CURRENT YEAR RECOMMENDATION:		<u>7,850,814</u>	<u>7,755,592</u>	(95,222)	
PREVIOUS YEAR APPROPRIATION:		7,960,695	Diff. Prev:	(205,103)	



Salaries and Wages: Uniformed Base

Position		Number Req.	Personnel Status	New Y or N	Salary Rate	Dept. Rec. 2012	Mayor Rec. 2012	Difference Mayor/ Dept.
Chief	(26yr step)	1	Civil Service	N	118,073	118,073	118,073	
Executive Office	er (26yr step)	1	Civil Service	N	82,387	82,387	82,387	
Senior Captain	(26yr step)	1	Civil Service	N	82,387	82,387	82,387	
Captain	(26yr step)	1	Civil Service	N	78,464	78,464	78,464	
Captain		1	Civil Service	Ν	74,726	74,726	74,726	
Lieutenant	(26yr step)	3	Civil Service	N	67,063	201,190	201,190	
Lieutenant		9	Civil Service	N	63,870	574,834	574,834	
Sergeant	(26yr step)	3	Civil Service		57,318	171,954	171,954	
Sergeant		14	Civil Service	N	54,589	764,244	764,244	
Patrol Officers	(26yr step)	5	Civil Service	N	48,990	244,951	244,951	
Patrol Officers	(Step 3)	45	Civil Service	Ν	46,658	2,099,588	2,099,588	
Patrol Officers	(Step 2)			Ν	44,079	0	0	
Patrol Officers	(Step 1)			N	41,361	0	0	
Longevity					233,997	233,997	233,997	
			TOTALS:			4,726,797	<u>4,726,797</u>	0

Salaries and Wages: Civilian Base

Position	Number Req.	Personnel Status	New Y or N	Salary Rate	Dept. Rec. 2012	Mayor Rec. 2012	Difference Mayor/ Dept.
c Administrative Assistant	1	Civil Service	N	44,032	44,032	42,990	(1,042)
c Police Record Keeper	1	Prov. Appt.	N	36,671	0	0	
c Payroll Clerk	1	Appointed	N	34,331	0	0	
c Police Matrons	1	Prov. Appt.	N	26,010	0	0	
B Animal Control Director	1	Prov. Appt.	N	39,647	39,647	38,709	(938)
B Mechanic	1	Prov. Appt.	N	43,807	43,807	42,770	(1,037)
B FT Call Takers	4	Prov. Appt.	N	28,590	114,360	114,360	
B PT Call Takers	1	Prov. Appt.	N	Hourly	43,952	43,952	
c Victim Advocate	1	Prov. Appt.	N	45,424	45,424	44,349	(1,075)
B Grants Writer (PT)	1	Prov. Appt.	Υ	50,007	25,645	25,645	
c NIBRS Technician/Records (26 yr step)	1	Prov. Appt.	N	42,079	42,079	41,083	(996)
c NIBRS Technician/Records	1	Prov. Appt.	N	40,075	40,075	39,126	(949)
Longevity					8,493	8,292	(201)
Educational Incentive					8,113	8,077	(36)
		TOTALS:			455,627	449,352	(6,275)

Salaries and Wages: Night Differential

Position	Number Req.	Personnel Status	New Y or N	Salary Rate	Dept. Rec. 2012	Mayor Rec. 2012	Difference Mayor/ Dept.
Chief	1	Civil Service	N	7,084	7,084	7,084	
Executive Officer (26yr ste	ep) 1	Civil Service	N	4,943	4,943	4,943	
Senior Captain (26yr ste	ep) 1	Civil Service	N	4,943	4,943	4,943	
Captain (26yr ste	pp) 1	Civil Service	N	4,708	4,708	4,708	
Captain	1	Civil Service	N	4,484	4,484	4,484	
Lieutenants (26yr ste	ep) 3	Civil Service	N	4,694	14,083	14,083	
Lieutenants	9	Civil Service	N	4,471	40,238	40,238	
Sergeants (26yr ste	ep) 3	Civil Service	N	4,012	12,037	12,037	
Sergeants	14	Civil Service	N	3,821	53,497	53,497	
Patrol Officers (26yr ste	ep) 5	Civil Service	N	3,429	17,147	17,147	
Patrol Officers (Step 3)	45	Civil Service	N	3,266	146,971	146,971	
Patrol Officers (Step 2)	0	Civil Service	Ν	3,086	0	0	
Patrol Officers (Step 1)	0	Civil Service	N	2,895	0	0	
		TOTALS:			310,136	<u>310,136</u>	0

Salaries and Wages: B2 Schedule

Position	Number Req.	Personnel Status	New Y or N	Salary Rate	Dept. Rec. 2012	Mayor Rec. 2012	Difference Mayor/ Dept.
Platoon Commanders	3	Contract	N	2,500	7,500	7,500	
Traffic Commanding Officer	1	Contract	N	2,500	2,500	2,500	
Hazardous Duty(motorcycles)	2	Contract	N	1,000	2,000	2,000	
Hazardous Duty(patrol officers)	52	Contract	N	1,960	101,900	101,900	
Detail Officer	1	Contract	N	4,000	4,000	4,000	
CID Commander	1	Contract	N	2,500	2,500	2,500	
Community Policing Comdr.	0	Contract	N	2,500	0	0	
School Resource Officer	2	Contract	N	1,000	2,000	2,000	
Prosecutor	1	Contract	N	1,000	1,000	1,000	
M.I.S. Director	1	Contract	N	4,000	4,000	4,000	
Domestic Violence	1	Contract	N	1,000	1,000	1,000	
Detectives	12	Contract	N	1,000	12,000	12,000	
DARE Officer	0	Contract	N	1,000	0	0	
Range Officer	2	Contract	N	2,000	4,000	4,000	
Supervisory Differential	34	Contract	N	1,367	46,472	46,472	
Training & Devel. Officer	1	Contract	N	1,000	1,000	1,000	
Building/Maintenance	1	Contract	N	1,500	1,500	1,500	
Radios Communications	1	Contract	N	1,000	1,000	1,000	
		TOTALS:			194,372	<u>194,372</u>	0

Salaries and Wages: Court Time & Over Time, Academic Achievement, Election Detail,
Holiday Pay, Sick Leave Buy Back, First Responder

Position	Number Req.	Personnel Status	New Y or N	Salary Rate	Dept. Rec. 2012	Mayor Rec. 2012	Difference Mayor/ Dept.
Court Time		Contract	N		205,353	205,353	
Over Time Quinn OT		Contract	N N		215,619 <u>114,085</u>	215,619 114,085	
Academic Achievement			То	tals:	<u>535,056</u>	<u>535,056</u>	
Quinn Bill - Total Adjustment to Base		Contract	N	741,550	741,550	741,550	
			То	tals:	<u>741,550</u>	<u>741,550</u>	
Election Details		Contract	N		30,000	30,000	
			То	tals:	30,000	30,000	
Holiday Pay		Contract	N		761,151	761,151	
			То	tals:	<u>761,151</u>	<u>761,151</u>	
Sick Leave Buy Back		Contract	N		95,000	95,000	
First Doggander			То	tals:	<u>95,000</u>	<u>95,000</u>	
First Responder  Mandated - First Responder, In Service	Training		N		32,500	32,500	
			То	tals:	32,500	<u>32,500</u>	
		TOTALS:			2,195,257	2,195,2 <u>57</u>	0

Salaries and Wages: Matching Funds

Position	Number Req.	Personnel Status	New Y or N	Salary Rate	Dept. Rec. 2012	Mayor Rec. 2012	Difference Mayor/ Dept.
Juvenile Accountability		Civil Service	N	Contract	0	0	
Multi Jurisdictional Counter Crime Task Force		Civil Service	N	Contract	6,000	6,000	

TOTALS:	6,000	<u>6,000</u>	0
Previous Year Appropriation:	6,000	Diff. Prev:	0

## **Salaries and Wages:**

Position	Number Personne Req. Status		Salary Rate	Dept. Rec. 2012	Mayor Rec. 2012	Difference Mayor/ Dept.
UNIFORMED BASE				4,726,797	4,726,797	
CIVILIAN SALARY				455,627	449,352	
NIGHT DIFFERENTIAL				310,136	310,136	
B2 SCHEDULE				194,372	194,372	
COURT TIME & OVERTIME				535,056	535,056	
ACADEMIC ACHIEVEMENT				741,550	741,550	
ELECTION DETAILS				30,000	30,000	
HOLIDAY PAY				761,151	761,151	
SICK LEAVE BUY BACK				95,000	95,000	
FIRST RESPONDER				32,500	32,500	
MATCHING FUNDS				6,000	6,000	
	TOTALS	<b>3:</b>		7,888,188	<u>7,881,914</u>	(6,275)
	Previous Year Approp	riation:		7,604,326	Diff. Prev:	277,588

	Dept. Rec. 2012	Mayor Rec. 2012	Difference Mayor/ Dept.
Summary of Purchase of Services - FY 2012 Control Account: Medical			
Medical Expenses for Treatment of Officers Injured on Duty. Injured on Duty/Retirement Control Contractor	105,000 <u>14,400</u>	105,000 <u>14,400</u>	
Totals:	119,400	119,400	0
Previous Year Appropriation:	119,400	Diff. Prev:	0
Control Account: Maintenance of Equipment			
Repairs and Service Agreement for Typewriters, Copiers, Fax Machines. Computer Hardware and Software Support.	72,000	72,000	
Totals:	<u>72,000</u>	72,000	0
Previous Year Appropriation:	72,000	Diff. Prev:	0

7.ppropriationer		Dept. Rec. 2012	Mayor Rec. 2012	Difference Mayor/ Dept.
Control Account: Utilities				
Heating Oil, Electricity and Gas for the Police Substations.	or Police Headquarters and	130,000	130,000	
	Totals:	<u>130,000</u>	130,000	0
	Previous Year Appropriation:	130,000	Diff. Prev:	0
Control Account: Radio System				
GBPC Maintenance Contract, Re GBPC Membership Dues, Radios		21,892	21,892	
	Totals:	<u>21,892</u>	21,892	0
	Previous Year Appropriation:	21,892	Diff. Prev:	0
Control Account: Animal Control				
Detention, Medical Service and/o Stray Animals. Mandated Treatm		15,000	15,000	
	Totals:	<u>15,000</u>	<u>15,000</u>	0
	Previous Year Appropriation:	15,000	Diff. Prev:	0

Appropriations:		Dept. Rec. 2012	Mayor Rec. 2012	Difference Mayor/ Dept.
Control Account: Communications				
Telephone System, Computer Lines, GBPC Fax and Pager Rentals.	C Radio Lines,	40,000	35,000	
	Totals:	40,000	<u>35,000</u>	(5,000)
F	Previous Year Appropriation:	35,000	Diff. Prev:	0
Control Account: Computer Services				
Computer Hardware and Software Support	, Supplies.	15,000	15,000	
	Totals:	<u>15,000</u>	<u>15,000</u>	0
F	Previous Year Appropriation:	15,000	Diff. Prev:	0
Control Account: Training Expenses				
Command Training, Supplies & Travel Exp Training Programs, Range Fees, NE Regio		15,000	15,000	
	Totals:	<u>15,000</u>	<u>15,000</u>	0
F	Previous Year Appropriation:	15,000	Diff. Prev:	0

		Dept. Rec. 2012	Mayor Rec. 2012	Difference Mayor/ Dept.
Summary of Materials and Supplies Control Account: Auxiliary Police	- FY 2012			
Uniforms and Other Supplies Required	by the Auxiliary Police.	4,500	4,500	
	Totals:	4,500	<u>4,500</u>	0
	Previous Year Appropriation:	4,500	Diff. Prev:	0
Control Account: Weapons and Suppo	rt Items			
Weapons, Ammunition and Support Ite Replacement of Outdated Weapons	ms,	13,500	13,500	
	Totals:	13,500	<u>13,500</u>	0
	Previous Year Appropriation:	13,500	Diff. Prev:	0
Control Account: Gasoline and Oil				
Gasoline and Oil for all Police Vehicles		120,000	120,000	
	Totals:	120,000	120,000	0
	Previous Year Appropriation:	120,000	Diff. Prev:	0

**POLICE** FY 2012 **DEPARTMENT: Appropriations: Difference** Dept. Mayor Rec. Rec. Mayor/ 2012 2012 Dept. Control Account: Traffic Control Intoxilyzer Supplies, Traffic Spots and Signs, Printed Materials, Taxi Medallions and Badges 7,650 7,650 Totals: <u>7,650</u> 7,650 0 Previous Year Appropriation: 7,650 0 Diff. Prev: Control Account: Automotive Maintenance Maintenance and Repair of All Police Vehicles. 35,000 35,000 Totals: 0 35,000 35,000

35,000

Diff. Prev:

Previous Year Appropriation:

0

		Dept. Rec. 2012	Mayor Rec. 2012	Difference Mayor/ Dept.
Control Account: Office Supplies				
Copier Supplies (Including Paper, Stationery and Printing, Misc. Office		16,000	16,000	
	Totals:	<u>16,000</u>	<u>16,000</u>	0
	Previous Year Appropriation:	16,000	Diff. Prev:	0
Control Account: Identification				
Fingerprinting and Photography Su Related Equipment	upplies and Other	5,400	5,400	
	Totals:	<u>5,400</u>	<u>5,400</u>	0
	Previous Year Appropriation:	5,400	Diff. Prev:	0

	Dept. Rec. 2012	Mayor Rec. 2012	Difference Mayor/ Dept.
Summary of Other Charges and Expenditures - FY 2012 Control Account: Drug Unit			·
Investigative Work by Drug Unit.	5,000	5,000	
Totals:	<u>5,000</u>	<u>5,000</u>	0
Previous Year Appropriation:	5,000	Diff. Prev:	0
Control Account: Other Services			
Prisoners' Meals, Gun Permits, F.I.D. Cards, Dues Misc. Law Enforcement Supplies, Alarm Service, Chief's Expenses.			
New Mandatory Random Drug Testing	21,000	21,000	
Totals:	<u>21,000</u>	<u>21,000</u>	0
Previous Year Appropriation:	67,000	Diff. Prev:	(46,000)
Control Account: Building Maintenance			
Maintenance contracts for Police Station Elevator, HVAC, Boiler, Generator, Cleaning, Landscaping, other R&M			
, , , , , , , , , , , , , , , , , , , ,	68,500	68,500	
Totals:	<u>68,500</u>	<u>68,500</u> <b>(8)</b>	0
Previous Year Appropriation:	0	Diff. Prev:	68,500

FY 2012 **POLICE DEPARTMENT: Appropriations: Difference** Dept. Mayor Rec. Rec. Mayor/ 2012 2012 Dept. **Summary of Personal Services** - FY 2012 Control Account: Uniform Allowance Police Officers 94,600 94,600 (86 @ 1100) **Animal Control Director** 350 350 (1 @ 350) Mechanic 300 300 (1 @ 300) Call Takers(FT) <u>1,20</u>0 (4 @ 300) 1,200 Totals: 0 96,450 96,450 Previous Year Appropriation: 99,750 (3,300)Diff. Prev: Control Account: Grant Writer **Grant Writing Services** 25,000 25,000 Totals: 25,000 25,000 0 Previous Year Appropriation: 25,000 Diff. Prev: 0 POLICE - DEPARTMENTAL TOTALS **CURRENT YEAR RECOMMENDATION:** 8,734,480 8,723,206 (11,274)

8,426,418

Diff. Prev:

PREVIOUS YEAR APPROPRIATION:

296,788

**DEPARTMENT:** 

## INSPECTIONAL SERVICES - BUILDING DIVISION

#### **Salaries and Wages:**

Position	Number Req.	Personnel Status	New Y or N	Salary Rate	Dept. Rec. 2012	Mayor Rec. 2012	Difference Mayor/ Dept.
Building Inspector	1	Appointed	N	74,433	74,433	72,671	(1,762)
Chief Building Inspector	1	Prov Civil Srv	N	52,153	52,153	50,919	(1,234)
Local Inspector (20 hrs)	1	Prov Civil Srv	N	48,374	24,807	0	(24,807)
Local Inspector (21.5 hrs)	1	Appointed	N	48,374	26,668	26,668	
Acting Inspector - Plumbing	1	Prov Civil Srv	N	56,728	56,728	55,385	(1,343)
Gas/Plumbing/Backflow Inspector	1	Civil Service	N	65,082	65,082	0	(65,082)
Principal Clerk	1	Prov Civil Srv	N	39,398	39,398	38,465	(933)
Longevity					1,250	1,220	(30)
Educational Incentive					5,583	5,450	(133)
Sick Leave Buy Back					5,898	4,083	(1,815)
		TOTALS:			352,000	<u>254,861</u>	(97,139)
	Previous `	Year Appropriati	on:		244,826	Diff. Prev:	10,035

**DEPARTMENT:** 

## INSPECTIONAL SERVICES - BUILDING DIVISION

FY 2012

		Dept. Rec. 2012	Mayor Rec. 2012	Difference Mayor/ Dept.
Summary of Purchase of Services Control Account: Employee Training	- FY 2012			200
Mandatory Education for Inspectors		4,300	4,300	
	Totals:	<u>4,300</u>	<u>4,300</u>	0
	Previous Year Appropriation:	4,300	Diff. Prev:	0
Control Account: Telephone				
Line use, Cell Phone use, Pagers, Etc. Phone Service for 3 FT Employees 1 @ PT Employee 2 @ \$15/mo	2,106	2,106		
1 1 Employee 2 & \$15/mo	s, Etc. es 1 @ \$85.50/mo & 2 @ \$30/mo and  Totals:  Previous Year Appropriation:	<u>2,106</u>	<u>2,106</u>	0
	Previous Year Appropriation:	2,106	Diff. Prev:	0
Summary of Materials and Supplies Control Account: Office Supplies	- FY 2012			
Office Supplies, Administrative Material Supplies, Etc.	s, Maintenance	4,000	4,000	
	Totals:	4,000	<u>4,000</u>	0
	Previous Year Appropriation:	4,000	Diff. Prev:	0

DEPARTMENT:	INSPECTIONAL SERVICES - BUIL	DING DIVISION		FY 2012
Appropriations:		Dept. Rec. 2012	Mayor Rec. 2012	Difference Mayor/ Dept.
Summary of Personal Service Control Account: Travel Alle				
FT Field Inspectors 3 @ \$30 PT Field Inspectors 2 @ \$15		10,800 3,600	10,800 3,600	
	Totals:	<u>14,400</u>	<u>14,400</u>	0
	Previous Year Appropriation:	14,400	Diff. Prev:	0
RUII DING - DEDARTMENT	TAL TOTALS			
BUILDING - DEPARTMENT	TAL TOTALS			

PREVIOUS YEAR APPROPRIATION: 269,632 Diff. Prev: 10,035

376,806

279,667

**CURRENT YEAR RECOMMENDATION:** 

(97,139)

DEPARTMENT: INSPECTIONAL SERVICES - HEALTH DIVISION FY 2012

## Salaries and Wages:

Position	Number Req.	Personnel Status	New Y or N	Salary Rate	Dept. Rec. 2012	Mayor Rec. 2012	Difference Mayor/ Dept.
Director of Inspectional Services	1	Appointed	N	79,220	79,220	77,345	(1,875)
Chief Health Inspector	1	Provisional	N	52,153	52,153	50,919	(1,234)
Code Enforcement/Sanitary Inspector	1	Provisional	N	48,374	48,374	47,229	(1,145)
Food Inspector	1	Provisional	N	48,374	48,374	47,229	(1,145)
Principal Clerk	1	Provisional	N	39,398	39,398	38,465	(932)
Nurse Part Time (30 hrs)	1	Appointed	N	60,797	46,767	46,767	0
Chairman of Board	1	Appointed	N	1,600	1,600	1,600	
Member	2	Appointed	N	800	1,600	1,600	
Clerk of Board	1	Appointed	N	1,000	1,000	1,000	
Longevity					5,700	5,565	(135)
Educational Incentive					4,886	4,854	(33)
Sick Leave Buy Back					6,248	6,123	(125)
		TOTALS:			335,321	328,697	(6,624)
	Previous `	Year Appropriat	ion:		325,626	Diff. Prev:	3,071

**DEPARTMENT:** 

## INSPECTIONAL SERVICES - HEALTH DIVISION

FY 2012

	Dept. Rec. 2012	Mayor Rec. 2012	Difference Mayor/ Dept.
Summary of Purchase of Services - FY 2012 Control Account: Elderly Flu Shot Program			
Vaccine and Administration of Flu Shot Program	0	0	
Totals:	<u>0</u>	<u>0</u>	
Previous Year Appropriation:	0	Diff. Prev:	0
Control Account: Telephone			
Line use, Cell Phone use, Pagers, Etc.  Phone Service for FT Employees 1 @ \$70/mo(6 mo only) & 3 @ \$30/mo and  PT Employees 1 @ \$15/mo	1,680	1,680	
Totals:	<u>1,680</u>	<u>1,680</u>	0
Previous Year Appropriation:	1,500	Diff. Prev:	180
Control Account: Inspector of Slaughtering			
Picking Up and Disposing of Dead Animals on City Streets.	1,860	1,860	
Totals:	<u>1,860</u>	<u>1,860</u>	0
Previous Year Appropriation:	1,860	Diff. Prev:	0

DEPARTMENT: INSPECTIONAL SERVICES - HEALTH DIVISION FY 2012

		Dept. Rec. 2012	Mayor Rec. 2012	Difference Mayor/ Dept.
Control Account: Rodent Control				
Exterior Extermination Services.		0	0	
	Totals:	<u>0</u>	<u>0</u>	0
Previou	s Year Appropriation:	0	Diff. Prev:	0
Control Account: Maintenance of Abandoned Bui	ldings			
Materials and Supplies to Maintain Abandoned Buildings, Debris Removal, Securing, Etc.		4,000	4,000	
	Totals:	4,000	<u>4,000</u>	0
Previou	s Year Appropriation:	4,000	Diff. Prev:	0
Summary of Other Charges and Expenditures Control Account: Advertising Expenses	- FY 2012			
Public Health Notices, Flu Clinics.		0	0	
	Totals:	<u>0</u>	<u>0</u>	0
Previou	s Year Appropriation:	0	Diff. Prev:	0

DEPARTMENT: INSP	ECTIONAL SERVICES - H	EALTH DIVISIO	N	FY 2012
Appropriations:  Summary of Materials and Supplies Control Account: Office Supplies	- FY 2012	Dept. Rec. 2012	Mayor Rec. 2012	Difference Mayor/ Dept.
Control Account: Office Supplies Stationery, Forms, Etc.		3,000	3,000	
	Totals:	<u>3,000</u>	3,000	0
	Previous Year Appropriation:	3,000	Diff. Prev:	0
Summary of Personal Services Control Account: Travel Allowance	- FY 2012			
FT Field Inspectors 4 @ \$300.00 per M PT Nurse 1 @ \$150.00/mo	onth	14,400 1,800	14,400 1,800	
	Totals:	<u>16,200</u>	<u>16,200</u>	0
	Previous Year Appropriation:	14,400	Diff. Prev:	1,800
HEALTH - DEPARTMENTAL TOTALS				
CURRENT YEAR RE	COMMENDATION:	<u>362,061</u>	<u>355,437</u>	(6,624)

350,386

Diff. Prev:

PREVIOUS YEAR APPROPRIATION:

5,051

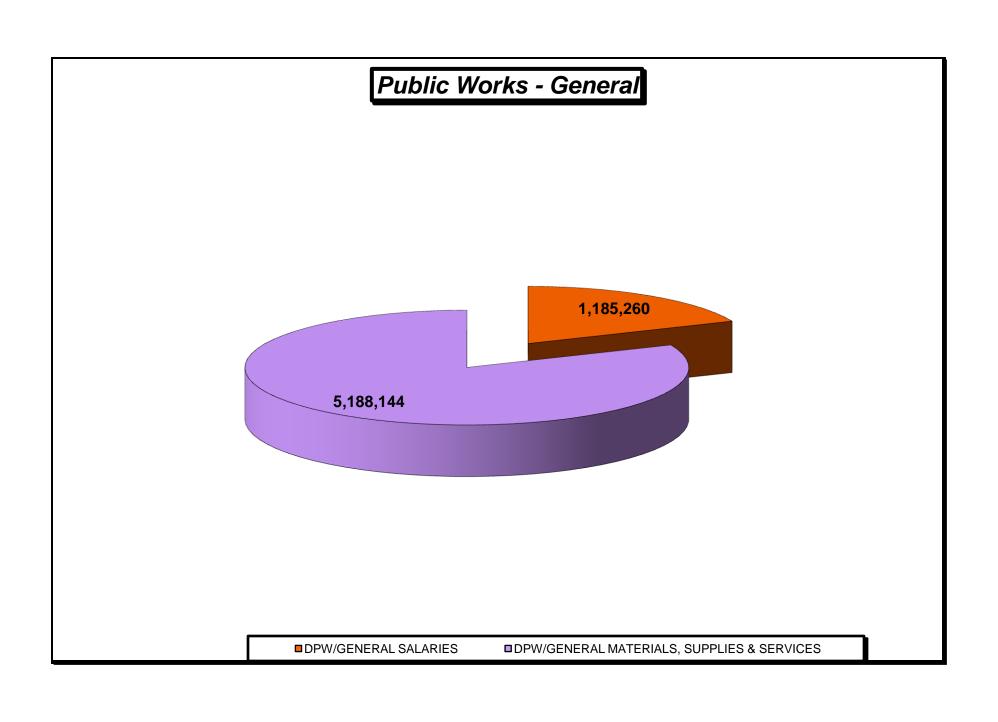
DEPARTMENT: INSPECTIONAL SERVICES: WEIGHTS & MEASURES FY 2012

#### **Salaries and Wages:**

Position	Number Req.	Personnel Status	New Y or N	Salary Rate	Dept. Rec. 2012	Mayor Rec. 2012	Difference Mayor/ Dept.
Sealer (20 hrs) (26 yr step)	1	Civil Service	N	61,590	31,585	31,585	
Sealer's Helper	1	Prov. Civil S	N	36,671	36,671	35,803	(868)
Longevity					5,607	5,269	(338)
Sick Leave Buy Back					1,420	1,397	(23)
		Totals:			<u>75,283</u>	<u>74,054</u>	(1,229)
	Previous `	Year Appropriat	ion:		70,620	Diff. Prev:	3,434

DEPARTMENT: INSPECTIONAL SERVICES: WEIGHTS & MEASURES FY 2012

		Dept. Rec. 2012	Mayor Rec. 2012	Difference Mayor/ Dept.
Summary of Other Charges & Expenditu Control Account: Other Expenses	ıres - FY 2012			
Membership, Training Seminars, Supplie	es, Etc.	822	822	
	Totals:	<u>822</u>	<u>822</u>	0
	Previous Year Appropriation:	822	Diff. Prev:	0
Summary of Travel Allowance Control Account: Travel Allowance	- FY 2012			
FT Employee 1 @ \$300/mo PT Employee 1 @ \$150/mo		3,600 1,800	3,600 1,800	
	Totals:	<u>5,400</u>	<u>5,400</u>	0
	Previous Year Appropriation:	5,400	Diff. Prev:	0
WEIGHTS and MEASURES - DEPARTI	MENTAL TOTALS			
CURRENT YEAR REC	COMMENDATIONS:	<u>81,505</u>	<u>80,276</u>	(1,229)
PREVIOUS YEAR API	PROPRIATIONS	76,842	Diff. Prev:	3,434



**PUBLIC WORKS** FY 2012 **DEPARTMENT:** 

Salaries and Wages:	Labor Force			Dont	Marran	Difference	
Position	Number Req.	Personnel Status	New Y or N	Salary Rate	Dept. Rec. 2012	Mayor Rec. 2012	Difference Mayor/ Dept.
General Foreman (26 yr step)	1	Civil Service	N	72,883	72,883	72,883	
Supervisor (26 yr step)	1	Civil Service	N	51,330	51,330	51,330	
Supervisor	2	Civil Service	N	48,882	97,764	97,764	
Working Foreman	4	Civil Service	N	43,368	173,472	173,472	
Craftsman	3	Civil Service	N	41,309	123,926	123,926	

Position	Req.	Status	Y or N	Rate	2012	2012	Dept.
General Foreman (26 yr step)	1	Civil Service	N	72,883	72,883	72,883	
Supervisor (26 yr step)	1	Civil Service	N	51,330	51,330	51,330	
Supervisor	2	Civil Service	N	48,882	97,764	97,764	
Working Foreman	4	Civil Service	N	43,368	173,472	173,472	
Craftsman	3	Civil Service	N	41,309	123,926	123,926	
Overtime		Work Force	N		90,000	90,000	
CDL Stipend					11,000	11,000	
6% Differential					0	0	
Longevity					23,900	23,900	
Sick Leave Buy Back					10,448	10,448	
Educational Incentive					<u>0</u>	<u>0</u>	
		TOTALS:			<u>654,724</u>	654,724	0
		IOIALS.			<u>054,724</u>	<u>054,724</u>	U

Salaries and Wages: Administrative

Position	Number Req.	Personnel Status	New Y or N	Salary Rate	Dept. Rec. 2012	Mayor Rec. 2012	Difference Mayor/ Dept.
Superintendent / Park Maintenance Director	1	Appointed	N	88,660	88,660	88,660	Бері.
Administrative Assistant	1	Civil Service	N	44,032	44,032	43,016	(1,016)
Overtime					10,000	5,000	(5,000)
Longevity					4,400	4,360	(40)
Sick Leave Buy Back					2,636	2,616	(20)
		TOTALS:			149,728	<u>143,651</u>	(6,077)

Salaries and Wages: Janitorial

Position	Number Req.	Personnel Status	New Y or N	Salary Rate	Dept. Rec. 2012	Mayor Rec. 2012	Difference Mayor/ Dept.
Acting Municipal Blding Super (26 yr Step)	1	Civil Service	N	64,009	64,009	64,009	
Working Foreman	1	Civil Service	N	43,368	43,368	43,368	
Craftsman	2	Civil Service	N	41,309	82,618	82,618	
CDL Stipend					4,000	4,000	
6% Night Differential					0	0	
Overtime					40,000	32,000	(8,000)
Longevity					7,100	7,100	
Sick Leave Buy Back					3,790	3,790	
	TOTALS:				<u>244,885</u>	<u>236,885</u>	(8,000)

Salaries and Wages: Overtime - Snow Removal

Number Req.	Personnel Status	New Y or N	Salary Rate	Dept. Rec. 2012	Mayor Rec. 2012	Difference Mayor/ Dept.
	Work Force	N		200,000	150,000	(50,000)
	TOTALS:			200,000	<u>150,000</u>	(50,000) 50,000
	Req.	Req. Status  Work Force  TOTALS:	Req. Status Y or N  Work Force N  TOTALS:	Req. Status Y or N Rate  Work Force N  TOTALS:	Req. Status Y or N Rate Rec. 2012  Work Force N 200,000	Req.         Status         Y or N         Rate         Rec. 2012         Rec. 2012           Work Force         N         200,000         150,000           TOTALS:         200,000         150,000

# Salaries and Wages:

Position	Number Req.	Personnel Status	New Y or N	Salary Rate	Dept. Rec. 2012	Mayor Rec. 2012	Difference Mayor/ Dept.
LABOR FORCE					654,724	654,724	
ADMINISTRATIVE					149,728	143,651	(6,077)
JANITORIAL					244,885	236,885	(8,000)
OVERTIME - SNOW REMOVAL					200,000	<u>150,000</u>	(50,000)
		TOTALS:			<u>1,249,336</u>	<u>1,185,260</u>	(64,077)
	Previous Y	ear Appropriat	ion:		1,164,398	Diff. Prev:	20,862

۸ ۳۰		-:-4:	
Ap	prop	riatio	ons:

		Dept. Rec. 2012	Mayor Rec. 2012	Difference Mayor/ Dept.
Summary of Personal Services Control Account: Clothing Allowance	- FY 2012	20.2	20.2	20ра
Clothing Allowance for 15 Employees @ As per Contract.	2 \$1100 per Employee.	16,500	16,500	
	Totals:	<u>16,500</u>	<u>16,500</u>	0
	Previous Year Appropriation:	16,800	Diff. Prev:	(300)
Control Account: Stipend Safety Officer Tracks all Hazardous Ma Conditions, as per Agreement. Travel Allowance (3) @ 166.66/month Employees with Pesticide Applicators L		1,500 6,000 <u>2,400</u> <u>9,900</u> 8,700	1,500 6,000 <u>2,400</u> <u>9,900</u> Diff. Prev:	0 1,200
Summary of Purchase of Services - FY 2012 Control Account: Public Building Lighting				
Electric Lighting at City Owned Propert of Public Works.	y Under Supervision	146,400	146,400	
	Totals:	146,400	146,400	0
	Previous Year Appropriation:	146,400	Diff. Prev:	0

Λ		: _1:	
ΑÞ	brok	riati	ons:

Appropriations.		Dept. Rec. 2012	Mayor Rec. 2012	Difference Mayor/ Dept.	
Control Account: Public Building Heat					
Fuel Oil, Heating of Public Buildings U of Public Works.	nder Control	84,000	84,000		
	Totals:	<u>84,000</u>	<u>84,000</u>	0	
	Previous Year Appropriation:	84,000	Diff. Prev:	0	
Control Account: Rubbish Collection					
Rubbish Collection as per Contract, In	cluding Recycling	2,005,957	2,005,957 (9)		
	Totals:	2,005,957	<u>2,005,957</u>	0	
	Previous Year Appropriation:	1,832,073	Diff. Prev:	173,884	
Control Account: Rubbish Disposal					
Rubbish Disposal as per Contract, To Advertising, Paint & Oil Disposal, and		1,504,496	1,504,496 (9)		
	Totals:	<u>1,504,496</u>	<u>1,504,496</u>	0	
	Previous Year Appropriation:	1,651,511	Diff. Prev:	(147,015)	

<sup>(9)</sup> See Appendix, Exhibit 9

			4 =	
Δn	nro	pria	tı∩ı	1C.
$\sim$	$\mathbf{p}_{\mathbf{i}} \mathbf{v}_{\mathbf{i}}$	pııa	LIVI	

Appropriations:						
Appropriations:		Dept. Rec. 2012	Mayor Rec. 2012	Difference Mayor/ Dept.		
Control Account: Street and Me	emorial Signs					
Street, Memorial and Decorative	25,000	25,000				
	Totals:	<u>25,000</u>	<u>25,000</u>	0		
	Previous Year Appropriation:	25,000	Diff. Prev:	0		
Control Account: Snow Removal						
Snow Removal During Storms a Emergencies.	and Declared	200,000	200,000			
	Totals:	200,000	200,000	0		
	Previous Year Appropriation:	200,000	Diff. Prev:	0		
Control Account: Street Lighting						
Street Lighting for All City Stree Floodlights, Etc.	ets, Roads,	684,000	684,000			
	Totals:	684,000	<u>684,000</u>	0		
	Previous Year Appropriation:	684,000	Diff. Prev:	0		

Λn	nra	nriatione
$\Delta$ D	DI U	priations:

Appropriations:		Dept. Rec. 2012	Mayor Rec. 2012	Difference Mayor/ Dept.
Control Account: Contracted Painting	Service			
Contracted Painting for School Zones, Crosswalks, Etc.		30,000	30,000	
	Totals:	30,000	30,000	0
	Previous Year Appropriation:	24,000	Diff. Prev:	6,000
Summary of Materials and Supplies Control Account: Gasoline and Oil	- FY 2012			
Gas and Oil for all Public Works Vehicles, and Equipment.		50,000	50,000	
	Totals:	<u>50,000</u>	<u>50,000</u>	0
	Previous Year Appropriation:	50,000	Diff. Prev:	0
Control Account: Building Maintenance	e and Repair			
Maintenance, Repair, and Supplies for Property Under Control of Public Work		28,000	28,000	
	Totals:	28,000	<u>28,000</u>	0
	Previous Year Appropriation:	28,000	Diff. Prev:	0

_			
Δn	nro	nrıatı	ions:
$\sim$	$\mathbf{p}_{\mathbf{i}}\mathbf{v}_{\mathbf{i}}$	piiat	.0115.

Appropriations:		Dept. Rec. 2012	Mayor Rec. 2012	Difference Mayor/ Dept.	
Control Account: Materials					
Materials and Supplies for Street and Sidewalk Repair, Bituminous Products.		79,200	79,200		
	Totals:	<u>79,200</u>	<u>79,200</u>	0	
	Previous Year Appropriation:	88,000	Diff. Prev:	(8,800)	
Control Account: Maintenance of Eq	uipment				
Maintenance, Parts and Repairs to a	II Public Works Vehicles and	64,800	64,800		
Equip.	Totals:	<u>64,800</u>	64,800	0	
	Previous Year Appropriation:	72,000	Diff. Prev:	(7,200)	
Control Account: Miscellaneous Tools & Equipment					
Miscellaneous Tools and Equipment, Brooms, Jackhammers, Rakes, Flashlights, Drills, Etc.		4,000	4,000		
	Totals:	4,000	<u>4,000</u>	0	
	Previous Year Appropriation:	4,000	Diff. Prev:	0	

DEPARTMENT: PUBLIC WORKS FY 2012

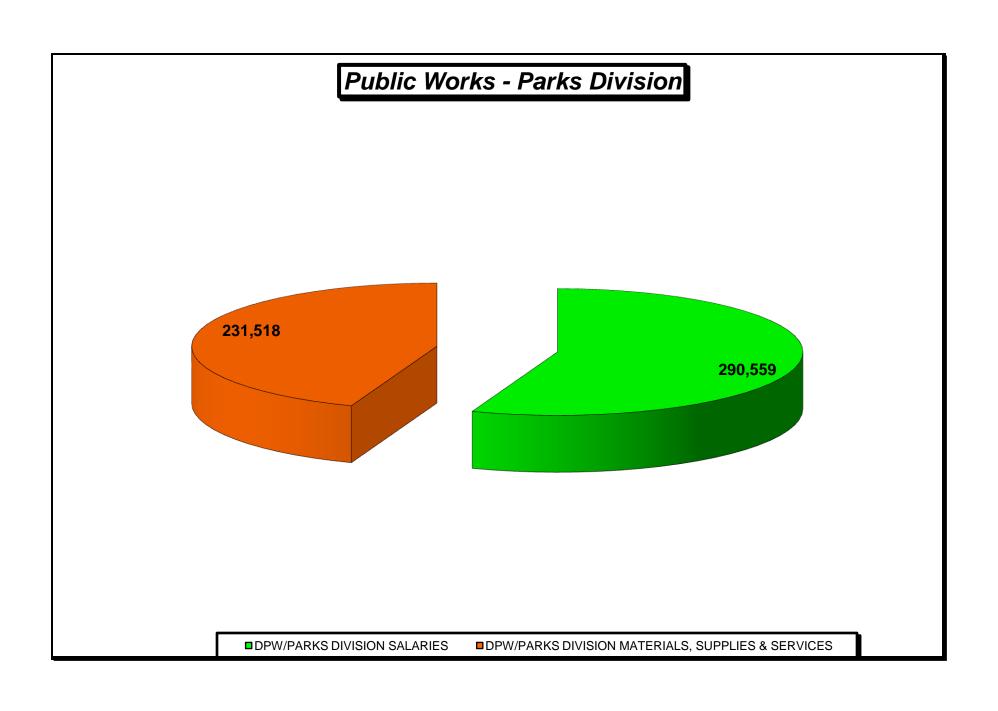
Appropriations:		_		
		Dept. Rec.	Mayor Rec.	Difference Mayor/
		2012	2012	Dept.
Control Account: Janitorial Supplies				
Cleaning and Maintenance Supplies for Under Control of Public Works.	Public Buildings	16,000	16.000	
Order Control of Public Works.		16,000	16,000	
	Totals:	<u>16,000</u>	<u>16,000</u>	0
	Previous Year Appropriation:	16,000	Diff. Prev:	0
Control Account: Office Supplies				
Telephone Service, Alarm System, Offic	ce Supplies, Etc.	4,800	4,800	
	Totals:	<u>4,800</u>	<u>4,800</u>	0
	Previous Year Appropriation:	4,800	Diff. Prev:	0
Control Account: Computer Supplies a	nd Maintenance			
Purchase of Computer Supplies, i.e. To	ner Cartridges,			
Computer Disks etc. Maintenance of C	omputer & Printer.	2,400	2,400	
	Totals:	<u>2,400</u>	<u>2,400</u>	0
	Previous Year Appropriation:	2,400	Diff. Prev:	0

DEPARTMENT: PUBLIC WORKS FY 2012

_			4 •	
Δη	nrai	pria	tınr	ıc.
	יט וע	pria	LIVI	ιο.

Appropriations:		Dept. Rec. 2012	Mayor Rec. 2012	Difference Mayor/ Dept.
Control Account: Traffic Signal Repair				
Maintenance and repair of traffic signals under the control of Public Works.		20,000	20,000	
	Totals:	20,000	20,000	0
	Previous Year Appropriation:	20,000	Diff. Prev:	0
Control Account: Equipment Lease				
Rental of propane tanks, augers and b	oom truck	960	960	
	Totals:	<u>960</u>	<u>960</u>	0
	Previous Year Appropriation:	960	Diff. Prev:	0
Control Account: Street Sweeping				
Annual contract for City wide Street Cle	eaning	117,051	117,051	
	Totals:	<u>117,051</u>	<u>117,051</u>	0
	Previous Year Appropriation:	111,668	Diff. Prev:	5,383

DEPARTMENT:	RTMENT: PUBLIC WORKS		FY 2012			
Appropriations:		Dept. Rec. 2012	Mayor Rec. 2012	Difference Mayor/ Dept.		
Summary of Improvements Control Account: New Equipment	- FY 2012					
Installation of Guard Rails Generator to Maintain bldg and Service	ce during power outage	10,000 119,095	10,000 0			
Prisoner Crews Suffolk County ROCA	Totals:	69,680 <u>15,000</u> <u>84,680</u> <u>213,775</u>	69,680 <u>15,000</u> <u>84,680</u> <u>94,680</u>	(119,095)		
	Previous Year Appropriation:	<u>94,680</u>	Diff. Prev:	0		
PUBLIC WORKS - DEPARTMENTAL	. TOTALS					
CURRENT YEAR R	ECOMMENDATION:	<u>6,556,576</u>	<u>6,373,404</u>	(183,172)		
PREVIOUS YEAR A	APPROPRIATION:	6,329,390	Diff. Prev:	44,014		



Salaries and Wages: Labor Force - Park Division

Position	Number Req.	Personnel Status	New Y or N	Salary Rate	Dept. Rec. 2012	Mayor Rec. 2012	Difference Mayor/ Dept.
Acting Supervisor (26 yr step)	1	Civil Service	N	51,314	51,314	51,314	
Working Foreman (26 yr step)	0	Civil Service	N	45,531	0	0	
Working Foreman	0	Civil Service	N	43,368	0	0	
CDL Stipend					1,000	1,000	
Longevity					3,900	3,900	
Sick Leave Buy Back					1,081	1,081	
		TOTALS:			<u>57,295</u>	<u>57,295</u>	0
	Previous `	ear Appropriat	ion:		153,385	Diff. Prev:	(96,090)

Salaries and Wages: Senior Citizen - Park Maintenance

Position	Number Req.	Personnel Status	New Y or N	Salary Rate	Dept. Rec. 2012	Mayor Rec. 2012	Difference Mayor/ Dept.
Senior Park Maintenance 20hrs Senior Park Maintenance 21hrs Senior Park Maintenance 16hrs	3 31 4	Seasonal Seasonal Seasonal	N N N	8.00 Hourly 8.00 Hourly 8.00 Hourly	14,400 156,240 26,624	14,400 156,240 26,624	30 wks 30 wks 52 wks
	15840						
		TOTALS:			<u>197,264</u>	<u>197,264</u>	0
	Previous Y	ear Appropriat	ion:		184,480	Diff. Prev:	12,784

Salaries and Wages: Work Force Overtime - Park Division

Position	Number Req.	Personnel Status	New Y or N	Salary Rate	Dept. Rec. 2012	Mayor Rec. 2012	Difference Mayor/ Dept.
Overtime for Work Force  Memorials, Tree Work, Weeken Traffic Island Maintenance.	d Emergencies,				45,000	36,000	(9,000)
Tranic island Maintenance.	ר	TOTALS:			<u>45,000</u>	<u>36,000</u>	(9,000)
	Previous Ye	ear Appropriat	ion:		36,000	Diff. Prev:	0

## Salaries and Wages:

Position	Number Req.	Personnel Status	New Y or N	Salary Rate	Dept. Rec. 2012	Mayor Rec. 2012	Difference Mayor/ Dept.
LABOR FORCE					57,295	57,295	
SENIOR CITIZEN PARK MAINTENANCE					197,264	197,264	
OVERTIME - WORK FORCE					45,000	36,000	(9,000)
		TOTALS:			<u>299,559</u>	<u>290,559</u>	(9,000)
	Previous Y	ear Appropriati	ion:		373,865	Diff. Prev:	(83,306)

Αp	pror	oriati	ons:
, .L	P F		••.

		Dept. Rec. 2012	Mayor Rec. 2012	Difference Mayor/ Dept.
Summary of Personal Services Control Account: Clothing Allowance	- FY 2012			<b>20p.</b>
Clothing Allowance for 1 Employees @ ? As per Contract.	1100 per Employee	1,100	1,100	
	Totals:	<u>1,100</u>	<u>1,100</u>	0
	Previous Year Appropriation:	3,150	Diff. Prev:	(2,050)
Control Account: Stipend				
Stipend for employees holding a Pesticio Applicators license (1 @ 1,200 per employee)	de	1,200	1,200	
	Totals:	<u>1,200</u>	<u>1,200</u>	0
	Previous Year Appropriation:	2,400	Diff. Prev:	(1,200)
Summary of Materials and Supplies Control Account: Equipment & Supplies	- FY 2012			
Supplies, Lawn Mowers, Hand Tools, Et	с.	20,448	20,448	
	Totals:	<u>20,448</u>	<u>20,448</u>	0
	Previous Year Appropriation:	22,720	Diff. Prev:	(2,272)

### **Appropriations:**

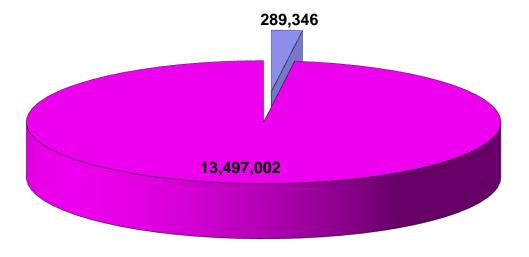
т. <b>рр. ор</b> . таконо.	Dept. Rec. 2012	Mayor Rec. 2012	Difference Mayor/ Dept.
Control Account: Equipment Repair			
Repair of Grass Cutting Equipment, Parts and Materials	14,400	14,400	
Totals:	<u>14,400</u>	<u>14,400</u>	0
Previous Year Appropriation:	16,000	Diff. Prev:	(1,600)
Control Account: Field Maintenance			
Maintenance of Sprinkler Systems, Baseball & Soccer Fields etc.	90,250	90,250 (10)	
Totals:	90,250	90,250	0
Previous Year Appropriation:	95,440	Diff. Prev:	(5,190)
Control Account: Spraying and Planting			
Materials for Planting, i.e. Flowers, Fertilizer, Trees, pest control, decorations for holidays, Squire Road Improvments.	24,120	24,120	
Totals:	24,120	24,120	0
Previous Year Appropriation:	26,800	Diff. Prev:	(2,680)

(10) See Appendix, Exhibit 10

другорпацопъ.	Dept. Rec. 2012	Mayor Rec. 2012	Difference Mayor/ Dept.
Summary of Purchase of Services - FY 2012 Control Account: Tree Maintenance and Replacement			
Removal of Dead Trees and Tree Trimming.  Tree Planting	36,000 4,000	36,000 4,000	
Totals:	40,000	<u>40,000</u>	0
Previous Year Appropriation:	40,000	Diff. Prev:	0
Control Account: Capital Improvements			
Annual Tot Lot Repairs	40,000	40,000 (10)	
Totals:	<u>40,000</u>	<u>40,000</u>	0
Previous Year Appropriation:	40,000	Diff. Prev:	0
CURRENT YEAR RECOMMENDATION:	<u>531,077</u>	<u>522,077</u>	(9,000)
PREVIOUS YEAR APPROPRIATION:	620,375	Diff. Prev:	(98,298)

<sup>(10)</sup> See Appendix, Exhibit 10





■SEWER/WATER BILLING SALARIES

■SEWER/WATER BILLING MATERIALS, SUPPLIES & SERVICES

DEPARTMENT: PUBLIC WORKS - FY 2012
Sewer and Water Billing Division

### **Salaries and Wages:**

Position	Number Req.	Personnel Status	New Y or N	Salary Rate	Dept. Rec. 2012	Mayor Rec. 2012	Difference Mayor/ Dept.
Assist Director W/S Billing (26 yr step)	1	Appointed	N	46,234	46,234	45,139	(1,094)
Supervisor (26 yr step)	1	Civil Service	N	51,314	51,314	51,314	
Foreman	1	Civil Service	N	43,368	43,368	43,368	
Water Meter Maint. Craftsman	1	Civil Service	N	41,309	41,309	41,309	
Principal Clerk (26 yr step)	1	Appointed	N	41,369	41,369	40,390	(979)
Clerk & Typist	1	Civil Service	N	34,330	34,330	33,517	(813)
6% Differential - Meter Reader					0	0	
CDL Stipend					3,000	3,000	
Overtime					10,000	8,000	(2,000)
Longevity					14,400	14,208	(192)
Educational Incentive					3,849	3,849	0
Sick Leave Buy Back					5,311	5,252	(59)
		TOTALS:			294,482	<u>289,346</u>	(5,137)
	Previous `	∕ear Appropriat	ion:		281,715	Diff. Prev:	7,631

DEPARTMENT: PUBLIC WORKS - FY 2012
Sower and Water Billing Division

# Sewer and Water Billing Division

		Dept. Rec. 2012	Mayor Rec. 2012	Difference Mayor/ Dept.
Summary of Personal Services Control Account: Clothing Allowance	- FY 2012			7
Clothing Allowance for 3 Employees @ 1100 per Employee As per Contract.		4,400	4,400	
·	Totals:	<u>4,400</u>	<u>4,400</u>	0
	Previous Year Appropriation:	3,150	Diff. Prev:	1,250
Control Account: Stipends				
Water Facility Grade 2D License at \$48.00/week per employee Travel Allowance (1) @ 166.67/month		0 2,000	0 2,000	
	Totals:	<u>2,000</u>	<u>2,000</u>	0
	Previous Year Appropriation:	2,000	Diff. Prev:	0
Summary of Materials and Supplies Control Account: Office Supplies	- FY 2012			
Office Supplies, Telephone Service, Ala	arm Service, Etc.	7,060	7,060	
	Totals:	<u>7,060</u>	<u>7,060</u>	0
	Previous Year Appropriation:	7,845	Diff. Prev:	(785)
Control Account: Equipment & Supplies	S			
Services and Supplies for Water/Sewe	r Billing Processing.	47,007	47,007	
	Totals:	<u>47,007</u>	47,007	0
	Previous Year Appropriation:	52,230	Diff. Prev:	(5,223)

DEPARTMENT: PUBLIC WORKS - FY 2012
Sewer and Water Billing Division

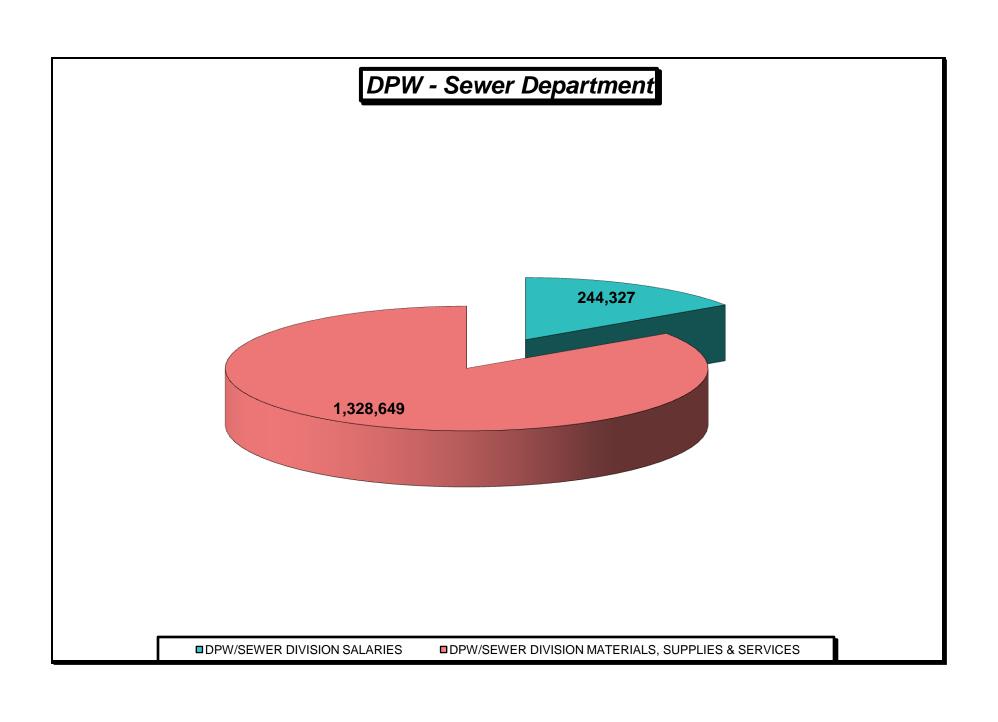
Appropriations:		Dept. Rec. 2012	Mayor Rec. 2012	Difference Mayor/ Dept.
Summary of Purchase of Services Control Account: Water Assessment	- FY 2012			239
Water Charged to the City of Revere by	the M.W.R.A.	4,128,534	4,128,534 (11)	
	Totals:	4,128,534	4,128,534	0
	Previous Year Appropriation:	4,086,484	Diff. Prev:	42,050
Control Account: Sewer Assessment				
Sewer Charged to the City of Revere by	the M.W.R.A.	9,284,906	9,284,906 (11)	
	Totals:	9,284,906	9,284,906	0
	Previous Year Appropriation:	9,551,140	Diff. Prev:	(266,234)
Control Account: Safe Water Drinking A	Assessment			
To meet assessment charged by D.E.P. Water Drinking Act.	for the Mass Safe	15,400	15,400	
	Totals:	<u>15,400</u>	<u>15,400</u>	0
	Previous Year Appropriation:	15,400	Diff. Prev:	0

<sup>(11)</sup> See Appendix, Exhibit 11

DEPARTMENT: PUBLIC WORKS - FY 2012
Sewer and Water Billing Division

Appropriations:	Dept. Rec. 2012	Mayor Rec. 2012	Difference Mayor/ Dept.
Control Account: Lead Test and Consumer Education, Water Conservation			
Lead Testing in schools and Educational Materials	0	0	
Totals:	<u>0</u>	<u>0</u>	0
Previous Year Appropriation:	0	Diff. Prev:	0
Control Account: Computer Services			
Annual fees for Liogicon, Pitney Bowes & Ikon Capital	itney Bowes & Ikon Capital 7,695		
Totals:	<u>7,695</u>	<u>7,695</u>	0
Previous Year Appropriation:	8,552	Diff. Prev:	(857)
PUBLIC WORKS - SEWER & WATER BILLING - DEPARTMENTAL TOTALS			
CURRENT YEAR RECOMMENDATION:	13,791,484	<u>13,786,348</u> *	(5,136)
PREVIOUS YEAR APPROPRIATION:	14,008,516	Diff. Prev:	(222,168)

<sup>\*</sup> Note: The total costs of this department will be included in the enterprise fund figures and not included as part of the tax levy.



Salaries and Wages: Labor Force

Position	Number Req.	Personnel Status	New Y or N	Salary Rate	Dept. Rec. 2012	Mayor Rec. 2012	Difference Mayor/ Dept.
Supervisor	1	Civil Service	N	48,880	48,880	48,880	
Working Foreman	2	Civil Service	N	43,368	86,736	86,736	
Water Maintenance Craftsman	1	Civil Service	N	41,309	41,309	41,309	
CDL Stipend					4,000	4,000	
Overtime - Work Force					60,000	60,000	
Longevity					0	0	
Sick Leave Buy Back					3,402	3,402	
Educational Incentive					0	0	
		TOTALS:			244,327	<u>244,327</u>	0
	Previous `	Year Appropriat	ion:		125,311	Diff. Prev:	119,016

		Dept. Rec. 2012	Mayor Rec. 2012	Difference Mayor/ Dept.
Summary of Personal Services Control Account: Clothing Allowance	- FY 2012			246
Clothing Allowance for 4 Employees @ As per Contract.	1100 per Employee,	4,400	4,400	
	Totals:	<u>4,400</u>	<u>4,400</u>	0
	Previous Year Appropriation:	2,100	Diff. Prev:	2,300
Control Account: Stipends				
Water Facility Grade 2D License at \$48.00/week per employee		7,500	7,500	
	Totals:	<u>7,500</u>	<u>7,500</u>	0
	Previous Year Appropriation:	5,000	Diff. Prev:	2,500
Summary of Materials and Supplies Control Account: Miscellaneous Tools	- FY 2012 & Equipment			
Brooms, Jackhammers, Rakes, Flashlig	nammers, Rakes, Flashlights, Drills, Etc. 4,000		2,400	
	Totals:	4,000	<u>2,400</u>	(1,600)
	Previous Year Appropriation:	2,400	Diff. Prev:	0
Control Account: Building Maintenance				
Maintenance of Facilities Housing Sewer Pump Station Repairs.	er Equipment and	85,000	68,000	
Tump clauor repairs.		00,000	00,000	
	Totals:	<u>85,000</u>	<u>68,000</u>	(17,000)
	Previous Year Appropriation:	68,000	Diff. Prev:	0

**DEPARTMENT:** 

# PUBLIC WORKS - Sewer Division FY 2012

		Dept. Rec. 2012	Mayor Rec. 2012	Difference Mayor/ Dept.
Control Account: Maintenance of Equi	pment			
Maintenance, Parts and Repairs to Sev	e, Parts and Repairs to Sewer Division Equip.		24,000	
	Totals:	24,000	<u>24,000</u>	0
	Previous Year Appropriation:	24,000	Diff. Prev:	0
Control Account: Sewer Supplies				
Materials and Supplies, Pipes, Repair Clamps, Misc. Parts for Sewer Repair and Service.		12,000	12,000	
Tor oewer repair and oervice.		12,000	12,000	
	Totals:	<u>12,000</u>	<u>12,000</u>	0
	Previous Year Appropriation:	12,000	Diff. Prev:	0
Control Account: Materials				
Materials and Supplies for Sewer Repairstallation.	air and	36,000	36,000	
	T. G.L.	·		•
	Totals:	<u>36,000</u>	<u>36,000</u>	0
	Previous Year Appropriation:	36,000	Diff. Prev:	0

		Dept. Rec. 2012	Mayor Rec. 2012	Difference Mayor/ Dept.
Control Account: Catch Basin Cleaning				20011
Cleaning of catch basins(storm drains) throughout the City of Revere		40,000	40,000	
	Totals:	<u>40,000</u>	40,000	0
	Previous Year Appropriation:	40,000	Diff. Prev:	0
Control Account: Culvert Cleaning				
Cleaning of Culverts & mowing of phragmities throughout City of Revere		40,000	40,000	
	Totals:	40,000	<u>40,000</u>	0
	Previous Year Appropriation:	40,000	Diff. Prev:	0
Control Account: Gas & Oil				
Gas & Oil for Vehicle		35,000	35,000	
	Totals:	35,000	<u>35,000</u>	0
	Previous Year Appropriation:	25,000	Diff. Prev:	10,000

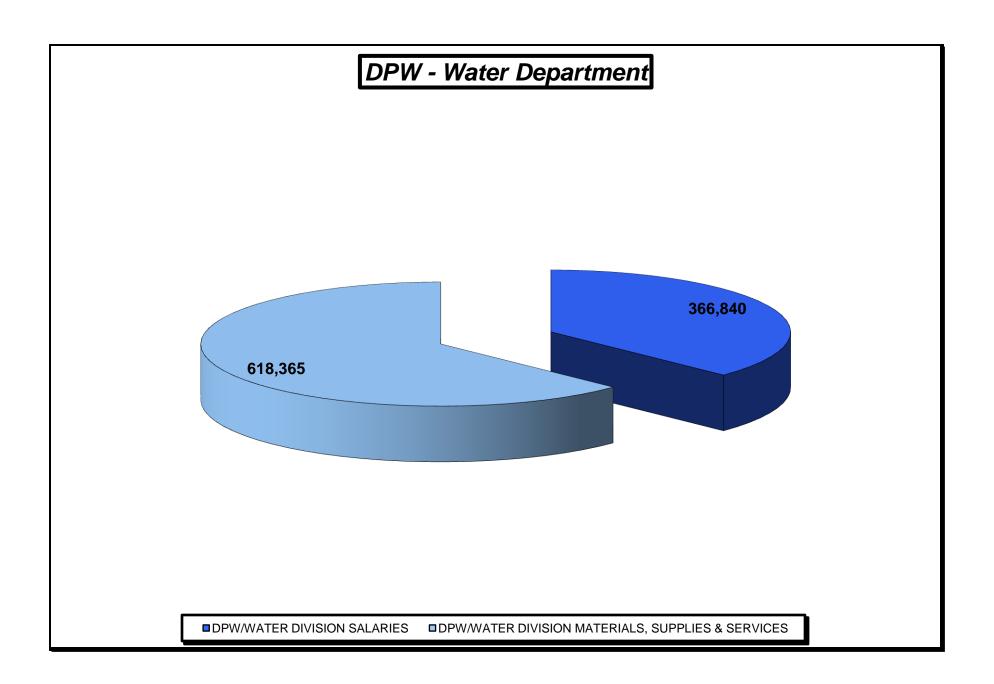
DEPARTMENT:	PUBLIC WORKS - Sewer Division	FY 2012

Λ		: _1:	
ΑÞ	brok	riati	ons:

	Dept. Rec. 2012	Mayor Rec. 2012	Difference Mayor/
Summary of Capital Outlay - FY 2012	2012	2012	Dept.
Control Account: Capital Improvements			
<ol> <li>Consultant Work; Cleaning, televising, and lining by National Water (As required by Dept. of Justice Consent Order)</li> </ol>	500,000	500,000	
2.) Wet-Well cleaning of sewer pump stations	75,000	75,000	
3.) CDM Engineering Contract	250,000	250,000 (12)	
4.) Police Details of Construction	234,349	234,349 (12)	
Totals:	1,059,349	1,059,349	0
Previous Year Appropriation:	825,000	Diff. Prev:	234,349
PUBLIC WORKS - SEWER DIVISION - DEPARTMENTAL TOTALS			
CURRENT YEAR RECOMMENDATION:	<u>1,591,576</u>	<u>1,572,976</u> *	(18,600)
PREVIOUS YEAR APPROPRIATION:	1,204,811	Diff. Prev:	368,165

#### (12) See Appendix, Exhibit 12

<sup>\*</sup> Note: The total costs of this department will be included in the enterprise fund figures and not included as part of the tax levy.



Salaries and Wages: Labor Force

Position	Number Req.	Personnel Status	New Y or N	Salary Rate	Dept. Rec. 2012	Mayor Rec. 2012	Difference Mayor/ Dept.
Enterprise General Foreman	1	Civil Service	N	66,310	66,310	66,310	
Foreman	1	Civil Service	N	43,368	43,368	43,368	
Water Maintenance Craftsman	3	Civil Service	N	41,309	123,926	123,926	
Overtime - Work Force					100,000	100,000	0
Stipends/Water Licenses					13,500	13,500	
CDL Stipend					5,000	5,000	
Longevity					9,700	9,700	
Sick Leave Buy Back					5,035	5,035	
Educational Incentive					0	0	
		TOTALS:			366,840	<u>366,840</u>	0
	Previous Year Appropriation:				437,318	Diff. Prev:	(70,478)

Appropriations:		Dept. Rec. 2012	Mayor Rec. 2012	Difference Mayor/ Dept.
Summary of Personal Services Control Account: Clothing Allowance	- FY 2012	2012	2012	Бері.
Clothing Allowance for 5 Employees @ As per Contract.	1100 per Employee,	5,500	5,500	
	Totals:	<u>5,500</u>	<u>5,500</u>	0
	Previous Year Appropriation:	7,350	Diff. Prev:	(1,850)
Control Account: Academic Achieveme	ent			
Continuing Education as Mandated by the DEP		2,500	2,500	
	Totals:	2,500	<u>2,500</u>	0
	Previous Year Appropriation:	2,500	Diff. Prev:	0
Summary of Purchase of Services Control Account: Building Maintenance	- FY 2012 e & Repair			
Maintenance of Facilities Housing Water Equipment, Pumping Stations, Etc.		23,600	23,600	
	Totals:	23,600	<u>23,600</u>	0
	Previous Year Appropriation:	23,600	Diff. Prev:	0

Appropriations:		Dept. Rec. 2012	Mayor Rec. 2012	Difference Mayor/ Dept.
Control Account: Maintenance/New Eqipment				
Maintenance, Parts and Minor Repairs Major Maintenance and repairs; New Equipment		25,000 0	25,000 0	
	Totals:	<u>25,000</u>	<u>25,000</u>	0
Previous	Year Appropriation:	205,700	Diff. Prev:	(180,700)
Control Account: Leak Detection				
Coverage of costs incurred during Leak Detection Survey mandated by the MWRA regulations to be				
performed every other year.		12,765	12,765	
	Totals:	12,765	<u>12,765</u>	0
Previous	Year Appropriation:	12,317	Diff. Prev:	448

фроризмене		Dept. Rec. 2012	Mayor Rec. 2012	Difference Mayor/ Dept.
Summary of Materials and Supplies Control Account: Water Services	- FY 2012	20.2	20.2	<b>Зор</b> а
Copper coils, Fire Hydrants, Bands for Miscellaneous Parts and Supplies for W	·	36,000	36,000	
	Totals:	<u>36,000</u>	<u>36,000</u>	0
	Previous Year Appropriation:	36,000	Diff. Prev:	0
Control Account: Materials				
Materials and Supplies for Water Repa	irs and Installations	40.000	40.000	
of New Lines.		40,000	40,000	
	Totals:	<u>40,000</u>	<u>40,000</u>	0
	Previous Year Appropriation:	40,000	Diff. Prev:	0
Control Account: Gas & Oil				
Gas & Oil for Vehicles		35,000	35,000	
	Totals:	<u>35,000</u>	35,000	0
	Previous Year Appropriation:	25,000	Diff. Prev:	10,000

Appropriations:		Dept. Rec. 2012	Mayor Rec. 2012	Difference Mayor/ Dept.
Control Account: Miscellaneous Too	ols & Equipment			
Brooms, Jackhammers, Rakes, Flashlights, Drills for Use in Water Department.		8,000	8,000	
	Totals:	<u>8,000</u>	<u>8,000</u>	0
	Previous Year Appropriation:	8,000	Diff. Prev:	0
Summary of Capital Outlay	- FY 2012			
Control Account: Improvements				
Removal of Excavation Materials DCR Water Line Payment		180,000 250,000	180,000 250,000	
	Totals:	430,000	<u>430,000</u>	0
	Previous Year Appropriation:	350,000	Diff. Prev:	80,000
PUBLIC WORKS - WATER DIVISION	ON - DEPARTMENTAL TOTALS			
CURRENT YEAR	RECOMMENDATION:	<u>985,205</u>	<u>985,205</u> *	0
PREVIOUS YEAR	APPROPRIATION:	1 117 705	D:# Dr	(462 590)
		1,147,785	Diff. Prev:	(162,580)

PUBLIC WORKS - Water Division

FY 2012

**DEPARTMENT:** 

<sup>\*</sup> Note: The total costs of this department will be included in the enterprise fund figures and not included as part of the tax levy.

**DEPARTMENT:** 

## **COUNCIL on ELDER AFFAIRS**

FY 2012

### **Salaries and Wages:**

Position	Number Req.	Personnel Status	New Y or N	Salary Rate	Dept. Rec. 2012	Mayor Rec. 2012	Difference Mayor/ Dept.
Director/Sr Center Mgr (26 yr step)	1	Appointed	N	67,208	67,208	65,657	(1,551)
Clerk Typist	1	Appointed	N	34,330	34,330	33,538	(792)
Senior Center Caretaker	1	Appointed	N	31,244	31,244	30,523	(721)
Cook	1	Appointed	N	11,620	11,620	11,352	(268)
Transportation Specialist	1	Appointed	N	31,120	31,120	30,402	(718)
Activity/Program Coordinator	1	Appointed	N	34,174	34,174	33,385	(789)
Longevity					11,150	7,034	(4,116)
Educational Incentive					0	0	
Sick Leave Buy Back					4,247	4,075	(172)
		TOTALS:			225,093	<u>215,966</u>	(9,127)
	Previous Y	ear Appropriat	ion:		208,405	Diff. Prev:	7,561

DEPARTMENT:	COUNCIL on ELDER AFFAIRS	FY 2012		
Appropriations:		Dept. Rec. 2012	Mayor Rec. 2012	Difference Mayor/ Dept.
Summary of Purchase of Services Control Account: Bus Hire	- FY 2012	2012	2012	Бери
Rental of Buses for Senior Citizen Clubs and/or Programs Recognized by the CO	_	2,000	2,000	
	Totals:	2,000	2,000	0
	Previous Year Appropriation:	2,000	Diff. Prev:	0
Summary of Materials and Supplies Control Account: Office Supplies	- FY 2012			
Office and Senior Center Supplies, Mate Telephone, Etc.	erials,	500	500	

<u>500</u>

500

<u>500</u>

Diff. Prev:

Totals:

Previous Year Appropriation:

0

0

DEPARTMENT:	COUNCIL on ELDER AFFAIRS	F		
Appropriations:  Summary of Clothing Allowance	- FY 2012	Dept. Rec. 2012	Mayor Rec. 2012	Difference Mayor/ Dept.
Control Account: Clothing Allowance		600	600	
	Totals:	<u>600</u>	<u>600</u>	0
	Previous Year Appropriation:	600	Diff. Prev:	0
Summary of Other Charges and Expend Control Account: Elderly Programs	ditures - FY 2012			
Newsletter, Senior Variety Show, Senio Janitorial Supplies, Repairs, Services, E	Equipment,			
Ceramic Program, Commission Membe	ers Expenses.	19,089	19,089	
	Totals:	<u>19,089</u>	<u>19,089</u>	0
	Previous Year Appropriation:	19,089	Diff. Prev:	0
COUNCIL on ELDER AFFAIRS - DEPARTMENTAL TOTALS:  CURRENT YEAR RECOMMENDATION:				
		<u>247,282</u>	<u>238,155</u>	(9,127)
PREVIOUS YEAR AP	PROPRIATION:	000 504	-w -	7.50
		230,594	Diff. Prev:	7,561

DEPARTMENT: COMMISSION on DISABILITIES FY 2012

## Salaries and Wages:

Position:		Number Req.	Personnel Status	New Y or N	Salary Rate	Dept. Rec. 2012	Mayor Rec. 2012	Difference Mayor/ Dept.
Director	Stipend	1	Appointed	N	3,900	3,900	3,900	
Longevity						0	0	
Educational Inc	centive					0	0	
Sick Leave Buy	/ Back					0	0	
			TOTALS:			3,900	<u>3,900</u>	0
		Previous Y	ear Appropriat	ion:		3,900	Diff. Prev:	0

DEPARTMENT: COMMISSION on DISABILITIES FY 2012

<b>Appropri</b>	ations:
-----------------	---------

<b>дрргорнацон</b>	Dept. Rec. 2012	Mayor Rec. 2012	Difference Mayor/ Dept.
Summary of Other Charges and Expenditures - FY 2012 Control Account: Other Expenses			
Office Supplies, Correspondence, Sign Language Instructor, Computer Supplies, Etc.	1,000	1,000	
Totals:	<u>1,000</u>	<u>1,000</u>	0
Previous Year Appropriation:	1,000	Diff. Prev:	0

#### COMMISSION ON DISABILITIES - DEPARTMENTAL TOTALS

#### **CURRENT YEAR RECOMMENDATIONS:**

	<u>4,900</u>	<u>4,900</u>	0
PREVIOUS YEAR APPROPRIATION:			
	4,900	Diff. Prev:	0

DEPARTMENT: CONSUMER AFFAIRS FY 2012

## Salaries and Wages:

Position	Number Req.	Personnel Status	New Y or N	Salary Rate	Dept. Rec. 2012	Mayor Rec. 2012	Difference Mayor/ Dept.
Director*	1	Appointed	N	44,404	6,267	6,267	
Lead Mediator	1	Appointed	N	21,840	17,360	16,972	388
Clerk Typist	1	Appointed	N	0	0	0	
Longevity					0	0	
Educational Incentive					0	0	
Sick Leave Buy Back					0	0	
		TOTALS:			23,627	<u>23,239</u>	(388)
	Previous `	Year Appropriat	ion:		23,618	Diff. Prev:	(379)
CONSUMER AFFAIRS - DEPARTMENTAL TOTALS  CURRENT YEAR RECOMMENDATION:  23,627 23,239					<u>23,239</u>	(388)	
PREVIOUS YEAR APF	PROPRIATI	ON:			23,618	Diff. Prev:	(379)

<sup>\*</sup> Partially funded by grant

DEPARTMENT: VETERANS AFFAIRS FY 2012

### **Salaries and Wages:**

Position	Number Req.	Personnel Status	New Y or N	Salary Rate	Dept. Rec. 2012	Mayor Rec. 2012	Difference Mayor/ Dept.
Commissioner	1	Civil Service	N	54,946	54,946	53,645	(1,300)
Clerk & Typist (16 Hrs)	1	Appointed	N	34,330	14,084	14,084	0
Longevity					0	0	
Educational Incentive					1,923	1,685	(238)
Sick Leave Buy Back					1,094	1,064	(30)
		TOTALS:			72,047	70,478	(1,569)
	Previous Year Appropriation:				69,984	Diff. Prev:	494

**Appropriations:** Dept. Mayor Difference Mayor/ Rec. Rec. 2012 2012 Dept. Summary of Materials and Supplies - FY 2012 Control Account: Office Supplies Office Supplies, cell phone, Veterans Assoc. meetings, Etc. 3,286 3,286 Totals: 3,286 3,286 0 Previous Year Appropriation: 2,760 526 Diff. Prev: Summary of Veteran's Celebration Account - FY 2012 Control Account: Celebration Programs 3,740 3,740 Totals: 3.740 0 3,740 Previous Year Appropriation: 3,740 Diff. Prev: 0 Summary of Other Charges and Expenditures - FY 2012 Control Account: Veterans Benefits Benefits for Veterans 1,170,048 1,170,048 \* Totals: 1,170,048 1,170,048 0 Previous Year Appropriation: 975,040 195,008 Diff. Prev: **VETERANS AFFAIRS - DEPARTMENTAL TOTALS CURRENT YEAR RECOMMENDATION:** 1,249,121 1,247,552 (1,569)PREVIOUS YEAR APPROPRIATION: 1,051,524 196,028 Diff. Prev:

FY 2012

**VETERANS AFFAIRS** 

**DEPARTMENT:** 

<sup>\*</sup> This figure represents 12% increase from actual FY2011, or a 20% increase over budgeted FY2011

DEPARTMENT: LIBRARY FY 2012

#### Salaries and Wages:

Position:	Number Req.	Personnel Status	New Y or N	Salary Rate	Dept. Rec. 2012	Mayor Rec. 2012	Difference Mayor/ Dept.
Library Director (30 hrs)	1	Appointed	N	60,920	46,861	46,140	(721)
Adult Services Librarian	1	Appointed	N	41,027	0	0	
Children Services Librarian	1	Appointed	N	48,758	48,758	47,604	(1,154)
Jr. Library Assistant Level 3	2	Appointed	N	35,001	70,002	68,345	(1,657)
Jr. Library Assistant Level 4 (26 yr step)	2	Appointed	N	37,832	75,663	73,872	(1,791)
Part Time	4	Appointed	N	77,917	47,386	47,386	
Library Trustees	6	Appointed		5,600	5,600	5,600	
Longevity					6,900	6,737	(163)
Educational Incentive					7,298	7,154	(144)
Sick Leave Buy Back					4,913	4,805	(108)
	TOTALS:				313,382	<u>307,644</u>	(5,738)
	Previous Y	ear Appropriat	ion:		282,290	Diff. Prev:	25,354

DEPARTMENT:	LIBRARY	FY 2012

Appropriations:		Dept. Rec. 2012	Mayor Rec. 2012	Difference Mayor/ Dept.
Summary of Purchase of Services Control Account: Maintenance and Rep	- FY 2012 pairs			
Maintenance and Repair of Building, Gro Custodial Supplies, Etc.	ounds, Equipment,	3,800	3,800	
	Totals:	3,800	<u>3,800</u>	0
	Previous Year Appropriation:	3,800	Diff. Prev:	0
Control Account: Utilities				
Electricity and Fuel Oil		23,000	23,000	
	Totals:	23,000	23,000	0
	Previous Year Appropriation:	22,500	Diff. Prev:	500
Control Account: Telephone				
Line Use and Maintenance Contract		500	500	
	Totals:	<u>500</u>	<u>500</u>	0
	Previous Year Appropriation:	900	Diff. Prev:	(400)

DEPARTMENT:	LIBRARY	FY 2012

Appropriations:		Dept. Rec. 2012	Mayor Rec. 2012	Difference Mayor/ Dept.
Control Account: Other Services				
Library Supplies, Printed Catalog Cards, Etc.		1,800	1,800	
	Totals:	<u>1,800</u>	<u>1,800</u>	0
	Previous Year Appropriation:	1,800	Diff. Prev:	0
Summary of Materials and Supplies Control Account: Custodial Supplies	- FY 2012			
Paper Goods and Other Custodial Supplies		1,000	1,000	
	Totals:	<u>1,000</u>	<u>1,000</u>	0
	Previous Year Appropriation:	1,000	Diff. Prev:	0
Control Account: Office Supplies				
Stationery and Related Supplies.		2,000	2,000	
	Totals:	<u>2,000</u>	2,000	0
	Previous Year Appropriation:	2,000	Diff. Prev:	0

DEPARTMENT: LIBRARY	FY 2012
---------------------	---------

Appropriations:	Dept. Rec. 2012	Mayor Rec. 2012	Difference Mayor/ Dept.
Control Account: Library Materials			
Books, Periodicals, Newspapers and Other Library Materials.		56,000	
Totals:	<u>56,000</u>	<u>56,000</u>	0
Previous Year Appropriation:	56,000	Diff. Prev:	0
Summary of Other Charges & Expenditures - FY 2012			
Control Account: Local Matching Funds	13,800	13,800	
Totals:	<u>13,800</u>	<u>13,800</u>	0
Previous Year Appropriation:	15,364	Diff. Prev:	(1,564)

DEPARTMENT:	LIBRARY	FY 2012

Appropriations:		Dept. Rec. 2012	Mayor Rec. 2012	Difference Mayor/ Dept.
Control Account: Library Network				
Noble		46,200	46,200	
	Totals:	<u>46,200</u>	<u>46,200</u>	0
	Previous Year Appropriation:	46,188	Diff. Prev:	12

#### LIBRARY - DEPARTMENTAL TOTALS

CURRENT YEAR RECOMMENDATIONS:	<u>461,482</u>	<u>455,744</u>	(5,738)
PREVIOUS YEAR APPROPRIATION:	<u>431,842</u>	Diff. Prev:	23,902

DEPARTMENT: RECREATION SERVICES FY 2012

#### Salaries and Wages:

Position	Number Req.	Personnel Status	New Y or N	Salary Rate	Dept. Rec. 2012	Mayor Rec. 2012	Difference Mayor/ Dept.
Director	1	Civil Service	N	62,491	62,491	61,012	(1,479)
Assistant to Director (8hrs)	1	Prov. Civil S	N	44,032	9,032	9,032	0
Clerk & Typist (24hrs)	1	Appointed	N	34,330	21,126	20,639	(488)
Longevity					2,000	1,953	(47)
Educational Incentive					2,927	2,858	(69)
Sick Leave Buy Back					1,876	1,836	(40)
		TOTALS:			99,452	<u>97,329</u>	(2,123)
	Previous `	Year Appropriat	ion:		96,358	Diff. Prev:	971

DEPARTMENT: RECREATION SERVICES

FY 2012

Salaries and Wages: Seasonal

Position	Number Req.	Personnel Status	New Y or N	Salary Rate	Dept. Rec. 2012	Mayor Rec. 2012	Difference Mayor/ Dept.
Building Maintenance		Variable	N	Hourly	6,240	6,240	
Playground Instructors		Variable	N	Hourly	19,360	19,360	
Basketball Clinic		Variable	N	Hourly	15,000	15,000	
Tennis Clinic		Variable	N	Hourly	0	0	
Youth Summer Jobs		Variable	Υ	Hourly	50,000	50,000	

TOTALS:	90,600	<u>90,600</u>	0
Previous Year Appropriation:	40.600	Diff. Prev:	50.000

DEPARTMENT: RECREATION SERVICES FY 2012

Previous Year Appropriation:

**Appropriations:** 

	Dept. Rec. 2012	Mayor Rec. 2012	Difference Mayor/ Dept.
Summary of Materials and Supplies - FY 2012 Control Account: Equipment & Supplies			
For Purchase of Gasoline, Office Supplies Equipment Lease, Cell Phone, Etc.	7,000	7,000	
Totals:	<u>7,000</u>	<u>7,000</u>	0

7,000

Diff. Prev:

0

DEPARTMENT:	RECREATION SERVICES	FY	2012	
Appropriations:		Dept. Rec. 2012	Mayor Rec. 2012	Difference Mayor/ Dept.
Control Account: Recreation Services				
Concerts, Halloween, Christmas, Fourth Summer Programs, <b>Columbus Day Para</b>		50,000	50,000	
	Totals:	50,000	50,000	0
	Previous Year Appropriation:	50,000	Diff. Prev:	0
RECREATION SERVICES - DEPARTME				
		<u>247,052</u>	<u>244,929</u>	(2,123)
PREVIOUS YEAR APP	PROPRIATION:	193,958	Diff. Prev:	50,971

	RAE GOVERNIMENT	EMP	LOYMENT S	TATUS					
			DATE					<u># OF</u>	
<u>DEPARTMENT</u>	<u>First</u>	<u>Last</u>	HIRED	<u>POSITION</u>	<u>Status</u>	<u>Time</u>	<u>Days</u>	<u>HOURS</u>	JOB STATUS
BOARD OF APPEALS BOARD OF APPEALS BOARD OF APPEALS BOARD OF APPEALS BOARD OF APPEALS BOARD OF APPEALS	BOARD OF APPEALS MICHAEL G. ALFRED JOHN HARVEY NICK STEVE	TUCKER BUCCILLI CAMMARATA CORIN D'ANGELO COLOMETO		CHAIRMAN BOARD MEMBER BOARD MEMBER BOARD MEMBER BOARD MEMBER ALTERNATE MEMBER	TERM TERM TERM TERM TERM TERM				APPOINTED APPOINTED APPOINTED APPOINTED APPOINTED APPOINTED
ASSESSORS ASSESSORS ASSESSORS ASSESSORS ASSESSORS	ASSESSORS ANDREW DANA JOHN SUSAN CATHERINE A	IOVANNA BRANGIFORTE VERRENGIA SHAFFER GRAVALLESE	05/02/02 04/10/06 05/02/02 07/27/87 10/04/90	ASSESSOR-CHAIRMAN ASSESSOR-OFFICE MANAGER ASSESSOR-DATA MANAGER SPEC ASST TO BD PRINCIPAL CLERK	P F F F	8:15-12:15	M-TH M-F	18 39 20 28 39	APPOINTED APPOINTED APPOINTED APPOINTED PROVISIONAL
AUDITING AUDITING AUDITING AUDITING	AUDITING LAURIE CHARLOTTE A KEVIN VACANT	GIARDELLA FERRANTE DACEY	01/12/00 01/10/00 08/02/04	AUDITOR/BUDGET DIRECTOR ASSISTANT AUDITOR PRINCIPAL CLERK PRINCIPAL CLERK	F F F			39 39 39 39	APPOINTED APPOINTED APPOINTED APPOINTED
CITY CLERK-PARKING	CITY CLERK ASHLEY JUNE M ROSEMARIE DEBRA D JOANNE REGINA JOHN J MARIA	MELNIK MELNIK RUGGIERO SHEEHAN GIARLA* FERRARA HENRY* ARDAGNA*	11/07/05 01/22/91 05/27/98 05/02/83 06/15/70 10/01/01 12/27/77 07/12/10	CITY CLERK ASST CITY CLERK FIRST ASST CITY CLERK ADMIN. ASSISTANT ASST CITY CLERK FIRST ASST CITY CLERK PARKING CLERK FIRST ASST CITY CLERK	F F P F F		M-F TU,W & TH	39 39 16.5 21.5 15.5 39 39 20	APPOINTED APPOINTED APPOINTED APPOINTED APPOINTED APPOINTED APPOINTED APPOINTED

EMPLOYEE NAME					<u>EMPL</u>	OYMENT S	TATUS		
DEDARTMENT	Firet	Look	DATE	DOCITION	Status	Times	Davis	# OF HOURS	IOD STATUS
<u>DEPARTMENT</u>	<u>First</u>	<u>Last</u>	HIRED	POSITION	<u>Status</u>	<u>Time</u>	<u>Days</u>	HOURS	JOB STATUS
CITY CLERK-PARKING	CITY CLERK (CONT) DENISE	<u>NUED)</u> CIPOLETTA**	07/16/01	PARKING CNTRL OFFICER	F				APPOINTED
CITY CLERK-PARKING	SONIA	LINCOLN**	12/26/02	PARKING CNTRL OFFICER	F				APPOINTED
CITY CLERK-PARKING	KAREN	BELANGER**	12/06/04	PARKING CNTRL OFFICER	F				APPOINTED
CITY CLERK-PARKING	DEREK	PARADIS*	01/20/99	PARKING CNTRL OFFICER	Р				APPOINTED
CITY CLERK-PARKING	FERARRA	DAN*	06/23/04	HEARING OFFICER	Р				APPOINTED
	* Paid from Parking I ** Paid from Parking	•							
	CITY COUNCIL								
CITY COUNCIL	CHARLES	PATCH, SR		WARD 6					ELECTED
CITY COUNCIL	JOHN	CORREGIO		AT LARGE					ELECTED
CITY COUNCIL	PATRICK	REARDON		WARD 4					ELECTED
CITY COUNCIL CITY COUNCIL	RICHARD ARTHUR	PENTA GUINASSO		WARD 1 WARD 3					ELECTED ELECTED
CITY COUNCIL	ROBERT	HAAS		AT LARGE					ELECTED
CITY COUNCIL	IRA	NOVOSELSKY		WARD 2					ELECTED
CITY COUNCIL	JOHN	POWERS		WARD 5					ELECTED
CITY COUNCIL	DANIEL	RIZZO		AT LARGE					ELECTED
CITY COUNCIL	GEORGE	ROTONDO		AT LARGE					ELECTED
CITY COUNCIL	ANTHONY	ZAMBUTO		AT LARGE					ELECTED
	DIDECTOR OF FINA	NCE/COLLECTOR /TREA	SIIDED						
COLLECTOR /TREASURER	GEORGE M	ANZUONI	03/01/04	DIRECTOR OF FINANCE	F			39	APPOINTED
			02/22/78	TREASURER	F			39	APPOINTED
			1991	COLLECTOR	F				TENURED
			1991	COLLECTOR/TREASURER	F				APPOINTED
COLLECTOR /TREASURER	RENEE	CONTE	08/03/98	ASST COLLECTOR	F F			39	APPOINTED
COLLECTOR /TREASURER COLLECTOR /TREASURER	MARGARET DANIELLE	HANEY DIRUZZA	08/23/10 01/03/11	DEPUTY COLL/CASH JR DEPUTY COLL/CASH JR	F			39 39	APPOINTED APPOINTED
COLLECTOR /TREASURER	ROBIN	ZAJACZKOWSKI	08/28/02		F			39	APPOINTED
COLLECTOR /TREASURER	LOUIS	CAVAGNARO	08/30/10	DEPUTY COLL/CASH JR	F			39	APPOINTED
COLLECTOR /TREASURER	CATHY D	BOWDEN	10/09/90	ASST TREASURER	F			39	APPOINTED
COLLECTOR /TREASURER	VACANT	1011110011		PRINCIPAL CLERK	F			39	APPOINTED
COLLECTOR /TREASURER COLLECTOR /TREASURER	RITA MICHELE	JOHNSON AUDET	06/27/05	PRINCIPAL CLERK ASST TAX TITLE CUST	F F			39 39	APPOINTED APPOINTED
GOLLEGIOR / IREASURER	IVIIUTELE	AUDEI	04/11/07	ASSI TAX TITLE CUST	Г			39	AFFUINTED

	EMPLOY	EE NAME	GENE	RAL GOVERNMENT	<u>EMPI</u>	LOYMENT ST	ATUS		
			DATE					# OF	
<u>DEPARTMENT</u>	<u>First</u>	<u>Last</u>	<u>HIRED</u>	<u>POSITION</u>	<u>Status</u>	<u>Time</u>	<u>Days</u>	<u>HOURS</u>	JOB STATUS
	CONCEDIVATION COM	MOOION							
CONSERVATION COMMISSION	CONSERVATION COMI ANDREW	DESANTIS	03/01/02	CHAIRMAN	TERM				APPOINTED
CONSERVATION COMMISSION	VINCENT	CAMMARATA	12/09/98	BOARD MEMBER	TERM				APPOINTED
CONSERVATION COMMISSION	MICHAEL	FURLONG	08/06/02	BOARD MEMBER	TERM				APPOINTED
CONSERVATION COMMISSION	JOSEPH	JAMES	03/02/00	BOARD MEMBER	TERM				APPOINTED
CONSERVATION COMMISSION	JOSEPH	LAVALLE	09/04/68	BOARD MEMBER	TERM				APPOINTED
CONSERVATION COMMISSION	ANN	RAPONI	01/01/11	BOARD MEMBER	TERM				APPOINTED
CONSERVATION COMMISSION	DONNA	DREESZEN	04/01/11	BOARD MEMBER	TERM				
	COMMISSION ON DISA	BII ITIES							
COMMISSION ON DISABILITIES	CINDY TATELMAN	<u>.51211120</u>	07/06/93	DIRECTOR					APPOINTED
	ELECTION DEPARTME								
ELECTION DEPARTMENT	DIANE R	COLELLA	01/11/01	ELECTION COMMISSIONER	F			39	APPOINTED
ELECTION DEPARTMENT	PATRICIA M	MAZZONE	03/01/72	ASSIST ELECTION COMM	F			39	APPOINTED
ELECTION DEPARTMENT	CAITLYN	WELCH	06/01/10	CLERK & TYPIST	F			39	APPOINTED
ELECTION DEPARTMENT ELECTION DEPARTMENT	JAMES E RICHARD A	DIXON SORRENTINO	01/02/93	BOARD MEMBER BOARD MEMBER	TERM TERM				APPOINTED APPOINTED
ELECTION DEPARTMENT	ROBERT N	SCRIMA	05/01/94 10/01/99	CHAIRMAN OF BOARD	TERM				APPOINTED
ELECTION DEFAITMENT	NOBERT N	SCIVINA	10/01/99	CHAIRWAN OF BOARD	ILIXIVI				AFFOINTED
	LICENSE COMMISSION	ı							
LICENSE COMMISSION	THOMAS R	HENNEBERRY	07/01/04	CHAIR PERSON /SECRETARY	TERM				APPOINTED
LICENSE COMMISSION	LINDA	GUINASSO	07/22/96	COMMISSIONER	TERM				APPOINTED
LICENSE COMMISSION	ROBERT	MARRA	02/24/00	VICE CHAIR	TERM				APPOINTED
	MANAGEMENT INFOR	MATION SYSTEM							
MANAGEMENT INF. SYSTEM	GLEN	DeROSA	02/08/99	MIS DIRECTOR	F			39	APPOINTED
	<u>MAYOR</u>								
MAYOR	THOMAS	AMBROSINO	01/01/90	MAYOR	F			39	ELECTED
MAYOR	ROBERT	FURLONG	01/18/00	MAYOR'S ADMIN ASSISTANT	P		M-TH	15	APPOINTED
MAYOR	PAT	TATA	07/01/04	MAYOR'S ADMIN ASSISTANT	P		M-TH	18.5	APPOINTED
MAYOR	IRENE	GALLAGHER	01/03/00	EXECUTIVE SECRETARY	F	0.45 5 00	M T::	39	APPOINTED
MAYOR MAYOR	ELAINE	SELVITELLA	12/27/94	SR. SECRETARY	Р	8:15-5:00	M-TH	26	APPOINTED
IVIATOR									
	<b>BENEFITS</b>								
MAYOR BENEFITS	ELAINE	FIELDING	12/27/94	BENEFITS ADMINIS	F			39	APPOINTED

EMPLOYEE NAME						Status Time Days #OF HOURS JOB STATUS  TERM APPOINTED APPOINTED ELECTED ELECTED ELECTED APPOINTED APPOINTED APPOINTED APPOINTED APPOINTED APPOINTED ELECTED ELECTED ELECTED ELECTED ELECTED APPOINTED APPOINTED ELECTED APPOINTED ELECTED ELEC			
			DATE					# OF	
<u>DEPARTMENT</u>	<u>First</u>	<u>Last</u>	<u>HIRED</u>	<u>POSITION</u>	<u>Status</u>	<u>Time</u>	<u>Days</u>	<u>HOURS</u>	JOB STATUS
	PENSION & RETIRE!	MENT							
PENSION & RETIREMENT	LAURIE	GIARDELLA		CHAIR/MEMBER	TERM				APPOINTED
PENSION & RETIREMENT	JOHN	HENRY		BOARD MEMBER					APPOINTED
PENSION & RETIREMENT	MICHAEL	CONLEY		BOARD MEMBER	TERM				ELECTED
PENSION & RETIREMENT	STEVEN	PARSONS		BOARD MEMBER	TERM				ELECTED
PENSION & RETIREMENT	DAVID	PETRILLI		BOARD MEMBER	TERM				APPOINTED
PENSION & RETIREMENT	JOYCE	GASKILL*	01/07/92	RETIREMENT BOARD ASSIST.	F				APPOINTED
PENSION & RETIREMENT	CAROLYN	RUSSO*	09/20/93	RETIREMENT BD ANALYST	F				APPOINTED
	* Paid from Retireme	nt System							
	PLANNING & COMM	UNITY DEVELOPMENT							
P & COMMUNITY DEVELOPMEN	NT FRANK	STRINGI*	08/01/77	CITY PLANNER				39	APPOINTED
P & COMMUNITY DEVELOPMEN	NT WILLIAM	ASH**	12/01/77	DEPUTY DIRECTOR				39	APPOINTED
P & COMMUNITY DEVELOPMEN		CHERIAN*	10/01/86	PROJECT ENGINEER	•				
P & COMMUNITY DEVELOPMEN		SIGNORE**	02/01/78	ASST DIR FOR HOUSING	•				
P & COMMUNITY DEVELOPMEN		SQUIBB**	10/09/78	HOUSING INTAKE OFFICER					
P & COMMUNITY DEVELOPMEN		BLACKFORD**	02/14/11	GRANT MANAGER	· ·				
P & COMMUNITY DEVELOPMEN		M-IZENINIA	00/00/00	CONSULTING PROJ. ENGINEER	F			39	APPOINTED
PLANNING BOARD	EUGENE LOUIS	McKENNA	03/26/98	CHAIRMAN BOARD MEMBER	TEDM				
PLANNING BOARD PLANNING BOARD	JOHN	CIARLONE DeSIMONE	02/17/06 07/01/04	BOARD MEMBER					ADDOINTED
PLANNING BOARD	VACANT	DESIMONE	07/01/04	BOARD MEMBER					
PLANNING BOARD	JAMES	GIOVANNI	01/06/09	BOARD MEMBER	TERM				APPOINTED
PLANNING BOARD	SIMON	MURRAY	01/06/08	BOARD MEMBER	TERM				APPOINTED
PLANNING BOARD	PAUL	MAZZONE	07/01/04	BOARD MEMBER	TERM				APPOINTED
PLANNING BOARD	ANGELO	TODISCO	04/26/89	BOARD MEMBER	TERM				APPOINTED
PLANNING BOARD	HENRY	TUFO	08/13/02	BOARD MEMBER	TERM				APPOINTED
	* Partial Funding by G ** Full Funding by Gra								
	<u>PURCHASING</u>								
PURCHASING	MARIE E	ZELANDI	11/01/83	PURCHASING AGENT	F			39	APPOINTED
PURCHASING	MICHAEL	PICCARDI	12/05/05	CLERK TYPIST	F			39	APPOINTED
	SOLICITOR								
SOLICITOR	PAUL	CAPIZZI	05/08/01	CITY SOLICITOR	F			39	APPOINTED
SOLICITOR	DANIEL	DOHERTY	11/13/06	1ST ASST. CITY SOLICITOR	F			39	APPOINTED
SOLICITOR	CHERYL	LEON	10/16/07	PRIN. CLERK/PARALEGAL	F			35	APPOINTED
SOLICITOR	JOSEPHINE	GRENGA	08/16/93	PRINCIPAL CLERK	F			35	APPOINTED

	<u>EMPLO</u>	YEE NAME		EMPLOYMENT STATUS					
			DATE					# OF	
<u>DEPARTMENT</u>	<u>First</u>	<u>Last</u>	<u>HIRED</u>	<u>POSITION</u>	<u>Status</u>	<u>Time</u>	<u>Days</u>	<u>HOURS</u>	JOB STATUS
	FIRE DEPARTMENT								
FIRE DEPARTMENT	EUGENE	DOHERTY	06/26/77	CHIEF	F				CIVIL SERVICE
FIRE DEPARTMENT	ROBERT	EYDENBERG	08/03/69	SR DEPUTY CHIEF	F				CIVIL SERVICE
FIRE DEPARTMENT	CHRISTOPHER	BRIGHT	02/16/86	DEPUTY CHIEF	F				CIVIL SERVICE
FIRE DEPARTMENT	MICHAEL	CONLEY	10/31/82	DEPUTY CHIEF	F				CIVIL SERVICE
FIRE DEPARTMENT	JAMES	CULLEN	04/04/99	DEPUTY CHIEF	F				CIVIL SERVICE
FIRE DEPARTMENT	STEPHEN	DeLENA	06/03/79	DEPUTY CHIEF	F				CIVIL SERVICE
FIRE DEPARTMENT	ROBERT	MORRISSEY	10/31/82	DEPUTY CHIEF	F				CIVIL SERVICE
FIRE DEPARTMENT	ROBERT	DiSALVO	10/31/82	CAPTAIN	F				CIVIL SERVICE
FIRE DEPARTMENT	STEVEN	FERRANTE	02/16/86	CAPTAIN	F				CIVIL SERVICE
FIRE DEPARTMENT	JOHN	FLEMING	11/19/95	CAPTAIN	F				CIVIL SERVICE
FIRE DEPARTMENT	ANTHONY	GIAMPIETRO	04/04/99	CAPTAIN	F				CIVIL SERVICE
FIRE DEPARTMENT	EUGENE	GUINASSO	11/13/94	CAPTAIN	F				CIVIL SERVICE
FIRE DEPARTMENT	VINCENT	JESORALDO	10/16/86	CAPTAIN	F				CIVIL SERVICE
FIRE DEPARTMENT	DOMENIC	LASALA	11/20/83	CAPTAIN	F				CIVIL SERVICE
FIRE DEPARTMENT	GERALD	PICARIELLO		CAPTAIN	F				CIVIL SERVICE
FIRE DEPARTMENT	THOMAS	PRIZIO	01/10/88	CAPTAIN	F				CIVIL SERVICE
FIRE DEPARTMENT	GLEN	RICH		CAPTAIN	F				CIVIL SERVICE
FIRE DEPARTMENT	DAVID	ROSSETTI	12/06/81	CAPTAIN	F				CIVIL SERVICE
FIRE DEPARTMENT	THOMAS	TODISCO	11/13/94	CAPTAIN	F				CIVIL SERVICE
FIRE DEPARTMENT	MICHAEL	VIVIANO		CAPTAIN	F				CIVIL SERVICE
FIRE DEPARTMENT	MICHAEL	BOWDEN		LIEUTENANT	F				CIVIL SERVICE
FIRE DEPARTMENT	JAMES	CARAMELLO		LIEUTENANT	F				CIVIL SERVICE
FIRE DEPARTMENT	JOHN	CAREY	11/13/94	LIEUTENANT	F				CIVIL SERVICE
FIRE DEPARTMENT	EDWARD	CATALDO	09/07/80	LIEUTENANT	F				CIVIL SERVICE
FIRE DEPARTMENT	PAUL	CHEEVER	08/02/04	LIEUTENANT	F				CIVIL SERVICE
FIRE DEPARTMENT	FRANK	FERRANTE		LIEUTENANT	F				CIVIL SERVICE
FIRE DEPARTMENT	JOHN	FINN		LIEUTENANT	F				CIVIL SERVICE
FIRE DEPARTMENT	ROBERT	FORTUNA		LIEUTENANT	F				CIVIL SERVICE
FIRE DEPARTMENT	GUY	LANDRY		LIEUTENANT	F				CIVIL SERVICE
FIRE DEPARTMENT	JOSEPH	LAURANO		LIEUTENANT	F				CIVIL SERVICE
FIRE DEPARTMENT	RICHARD	LAURANO		LIEUTENANT	F				CIVIL SERVICE
FIRE DEPARTMENT	SEAN	MANION		LIEUTENANT	, F				CIVIL SERVICE
FIRE DEPARTMENT	PETER	NAPOLITANO		LIEUTENANT	F				CIVIL SERVICE
FIRE DEPARTMENT	JOSEPH	PLACET		LIEUTENANT	F				CIVIL SERVICE
	DENNIS	RUSSO		LIEUTENANT	F				CIVIL SERVICE
FIRE DEPARTMENT	HENRY	SELVITELLA		LIEUTENANT	F F				CIVIL SERVICE
FIRE DEPARTMENT FIRE DEPARTMENT					F				CIVIL SERVICE
	PAUL	SUTTON			F				
FIRE DEPARTMENT	STEVE	PARSONS		LIEUTENANT					CIVIL SERVICE
FIRE DEPARTMENT	COREY	ROBSON	08/02/04	LIEUTENANT	F				CIVIL SERVICE
FIRE DEPARTMENT	MICHAEL	AMATO		FIRE FIGHTER	F				CIVIL SERVICE
FIRE DEPARTMENT	FRANK	BARRY	04/04/99	FIRE FIGHTER	F F				CIVIL SERVICE
FIRE DEPARTMENT	DENNIS	BOWEN	01/10/82	FIRE FIGHTER	۲				CIVIL SERVICE

	EMPLO	KAL GOVERNIVIEN I	EMPLOYMENT STATUS  # OF  Status Time Days HOURS JOB STATUS  F CIVIL SERVICE						
			DATE						
<u>DEPARTMENT</u>	<u>First</u>	<u>Last</u>	<u>HIRED</u>	<u>POSITION</u>	<u>Status</u>	<u>Time</u>	<u>Days</u>	<u>HOURS</u>	JOB STATUS
FIRE DEPARTMENT	WILLIAM	BROWN	08/10/05	FIRE FIGHTER					CIVIL SERVICE
FIRE DEPARTMENT	SEAN	BRUNO	08/02/04	FIRE FIGHTER					CIVIL SERVICE
FIRE DEPARTMENT	PAUL	CALSIMITTO		FIRE FIGHTER					CIVIL SERVICE
FIRE DEPARTMENT	DAVID	CARIFIO		FIRE FIGHTER					CIVIL SERVICE
FIRE DEPARTMENT	JOHN	CARROLL	02/16/86	FIRE FIGHTER					
FIRE DEPARTMENT	RICHARD	CLARKE	02/16/86	FIRE FIGHTER					CIVIL SERVICE
FIRE DEPARTMENT	RICHARD	COPPOLA	10/16/86	FIRE FIGHTER					
FIRE DEPARTMENT	CHARLES	DELGRECO	08/02/04	FIRE FIGHTER					
FIRE DEPARTMENT	ROBERT	DEMAURO		FIRE FIGHTER					
FIRE DEPARTMENT	DWAYNE	DeSISTO		FIRE FIGHTER	F				CIVIL SERVICE
FIRE DEPARTMENT	MICHAEL	DICARLO, JR		FIRE FIGHTER	F				CIVIL SERVICE
FIRE DEPARTMENT	ANTHONY	DiGIOVANNI		FIRE FIGHTER	F				CIVIL SERVICE
FIRE DEPARTMENT	ROBERT	DiPASQUALE		FIRE FIGHTER	F				CIVIL SERVICE
FIRE DEPARTMENT	BRIAN	DOHERTY		FIRE FIGHTER	F				CIVIL SERVICE
FIRE DEPARTMENT	KEVIN	DOHERTY		FIRE FIGHTER	F				CIVIL SERVICE
FIRE DEPARTMENT	PAUL	DUNCAN	12/06/81	FIRE FIGHTER	F				CIVIL SERVICE
FIRE DEPARTMENT	STANLEY	FERRAGAMO	11/13/94	FIRE FIGHTER	F				CIVIL SERVICE
FIRE DEPARTMENT	LAWRENCE	FLOYD		FIRE FIGHTER	F				CIVIL SERVICE
FIRE DEPARTMENT	CHARLES	FUSCO	08/02/04	FIRE FIGHTER	F				CIVIL SERVICE
FIRE DEPARTMENT	JOHN	GARBARINO		FIRE FIGHTER	F				CIVIL SERVICE
FIRE DEPARTMENT	RONALD	GAUDETTE		FIRE FIGHTER	F				CIVIL SERVICE
FIRE DEPARTMENT	JOSEPH	GAZZA		FIRE FIGHTER	F				CIVIL SERVICE
FIRE DEPARTMENT	JOSEPH	GIANNINO		FIRE FIGHTER	F				CIVIL SERVICE
FIRE DEPARTMENT	JOSEPH	GUARNERA		FIRE FIGHTER	F				CIVIL SERVICE
FIRE DEPARTMENT	ROBERT	HOLLAND		FIRE FIGHTER	F				CIVIL SERVICE
FIRE DEPARTMENT	CARL	HOLMBERG	02/11/01	FIRE FIGHTER	F				CIVIL SERVICE
FIRE DEPARTMENT	LOUIS	IOVINE		FIRE FIGHTER	F				CIVIL SERVICE
FIRE DEPARTMENT	BARRY	JOHNSON		FIRE FIGHTER	F				CIVIL SERVICE
FIRE DEPARTMENT	CHRISTOPHER	KELLEY		FIRE FIGHTER	F				CIVIL SERVICE
FIRE DEPARTMENT	ERIN	LEARY		FIRE FIGHTER	F				CIVIL SERVICE
FIRE DEPARTMENT	NATHANIEL	MANIFF		FIRE FIGHTER	F				CIVIL SERVICE
FIRE DEPARTMENT	KENNETH	McDONALD		FIRE FIGHTER	F				CIVIL SERVICE
FIRE DEPARTMENT	PAUL	MCINNIS		FIRE FIGHTER	F				CIVIL SERVICE
FIRE DEPARTMENT	PETER	McLAUGHLIN		FIRE FIGHTER	F				CIVIL SERVICE
FIRE DEPARTMENT	CHRISTOPHER	MIRASOLO		FIRE FIGHTER	F				CIVIL SERVICE
FIRE DEPARTMENT	MICHAEL	MURPHY		FIRE FIGHTER	F F				CIVIL SERVICE
FIRE DEPARTMENT	KEVIN	O'HARA	08/02/04	FIRE FIGHTER					CIVIL SERVICE
FIRE DEPARTMENT	WILLIAM	PETRILLI		FIRE FIGHTER	F F				CIVIL SERVICE
FIRE DEPARTMENT	EDWARD	RUSSELL		FIRE FIGHTER	F				CIVIL SERVICE
FIRE DEPARTMENT	ROGER	SARCIA		FIRE FIGHTER	F				CIVIL SERVICE
FIRE DEPARTMENT	VIRGINIA	SEGEE	10/01/01	FIRE FIGHTER	F				CIVIL SERVICE
FIRE DEPARTMENT	JOHN CHARLES	SERINO	08/02/04 08/02/04	FIRE FIGHTER	F				CIVIL SERVICE
FIRE DEPARTMENT	CHARLES	SMITH		FIRE FIGHTER	F				CIVIL SERVICE
FIRE DEPARTMENT	JOSEPH	SPALLONE	10/16/86	FIRE FIGHTER	r				CIVIL SERVICE

	EM	TO TENTIMENT	EMDI	OYMENT ST	ATHE				
	<u>LIV</u>	IPLOYEE NAME	DATE		LIVIFL	OTWILINT ST	AIUS	# OF	
<u>DEPARTMENT</u>	<u>First</u>	<u>Last</u>	HIRED	<u>POSITION</u>	<u>Status</u>	<u>Time</u>	<u>Days</u>	HOURS	JOB STATUS
FIRE DEPARTMENT	EDWARD	STERITI	06/01/97	FIRE FIGHTER	F				CIVIL SERVICE
FIRE DEPARTMENT	FRANK	TRICHILLO	09/16/05	FIRE FIGHTER	F				CIVIL SERVICE
FIRE DEPARTMENT	ANTHONY	VINCIARELLI, JR	10/16/86	FIRE FIGHTER	F				CIVIL SERVICE
FIRE DEPARTMENT	MARK	WOLFGANG	08/02/04	FIRE FIGHTER	F				CIVIL SERVICE
FIRE DEPARTMENT	VACANT			FIRE FIGHTER	F				CIVIL SERVICE
FIRE DEPARTMENT	VACANT			FIRE FIGHTER	F				CIVIL SERVICE
FIRE DEPARTMENT - Civ	PAUL	BRIGHT	08/08/00	CALL TAKER	Р				APPOINTED
FIRE DEPARTMENT - Civ	JILL	CYR	05/04/99	CALL TAKER	F				APPOINTED
FIRE DEPARTMENT - Civ	LISA	DIBATTISTA	12/23/06	CALL TAKER	Р				APPOINTED
FIRE DEPARTMENT - Civ	WARREN	MYERS	07/01/97	CALL TAKER	F				APPOINTED
FIRE DEPARTMENT - Civ	LAUREN	O'HARA	03/03/07	CALL TAKER	Р				APPOINTED
FIRE DEPARTMENT - Civ	PAULA	SARCIA	03/19/97	CALL TAKER	F				APPOINTED
FIRE DEPARTMENT - Civ	LAURINE	YANDOLI	02/02/00	CALL TAKER	Р				APPOINTED

GENERAL GOVERNMEN I  EMPLOYEE NAME  EMPLOYEE NAME  EMPLOYMENT STATUS									
	<u>LIMI LOT</u>	<u>LL NAML</u>	DATE		<u>LIVII L</u>	OTMENT O	17100	# OF	
<u>DEPARTMENT</u>	<u>First</u>	<u>Last</u>	HIRED	POSITION	<u>Status</u>	<u>Time</u>	Days	HOURS	JOB STATUS
	POLICE DEPARTMENT	<del></del>							
POLICE DEPARTMENT	TERENCE	REARDON	04/14/86	CHIEF OF POLICE	F				CIVIL SERVICE
POLICE DEPARTMENT	MICHAEL	MURPHY	12/07/86	CAPTAIN - EXECUTIVE OFFICER	F				CIVIL SERVICE
POLICE DEPARTMENT	WILLIAM	GANNON	05/14/78	SR CAPTAIN	F				CIVIL SERVICE
POLICE DEPARTMENT	JAMES	GUIDO	12/07/86		F				CIVIL SERVICE
POLICE DEPARTMENT	DENNIS	COLLYER			F				CIVIL SERVICE
POLICE DEPARTMENT	JOHN	AZZARI			F				CIVIL SERVICE
POLICE DEPARTMENT	CARL	BORGIOLI	06/20/76	LIEUTENANT	F				CIVIL SERVICE
POLICE DEPARTMENT	JOSEPH	CAFARELLI	02/10/91	LIEUTENANT	F				CIVIL SERVICE
POLICE DEPARTMENT	DAVID	CALLAHAN	02/10/91	LIEUTENANT	F				CIVIL SERVICE
POLICE DEPARTMENT	STEVEN	FORD	11/06/88	LIEUTENANT	F				CIVIL SERVICE
POLICE DEPARTMENT	JEREMIAH	GOODWIN	10/15/89	LIEUTENANT	F				CIVIL SERVICE
POLICE DEPARTMENT	JOHN	GOODWIN	04/26/95	LIEUTENANT	F				CIVIL SERVICE
POLICE DEPARTMENT	MICHAEL	MCLAUGHLIN	04/14/86	LIEUTENANT	F				CIVIL SERVICE
POLICE DEPARTMENT	KEVIN	MILLERICK	04/14/86	LIEUTENANT	F				CIVIL SERVICE
POLICE DEPARTMENT	SEAN	RANDALL	02/10/91	LIEUTENANT	F				CIVIL SERVICE
POLICE DEPARTMENT	CARL	RUGGIERO	03/15/87	LIEUTENANT	F				CIVIL SERVICE
POLICE DEPARTMENT	MICHELLE	MANGINO	06/26/94	LIEUTENANT	F				CIVIL SERVICE
POLICE DEPARTMENT	JOHN	BURKE*	04/03/96	SERGEANT	F				CIVIL SERVICE
POLICE DEPARTMENT	PATRICIA	CAREY	06/16/94	SERGEANT	F				CIVIL SERVICE
POLICE DEPARTMENT	BRIAN	CHAPMAN	04/26/95	SERGEANT	F				CIVIL SERVICE
POLICE DEPARTMENT	CHRISTOPHER	GIANNINO		SERGEANT	F				CIVIL SERVICE
POLICE DEPARTMENT	KEVIN	COLANNINO		SERGEANT	F				CIVIL SERVICE
POLICE DEPARTMENT	JEFFREY	GRAFF	04/10/94	SERGEANT	F				CIVIL SERVICE
POLICE DEPARTMENT	JEFFREY	LANGONE	05/19/97		F				CIVIL SERVICE
POLICE DEPARTMENT	GLENN	MALLEY	05/21/95	SERGEANT	F				CIVIL SERVICE
POLICE DEPARTMENT	THOMAS	MALONE	02/19/95		F				CIVIL SERVICE
POLICE DEPARTMENT	CHARLES	CALLAHAN		SERGEANT	F				CIVIL SERVICE
POLICE DEPARTMENT	JOSEPH	MEOLI		SERGEANT	F				CIVIL SERVICE
POLICE DEPARTMENT	THEODORE	MICHALSKI	02/10/91		F				CIVIL SERVICE
POLICE DEPARTMENT	JOHN	NELSON		SERGEANT	F				CIVIL SERVICE
POLICE DEPARTMENT	AMY	O'HARA	06/26/94	SERGEANT	F				CIVIL SERVICE
POLICE DEPARTMENT	JAMES	PICARDI	02/10/91		F				CIVIL SERVICE
POLICE DEPARTMENT	STEVEN	PISANO		SERGEANT	F				CIVIL SERVICE
POLICE DEPARTMENT	DAVID	PRESSLEY		SERGEANT	F				CIVIL SERVICE
POLICE DEPARTMENT	MARK	BIRRITTERI	01/31/07	PATROL OFFICER	F				CIVIL SERVICE
POLICE DEPARTMENT	KENNETH	BRUKER	02/19/95	PATROL OFFICER	F				CIVIL SERVICE
POLICE DEPARTMENT	STACEY	BRUZZESE	04/04/04	PATROL OFFICER	F				CIVIL SERVICE
POLICE DEPARTMENT	RENEE	BUSHEME	07/14/04	PATROL OFFICER	F F				CIVIL SERVICE
POLICE DEPARTMENT	JOHN	CANNON	05/11/93		F F				CIVIL SERVICE
POLICE DEPARTMENT	JOHN DAVID	CARAMANICA	05/19/97	PATROL OFFICER	F				CIVIL SERVICE
POLICE DEPARTMENT		CARAMANICA	03/04/02	PATROL OFFICER	F				CIVIL SERVICE CIVIL SERVICE
POLICE DEPARTMENT POLICE DEPARTMENT	JOHN PAUL	CHANN CIAMPOLI	01/01/96	PATROL OFFICER PATROL OFFICER	F				CIVIL SERVICE
FOLIGE DEPARTIMENT	FAUL	CIAWIPULI	04/14/86	FAIROL OFFICER	Г				CIVIL SERVICE

	FMPI O	YEE NAME	GENE	RAL GOVERNMENT	FMPI	OYMENT S	TATUS		
	<u> </u>	TEE TO WILL	DATE		<u> </u>	.OTIMEITT O	17(100	# OF	
<u>DEPARTMENT</u>	<u>First</u>	<u>Last</u>	HIRED	<u>POSITION</u>	<u>Status</u>	<u>Time</u>	<u>Days</u>	HOURS	JOB STATUS
POLICE DEPARTMENT	JOSEPH	COVINO	01/31/05	PATROL OFFICER	F				CIVIL SERVICE
POLICE DEPARTMENT	PAUL	CREVOISERAT	02/10/91	PATROL OFFICER	F				CIVIL SERVICE
POLICE DEPARTMENT	PATRICK	DUSSEAULT	01/31/05	PATROL OFFICER	F				CIVIL SERVICE
POLICE DEPARTMENT	MICHAEL	DELLORUSSO	05/19/97	PATROL OFFICER	F				CIVIL SERVICE
POLICE DEPARTMENT	MARK	DESIMONE	11/13/03	PATROL OFFICER	F				CIVIL SERVICE
POLICE DEPARTMENT	JOSEPH	DELEO	06/04/07	PATROL OFFICER	F				CIVIL SERVICE
POLICE DEPARTMENT	MARTIN	DiLIEGRO	05/19/97	PATROL OFFICER	F				CIVIL SERVICE
POLICE DEPARTMENT	RALPH	DiPASQUALE	07/22/79	PATROL OFFICER	F				CIVIL SERVICE
POLICE DEPARTMENT	JOSEPH	DUCA	01/31/05	PATROL OFFICER	F				CIVIL SERVICE
POLICE DEPARTMENT	EDWARD	FLOOD	05/19/97	PATROL OFFICER	F				CIVIL SERVICE
POLICE DEPARTMENT	JOHN	GAGLIARDI	05/19/97	PATROL OFFICER	F				CIVIL SERVICE
POLICE DEPARTMENT	JON-RICHARD	GIBSON	07/14/04	PATROL OFFICER	F				CIVIL SERVICE
POLICE DEPARTMENT	PATRICK	HARTIGAN	02/10/91	PATROL OFFICER	F				CIVIL SERVICE
POLICE DEPARTMENT	ROBERT	IMPEMBA	01/31/05	PATROL OFFICER	F				CIVIL SERVICE
POLICE DEPARTMENT	JOSEPH	INTERNICOLA	04/04/04	PATROL OFFICER	F				CIVIL SERVICE
POLICE DEPARTMENT	DARYLE	LAMONICA	03/04/02		F				CIVIL SERVICE
POLICE DEPARTMENT	LOUIS	LAROSA	03/04/02		F				CIVIL SERVICE
POLICE DEPARTMENT	ANDREW	LAURIA	12/07/86	PATROL OFFICER	F				CIVIL SERVICE
POLICE DEPARTMENT	MARIA	LAVITA	04/03/96	PATROL OFFICER	F				CIVIL SERVICE
POLICE DEPARTMENT	ANGEL	LOPEZ	11/01/10	PATROL OFFICER	F				CIVIL SERVICE
POLICE DEPARTMENT	PAUL	LUCERO	04/03/96	PATROL OFFICER	F				CIVIL SERVICE
POLICE DEPARTMENT	LEO	MACASKILL	02/19/95	PATROL OFFICER	F				CIVIL SERVICE
POLICE DEPARTMENT	JULIANN	MALVAROSA	04/03/96	PATROL OFFICER	F				CIVIL SERVICE
POLICE DEPARTMENT	RAYMOND	MANIFF	07/22/79	PATROL OFFICER	F				CIVIL SERVICE
POLICE DEPARTMENT	FRANCO	MANNARA	04/03/96	PATROL OFFICER	F				CIVIL SERVICE
POLICE DEPARTMENT	MICHAEL	MASON	12/05/93	PATROL OFFICER	F				CIVIL SERVICE
POLICE DEPARTMENT	COREY	McCORMACK	02/19/95	PATROL OFFICER	F				CIVIL SERVICE
POLICE DEPARTMENT	MICHAEL	MULLEN	07/14/04	PATROL OFFICER	F				CIVIL SERVICE
POLICE DEPARTMENT	VINCENT	PALUMBO	11/20/83	PATROL OFFICER	F F				CIVIL SERVICE
POLICE DEPARTMENT	MICHAEL	PROCHILO	11/27/06	PATROL OFFICER	F F				CIVIL SERVICE
POLICE DEPARTMENT	TODD	RANDALL	05/19/97		F F				CIVIL SERVICE
POLICE DEPARTMENT	JOSEPH	RIZZUTI	04/10/94	PATROL OFFICER	F F				CIVIL SERVICE
POLICE DEPARTMENT	LYNN	ROMBOLI	09/24/95	PATROL OFFICER	F F				CIVIL SERVICE
POLICE DEPARTMENT	JAMES	ROSE	01/02/04	PATROL OFFICER	F F				CIVIL SERVICE
POLICE DEPARTMENT POLICE DEPARTMENT	CHARLES GERARD	SAINDON SALVATI	11/01/10 05/21/95	PATROL OFFICER PATROL OFFICER	r F				CIVIL SERVICE CIVIL SERVICE
POLICE DEPARTMENT POLICE DEPARTMENT	RICHARD	SERINO	05/21/95	PATROL OFFICER PATROL OFFICER	F				CIVIL SERVICE
					F				
POLICE DEPARTMENT POLICE DEPARTMENT	JOSEPH WILLIAM	SINGER SOTO	10/11/06 01/31/05	PATROL OFFICER PATROL OFFICER	r F				CIVIL SERVICE CIVIL SERVICE
POLICE DEPARTMENT	GREGORY	TAMMARO	12/05/93	PATROL OFFICER	F				CIVIL SERVICE
POLICE DEPARTMENT	DAVID	WILSON*	04/26/95	PATROL OFFICER PATROL OFFICER	F F				CIVIL SERVICE
POLICE DEPARTMENT POLICE DEPARTMENT	DOUGLAS	ZINGALI	04/26/95	PATROL OFFICER PATROL OFFICER	F F				CIVIL SERVICE
POLICE DEPARTMENT	MICHAEL	TROVATO	05/19/97	PATROL OFFICER PATROL OFFICER	F F				CIVIL SERVICE
POLICE DEPARTMENT - CIV	ROBERT J	CAMPBELL		CALL TAKER	F F			40	APPOINTED
FOLIGE DEPARTIMENT - CIV	NODEKI J	CAIVIPDELL	11/27/94	CALL TAKEK	Г			40	APPOINTED

EMPLOYEE NAME				EMPLOYMENT STATUS					
			DATE					# OF	
<u>DEPARTMENT</u>	<u>First</u>	<u>Last</u>	<u>HIRED</u>	<u>POSITION</u>	<u>Status</u>	<u>Time</u>	<u>Days</u>	<u>HOURS</u>	JOB STATUS
POLICE DEPARTMENT - CIV	PATRICIA	CIULLA	05/20/01	CALL TAKER	F			40	APPOINTED
POLICE DEPARTMENT - CIV	RONALD	BALDASSARI	09/24/08	CALL TAKER	PT			16	APPOINTED
POLICE DEPARTMENT - CIV	JENNIFER	POMER	10/20/08	CALL TAKER	F			40	APPOINTED
POLICE DEPARTMENT - CIV	PATRICK	FAMOLARE	01/29/10	CALL TAKER	F			40	APPOINTED
POLICE DEPARTMENT - CIV	RYAN	RIZZO	08/03/09	CALL TAKER	PT			8	APPOINTED
POLICE DEPARTMENT - CIV	CHRISTOPHER	STEWART	05/20/01	CALL TAKER	F			40	APPOINTED
POLICE DEPARTMENT - CIV	ROBERT	STOTT	05/01/99	CALL TAKER	PT			8	APPOINTED
POLICE DEPARTMENT - CIV	KATHLEEN	CALLAHAN	12/23/10	GRANT ADMINISTRATOR	PT			20	APPOINTED
POLICE DEPARTMENT - CIV	KAROL	MONSALVE	03/20/06	ADMINISTRATIVE ASSISTANT	F			39	APPOINTED
POLICE DEPARTMENT - CIV	GLADYS	AGNETA**	11/01/07	DOMESTIC ADVOCATE GRANT	PT			20	APPOINTED
POLICE DEPARTMENT - CIV	LEE	NUGENT	10/27/96	DOMESTIC VIOLENCE ADVOCATE	F			39	APPOINTED
POLICE DEPARTMENT - CIV	ANTHONY	MASIELLO	10/16/89	ANIMAL CONTROL	F			39	APPOINTED
POLICE DEPARTMENT - CIV	JOSEPH	DEFEO	12/18/03	MECHANIC	F			40	APPOINTED
POLICE DEPARTMENT - CIV	DENISE	PAPASODORA	09/22/08	NIBRES TECH	F			39	APPOINTED
POLICE DEPARTMENT - CIV	LINDA	DECRISTOFORO	10/14/85	NIBRES TECH	F			39	APPOINTED

<sup>\*</sup>Full Funding School Appropriation
\*\*Full Grant Funding through Sept 11, 2011

	EMPLOYEE NAME EMPLOYMENT STATUS								
			DATE					# OF	
<u>DEPARTMENT</u>	<u>First</u>	<u>Last</u>	<u>HIRED</u>	<u>POSITION</u>	<u>Status</u>	<u>Time</u>	<u>Days</u>	<u>HOURS</u>	JOB STATUS
	<b>INSPECTIONAL SERV</b>	ICES - BUILDING DIVISION	<u>NC</u>						
BUILDING DEPARTMENT	BENJAMIN	DECHRISTOFORO	11/06/00	BUILDING INSPECTOR	F			39	APPOINTED
BUILDING DEPARTMENT	AL	TALARICO	09/27/04	CHIEF BUILDING INSPECTOR	F			35	PROVISIONAL
BUILDING DEPARTMENT	RICHARD	DICKS	01/24/00	LOCAL BUILDING INSPECTOR	Р		W-F	21.5	PROVISIONAL
BUILDING DEPARTMENT	FRANK	SCLAFANI*	01/06/03	CODE ENFRC /SANITARY INSPECTOR	Р		M-F	20	PROVISIONAL
BUILDING DEPARTMENT	DEMARCO	PASQUALE*	07/12/00	LOCAL BUILDING INSPECTOR	Р			12	PROVISIONAL
BUILDING DEPARTMENT	MARK	LOCKE	07/12/04	ACTING PLUMBING INSPECTOR	Р			39	PROVISIONAL
BUILDING DEPARTMENT	VALARIE	MOSCONE	05/01/06	PRINCIPAL CLERK	F			39	PROVISIONAL
	*Full Funding by Inspec	tional Service Receipts	N						
HEALTH DEPARTMENT	NICHOLAS	CATINAZZO	02/28/00	DIRECTOR OF INPESPECTIONAL SERVICES	F			39	PROVISIONAL
HEALTH DEPARTMENT	ANTHONY	D'AGOSTA	08/01/96	CHIEF HEALTH INSPECTOR	F			39	PROVISIONAL
HEALTH DEPARTMENT	JOHN	FERRARA	07/05/00	CODE ENFRC /SANITARY INSPECTOR	F			39	PROVISIONAL
HEALTH DEPARTMENT	ROBERT	TENAGLIA	08/09/04	FOOD INSPECTOR	F			39	PROVISIONAL
HEALTH DEPARTMENT	NOREEN	CRISTIANO	03/02/87	PRINCIPAL CLERK	F			39	PROVISIONAL
HEALTH DEPARTMENT	CAROL	DONOVAN	03/12/04	NURSE	Р			30	PROVISIONAL
HEALTH DEPARTMENT	ERIC	WEIL MD	07/27/99	CHAIRMAN OF BOARD	Р				APPOINTED
HEALTH DEPARTMENT	JOHN	BENECCHI DMD	03/26/92	BOARD MEMBER	Р				APPOINTED
HEALTH DEPARTMENT	KIM	HANTON	11/30/10	BOARD MEMBER	Р				APPOINTED
WEIGHTS & MEASURES	INSPECTIONAL SERV	ICES - WEIGHTS & MEA	SURES DIVI 01/03/80	<u>SION</u> SEALER OF WTS & MEASURES	Р			20	CIVIL SERVICE
WEIGHTS & MEASURES	SCOTT	CAPOBIANCO	10/09/86	SEALER'S HELPER	F			39	APPOINTED

EMPLOYEE NAME			RAL GOVERNMENT	EMPLOYMENT STATUS					
	<del></del>		DATE					# OF	
<b>DEPARTMENT</b>	<u>First</u>	<u>Last</u>	HIRED	<u>POSITION</u>	<u>Status</u>	<u>Time</u>	<u>Days</u>	HOURS	JOB STATUS
	DPW-ADMINISTRAT	IVE							
DPW-ADMINISTRATIVE	DONALD	GOODWIN	01/13/00	SUPER PARKS MAINTENANCE DIRECTOR	F			40	APPOINTED
DPW-ADMINISTRATIVE	PAULA	MARTIN	08/01/94	ADMINISTRATIVE ASSISTANT	F			40	CIVIL SERVICE
	DPW-LABORERS								
DPW-LABORERS	PAUL	ARGENZIO	09/02/80	GENERAL FOREMAN	F			40	CIVIL SERVICE
DPW-LABORERS	JOSEPH	HICKEY	09/16/85	SUPERVISOR	F			40	CIVIL SERVICE
DPW-LABORERS	MICHAEL	CECERE	11/03/86		F			40	CIVIL SERVICE
DPW-LABORERS	JAY	D'AMBROSIO	09/22/86	SUPERVISOR	F			40	CIVIL SERVICE
DPW-LABORERS	JOSEPH	DeMATTIO	04/04/88	WORKING FOREMAN	F			40	CIVIL SERVICE
DPW-LABORERS	PAUL	LAVERY	12/10/01	WORKING FOREMAN	F			40	CIVIL SERVICE
DPW-LABORERS	RAYMOND	ADREANI	04/18/95	SIGN FOREMAN	F			40	CIVIL SERVICE
DPW-LABORERS	MARTIN	GONYA	12/09/02	CRAFTSMAN	F			40	CIVIL SERVICE
DPW-LABORERS	ANTHONY	DEANGELIS	12/09/02	CRAFTSMAN	F			40	CIVIL SERVICE
DPW-LABORERS	THOMAS	FEELEY	09/22/86	CRAFTSMAN	F			40	CIVIL SERVICE
DPW-LABORERS	ANGELO	VERDURA	08/16/96	WORKING FOREMAN	F			40	CIVIL SERVICE
	DPW-JANITORIAL								
DPW-JANITORIAL	ROBERT	ROTONDO	02/04/85	SUPERVISOR	F			40	CIVIL SERVICE
DPW-JANITORIAL	GARY	CIOFFI	11/10/92		F			40	CIVIL SERVICE
DPW-JANITORIAL	KENNETH	PRESSLEY	10/25/04	CRAFTSMAN	F			40	CIVIL SERVICE
DPW-JANITORIAL	SARRO	RICHARD	01/01/96	CRAFTSMAN	F			40	CIVIL SERVICE
	DPW-PARKS DIVISION	ON							
	DPW-PARKS DIVISION	<u>ON</u>							
DPW-PARKS DIVISION	RICHARD	SPOSITO	05/23/83	ACTING SUPERVISOR	F			40	CIVIL SERVICE
		R BILLING DIVISION			_				
DPW-BILLING DIVISION	MARY JOAN	CHAET	12/19/88	ASSISTANT DIRECTOR W&S BILLING	F			39	CIVIL SERVICE
DPW-BILLING DIVISION	FRED	DANDROW	03/07/86	SUPERVISOR	F			40	CIVIL SERVICE
DPW-BILLING DIVISION	JOHN	MANISCALCO	02/05/96		F			40	CIVIL SERVICE
DPW-BILLING DIVISION	ANDREW	HUDSON	09/21/97	WATERMETER MAINT. CRAFTSMAN	F			40	CIVIL SERVICE
DPW-BILLING DIVISION	CONSTANCE	MALONE	01/16/89	PRINCIPAL CLERK	F			39	CIVIL SERVICE
DPW-BILLING DIVISION	MAUREEN	CHAMBERLIAN	01/19/88	CLERK & TYPIST	F			39	CIVIL SERVICE

	EMPLOY	EE NAME	GENE	RAL GOVERNMENT	EMF	PLOYMENT ST	ATUS		
	<u> </u>		DATE		<u></u>		71.00	# OF	
<u>DEPARTMENT</u>	<u>First</u>	<u>Last</u>	<u>HIRED</u>	<u>POSITION</u>	<u>Status</u>	<u>Time</u>	<u>Days</u>	<u>HOURS</u>	JOB STATUS
	<b>DPW-SEWER DIVISION</b>								
DPW-SEWER DIVISION	MATTHEW	MARTELLI	12/15/05	SUPERVISOR	F			40	CIVIL SERVICE
DPW-WATER DIVISION	MARIO	PENTA	08/28/08	WATER MAINTENANCE CRAFTSMAN	F			40	CIVIL SERVICE
DPW-WATER DIVISION	STEVEN	PENTA	11/16/06	WATER MAINTENANCE CRAFTSMAN	F			40	CIVIL SERVICE
DPW-WATER DIVISION	JOSEPH	LAKE	11/16/06	WATER MAINTENANCE CRAFTSMAN	F			40	CIVIL SERVICE
DDW WATER DIVICION	DPW-WATER DIVISION		40/00/00	ENTERPRICE CENERAL FOREMAN	-			40	OI\/II OED\/IOE
DPW-WATER DIVISION DPW-WATER DIVISION	JOSEPH ANTHONY	MAGLIONE GIANNINO SR	10/06/88 07/01/93	ENTERPRISE GENERAL FOREMAN WATER MAINTENANCE CRAFTSMAN	F F			40 40	CIVIL SERVICE CIVIL SERVICE
DPW-WATER DIVISION  DPW-WATER DIVISION	MARK	MARTELLI	11/16/06	WORKING FOREMAN	F			40 40	CIVIL SERVICE
DPW-WATER DIVISION	MICHAEL	DIPAOLO	02/20/08	WATER MAINTENANCE CRAFTSMAN	F			40	CIVIL SERVICE
DPW-WATER DIVISION	VACANT	DII NOLO	02/20/00	WATER MAINTENANCE CRAFTSMAN	F			40	CIVIL SERVICE
BI II WILLIAM STORE	771071111				·			10	OTTIE GERTTOE
	COUNCIL ON ELDER A	EEAIDO							
COUNCIL ON ELDER AFFAIRS	ALBERT J	MORELLI JR	02/01/79	DIRECTOR/SR CTR MANAGER	F			40	APPOINTED
COUNCIL ON ELDER AFFAIRS	JAMES	CARLTON	05/12/05	SR CENTER CARETAKER	F			40	APPOINTED
COUNCIL ON ELDER AFFAIRS	MAUREEN	SOUZA	01/09/95	CLERK TYPIST	F			40	APPOINTED
COUNCIL ON ELDER AFFAIRS	LORETTA	PAPA	09/01/95		Р	9AM-1PM	M-F	20	APPOINTED
COUNCIL ON ELDER AFFAIRS	GABRIELE A	COPPOLA	05/22/03	TRANSPORTATION SPECIALIST	F			40	APPOINTED
COUNCIL ON ELDER AFFAIRS	LOIS	DIAMOND	05/01/00	ACTIVITY/PROGRAM COORDINATOR	F			40	APPOINTED
COUNCIL ON ELDER AFFAIRS	IRMA	ACCETTULO*	12/12/01	OUTREACH WORKER	Р			20	APPOINTED
COUNCIL ON ELDER AFFAIRS	MARIA	LICCIARDI*	11/13/03	KITCHENAID	Р			20	APPOINTED
COUNCIL ON ELDER AFFAIRS	ANGELA	TOSCANO*	09/20/04	KITCHENAID	Р			20	APPOINTED
	*Full Funding by Grant								
	CONSUMER AFFAIRS								
CONSUMER AFFAIRS	JANNINE	ELLIS**	12/03/98	DIRECTOR	F			31	APPOINTED
CONSUMER AFFAIRS	PAUL	CUCINATTI*	01/31/85	LEAD MEDIATOR	F			31	APPOINTED
			0 170 1700						
	*Full Funding by Grant								
	*Partial Funding by Gran	t							
	• ,								
VETERANO AFFAIRO	VETERANS AFFAIRS	DUA	44/00/07	COMMISSIONED	_			20	ADDONITES
VETERANS AFFAIRS VETERANS AFFAIRS	NICHOLAS VACANT	BUA	11/28/05	COMMISSIONER CLERK & TYPIST	F P			39 16	APPOINTED APPOINTED
VETERANO AFFAIRO	VACAINT			OLENN & ITPIOI	۲			10	AFFUINTED

	EMPLOYEE NAME				EMPLOYMENT STATUS				
			DATE					# OF	
<u>DEPARTMENT</u>	<u>First</u>	<u>Last</u>	<u>HIRED</u>	<u>POSITION</u>	<u>Status</u>	<u>Time</u>	<u>Days</u>	<u>HOURS</u>	JOB STATUS
	<b>LIBRARY</b>								
LIBRARY	MARK	FERRANTE	INTERIM	DIRECTOR	F			30	APPOINTED
LIBRARY	LONA	FRONGILLO	07/06/00	CHILDREN SERVICE LIBRARIAN	F			39	APPOINTED
LIBRARY	JANET	ADDONIZIO	08/22/02	JR LIBRARY ASSISTANT LEVEL 3	F			39	APPOINTED
LIBRARY	LORAYNE	MIARTINS-PEREIRA	06/14/10	JR LIBRARY ASSISTANT LEVEL 3	F			39	APPOINTED
LIBRARY	ELAINE	HARKINS	07/01/81	JR LIBRARY ASSISTANT LEVEL 4	F			39	APPOINTED
LIBRARY	GLORIA	THOMAS	02/04/80	JR LIBRARY ASSISTANT LEVEL 4	F			30	APPOINTED
LIBRARY	GEORGIANNA	HAGSTROM	11/20/88	PART-TIME REGULAR	Р	9:00-1:00	M-TH	21	APPOINTED
LIBRARY	RITA	PAUL	08/15/94	PART-TIME REGULAR	Р	12:00-5:00	M-TH	24	APPOINTED
LIBRARY	HELEN	FULCO	09/20/01	PART-TIME REGULAR	Р	4-9PM/9-5PM	M-TH	24	APPOINTED
LIBRARY	BONNIE	BELL	11/02/06	PART-TIME REGULAR	Р	4-9PM/9-5PM	M-TH	24	APPOINTED
	PUBLIC LIBRARY TRUS	STEES							
LIBRARY	MARK	FERRANTE	INTERIM	DIRECTOR	TERM				APPOINTED
LIBRARY	FRANK	SCHETTINO		CHAIRPERSON	TERM				APPOINTED
LIBRARY	MARIAELENA	HINOJOSA		BOARD MEMBER	TERM				APPOINTED
LIBRARY	DARLENE	CAMMARATA		BOARD MEMBER	TERM				APPOINTED
LIBRARY	LISA	MIRASOLO		BOARD MEMBER	TERM				APPOINTED
LIBRARY	SYLVIA	CORIN		BOARD MEMBER	TERM				APPOINTED
LIBRARY	MARK	FERRANTE		BOARD MEMBER	TERM				APPOINTED
LIBRARY	PAUL	RING		BOARD MEMBER	TERM				APPOINTED
LIBRARY	JANE	RIZZO		BOARD MEMBER	TERM				APPOINTED
	RECREATION SERVICE	<u>:S</u>							
RECREATION SERVICES	ADRIENNE	MAGUIRE	04/01/00	DIRECTOR	F			39	APPOINTED
RECREATION SERVICES	ROBERT	MCCARRICK	09/07/76	PROGRAM COORDINATOR	Р			8	APPOINTED
RECREATION SERVICES	COLLEEN	ARGENZIO	10/12/06	CLERK & TYPIST	Р			24	APPOINTED

## CITY OF REVERE Program and Operating Budget

# APPENDIX TO FISCAL YEAR 2012 BUDGET

		Long Term Debucity		
ISSUE DATE		Debit Umit Chapter		<u>2012</u>
6/15/24	Ganeral Obegation/Resou	Outside Chapter 44 s.a	Principal Interest	130,000.00 9,437.50
B/1/2004	Bearlmoni School		Principal Interest	30,000.00 10,027,50
5/1/2005	Genoral Ottigation Relanding Bonds Advance Relanding of \$/15/1997 Fire Remodeling	insida	Principal Interest	49,200.00 11,295.12
5/1/2005	General Obigation Relunding Bonds Advance Relunding of 8/15/1997 City Hall Remodeling	Inside	Principal Interest	27,800.00 6,379.66
5/1/280\$	General Obsession Relunding Bonds Advance Relunding at 8/15/1997 School Remodeling	krastida	Principal internal	130,400.00 30,014.86
E/1/2602	Ganeral Obligation Relunding Borela Advance Relunding of 8/18/1997 Fire Station Repair	Instide	Principal Interest	11,700,00 2,237.96
2/15/2007	A.C. Whelen	Inside Chapter (4 a. 7/3) Authorized 475/0036/28/04 Order No.00-194	Principal Interest	45,000.00 24,700.00
2/15/2007	A.C. Whelan	inzide Chapter 44 s. 7(3) AirForized 42EA0046/22AO4 Order No.00-194	Principal Internsi	160,000.00 96,881.26
2/15/2007	A.C. Whelen	Inside Chapter 44 & 7(3) Authorized 425/0016/28/04 Deser No.00-194	Principal Interest	5,000,00 1,750,00
2/15/2007	Hurricy March Academy	Inside Chapter 44 s. 7(5) Authorized 197.9/00 &1/4/02	Principal Interest	75,000,00 44,531.26
2/15/2007	School Real Planning	inside Chapter 44 a, 7(22) Authorized 1,802 Order 101-590C	Principal Interest	5,000.00 2,968.76
2/15/2007	High School Real Remodeling	Invide Chapter 44 a. 7(3A) Authorized 77/5/02 Order 802-319	Principal Interest	20,000,00 10,656,26
3/15/2007	Beachmont School Contamination Remediation	Outside Chapter \$4 x.4(9) & 164 of the Acts of 2003 Authorized 9/5/2003 Order 803-367	Principal Interest	125,000,00 76,281.26
2/15/2007	Fire Dept, Equipment	Inside Chapter 64 x,7(8) Authorized 7/15/02 Order #01-590D	Principal Interest	60,000.00 30,675.00
411/2009	Benoral Ottogasion State Qualified Bonds Public Salety 1	Invide Chapter 44 a 7(3) C 370 and C 221	Principal Injerest	320,000.00 801,012.48
4/1/2009	Denoral Obligation State Qualified Bonds Public Salety 2	broids Chapter 64 ± 7(3) C 221 of the Acts of 2008	Principal Interest	15,000.00 45,200.00
413/2003	Genoral Obligation State Cualified Bonds Public Salaty 3	Inside Chapter (4 a 7(3) C 221 of the Acts of 2008	Principal Interval	30,000.00 78,275.00
4/1/2009	General Obligation State Oversited Bonds Fire Equipment	Inside Chapter 44 s 7(9)	Principal Interest	65,000,00 56,718.76
4/1/2009	Operari Ottopation State Ouzaffed Bonds Computer Handware	inside Chapter 44 s 7(28)	Principal Internat	150,000,00 49,087.50
4/1/2009	General Obigasion State Ovasilled Bonds Rormey Marsh School	Inside Chapter 44 a 7(3)	Principal Interest	120,000.00 124,318.76
8/5/2010	General Othigation State Duestiled Bonds AC, Whelen School  Channel Other Control of the Control  Channel Other Co	kuride Chapter 44 = 7(3)	Principal Internal	10,000.00 6,575.00
6/5/2010	General Obligation State Qualified Bonds Attendance  General Obligation State Qualified Bonds	Vrado Citapler és 55 Hanj & (38)	Principal Interest	424,000.00 320,158.76
8/5/2010	Occasia Diogation State Qualified Bonds Paul Revers School  Oceans Obligation State Qualified Bonds	Inside Chepter 44 \$7(3)	Principal (olerax)	65,000.00 55,456.26
\$/21/2010	T D Video  MSBA Loan - Paul Revers School	Inside Chapter 44 \$7(11)	Principal Interest	62,000,00 17,045,00
	BANS Interest	laside Chapter 46 \$7 8,1. c.708	Principal Internat	299,542.50 163,476.00
	Total Principal Total Interest			2,454,642,50
	Grand Total			2,135,159.92 4,589,802.42

#### Water Enterprise Fund Long Term Debt

	Long Term Debt			0040
ISSUE		Debit Limit		<u>2012</u>
DATE		Chapter		
 5::::=		•		·
			Principal	56,161.04
5/1/95	Mass Water Pollution	Inside	Interest	5,856.76
	Abatement Trust	CW-93-29	инстезі	0,000.70
		Inside	. Principal	239,262.21
12/21/06	MWRA - Phase 6 VI Local Finance	II laide	Interest	0.00
a 100/0010	MWRA - Sewer Loan	Inside	Principal	79,607.00
9/20/2010	WMIN - COMO, COM		Interest	0.00
				04 500 00
2/25/2010	MWRA - Phase 7 I/I Local Finance	Inside	Principal .	21,593.00
		Outside	Principal	50,000.00
8/1/2004	Flood Damage	Chapter 44 s. 8	Interest	850.00
		Chapter 44 3. 0		
unb4	MWRA - Water Loan	Outside	Principal	100,000.00
11/18/04	MAAU - AABIE! FOR!!	Chapter 44 s. 8(3)		
		•		
5/1/2005	General Obligation Refunding Bonds	Outside	Principal	100,900.00
3/ 1/2000	Advance Refunding of 6/15/1997	Chapter 44 s.8(5)	Interest	20,259.90
	Beachmont & Shirley Av Water			
				20 000 00
2/15/2007	Departmental Equipment - Water	Inside .	Principal	80,000.00
		Chapter 44 s. 7(9)	Interest	. 49,975.00
		Authorized 8/31/04 Order #04-110		
		Inside	Principal	46,574.00
12/18/2007	MWPAT - GIS Implementation Project	CW-07-11	Interest	6,463.34
		CW-O7-11		
7/8/2010	Mass Water Pollution Abatement Trust	Inside .	Principal	24,461.79
11012010	wass water i bratter i better in	CW-09-4	Interest	11,263.83
6/30/2011	Mass Water Pollution Abatement Trust	Inside	Principal	4,854.08
		CWP-10-15	Interest	6,374.04
			Principal	43,686.68
6/30/2011	Mass Water Pollution Abatement Trust	Inside	Interest	57,366.33
		CWP-10-22	แนะเธอเ	0.,000.00
				847,099.80
	Total Principal			158,409.20
	Total Interest			100,403.20
				1,005,509.00
	Grand Total			

Salaries and Wages(011401-510100) Position MIS Director MIS Assistant/GIS Staff (Salary recommended by GIS Consultant) Total	New Y or N Salary Rate Dept. Rec. 2012 N \$85,240 \$85,240 Y \$60,000 \$60,000	. 2012 Actual 2011 \$85,240 \$81,414 \$60,000 \$81,414 3145,240	Increase/Decrease \$3,826 \$0 \$0,000 \$114
<u>Longevity (011401-511100)</u> MIS Director Only Total	0.7 67	\$800 \$800	\$781 \$19 \$781 \$19
Education Incentive (011401-512301) Total		0 <del>8</del> 0 <del>8</del>	0\$ 0\$ 0\$
Sick Leave Buy Back(011401-516500). MIS Director Totals	18 18		\$1,581 \$1,581 \$1,581
Departmental Wage Totals	\$147	\$147,695 \$83,776	\$0 776 \$63,919
Summary of Materials and Supplies (011404-540000) Office Supplies - Paper,Toner Cartridges, Office Supplies and Miscellaneous Plotter Supplies Total	Dept. Rec. 2012 \$2,00 \$2,00	Actual 20 0 0	\$1,500 \$400 \$1,600 \$400
Control Account: Computer Operations (011404-545500) Support Services:	Dept. Rec. 2012	12 Actual 2011	
Software Support Govern Software - Tax and Utility Billing, Permitting, - Contract Govern Software - AP, GL, and Payroll - Contract MUNIS Software - AP, GL, and Payroll - Contract Patriot Properties - Parcel Property Software, Web Hosting Support, GIS Link, iLookabout - Contract ArcGIS - Software Maintenance - Contract CodeRED - Emergency Notification System - Contract	\$59 \$170 \$13 \$1 \$30	67 63 63	
Citix - XenApp Web Site Hosting - Bayline Partners(New contract)	ις <del>(</del>	\$5,000 \$6,200	\$0 \$5,000 \$0 \$6,200
MECnet - Access Fee/ T-1/Content Filtering/Domain Management and Registration/Addition of SIP Trunking - Contract Comcast - alternate Internet connection for load balancing traffic and off- site data transfer (City Hail) - Contract Misc	\$55 \$1	\$55,110 \$55,110 \$1,020 \$1,080	\$0 380 (\$60)
Nextel Phone, Wireless Data Card and Internet Services for remote city network maintenance Membership to Massachusetts Government Information Systems Association and Meetings Replacement parts for computers, software ilcensing, network equipment or printers as needed ie: hard drives; fuser assembly;cabling, etc.	## ### ###############################	\$1,500 \$300 \$5,000 \$5,000	1,500 \$0 \$300 \$0 5,000 \$0
Hardware Maintenance Contract: Retrofit Yearly Contract (Servers Support, Printers and Network Equipment) - Contract TOSS Yearly Contract (Off Site DR Data, IPStor SAN, Encryption, FireWall & VMWare) - Contract Munis Hardware Conversion Costs: Server, Licensing, Raid 10 Requirement & Installation - (Completed)	\$15,010 \$205,833 \$0	\$15,010 \$14,685 205,833 \$120,018 \$0 \$78,990	\$325 118 \$85,815 990 (\$78,990)
Total for Control Account:	Dept. Rec 2012 \$570,271	2 Actual 2011 ,271 \$539,443	43 \$30,828
Grand Total for Salaries, Computer Operations & Office Supplies	Dept. Rec 2012 \$719,966	12 Actual 2011 ,966 \$624,819	Increase/Decrease \$95,147

April 15

#### NORTHEAST METROPOLITAN REGIONAL VOCATIONAL SCHOOL DISTRICT

100 HEMLOCK ROAD - WAKEFIELD, MASSACHUSETTS 01880-3597 (781) 246-0810 - FAX (781) 246-4919



CHOOL COMMITTEE

MICHAEL T. WALL CHAIRMAN CHELSEA

HENRY S. HOOTON VICE CHAIRMAN MELROSE

TER A. ROSSETTI, JR. SECRETARY SAUGUS

LARRY MEANS TREASURER STONEHAM

NCENT J. CARISELLA SOCIATE TREASURER WAKEFIELD

ARL W. FITZPATRICK MALDEN

JUDITH M. DYMENT

JEANNE M. FEELEY
READING

REVERE

JOHN J. BRADLEY WINCHESTER

SUSAN J. BOLSTER WINTHROP

DEBORAH P. DAVIS WOBURN

John X. Crowley
RINTENDENT-DIRECTOR

Mr. George Anzuoni City Treasurer City Hall Revere, MA 02151

RE:FY2012 Budget/Assessment

Dear Mr. Anzuoni:

At its regularly scheduled meeting on April 14, 2011, the Northeast Metropolitan Regional Vocational School Committee voted to adopt its FY2012 Budget, totaling \$20,600,000.00. The assessment for the City of Revere will be \$1,516.156.00. Attached is a copy of the budget along with a copy of the Power Point presentation that was reviewed at the Public Hearing on the FY2012 Budget at 6:00 PM. April 14, 2011. Pursuant to M.G.L. Ch. 71, \$16B, the twelve cities and towns in our regional district must vote to accept or reject the vocational school operating budget and the calculated assessment for their respective municipality by July 1, 2011.

The vocational assessment for your community is based upon the Department of Elementary and Secondary Education's "Minimum Contributions" requirement, and transportation costs. Please review this analysis on pages 7 and 8 of the budget document. Due to the current fiscal climate, the committee decided not to request funds for any additional educational purposes or for capital projects beyond the district's level services requirement for FY2012...

If you have any questions or would like to schedule a meeting with Superintendent John X. Crowley, please contact us at (781) 246-0810.

Very truly yours,

Larry.Means Treasurer

c Mr. Ronald J. Jannino Certified # 7005 1820 0006 2645 9302

ACCREDITED BY

NEW ENGLAND

ASSOCIATION
OF SCHOOLS
AND COLLEGES
FOUNDED IN 1883



#### **REVERE - FISCAL YEAR 2012**

For Period 7/1/11 Through 6/30/12

			# of		EMP	LOYER	EMF	PLOYEE	TOTAL	Employer
Plan Name	Enrollment	I/F	Months	Rate	Share	Cost	Share	Cost	Cost	%
								激烈等分散		MYANAT.
BLUE CHOICE	37	1	12	847.00	635.25	282,051	211.75	94,017	376,068	75.00
5%个	11	F	12	2271.00	1703.25	224,829	567.75	74,943	299,772	75.00
	E	BLUE C	HOICE TO	TALS:		506,880		168,960	675,840	
The second second	43.73								包括大學	
HMO Blue	137	I	12	722.00	592.04	973,314	129.96	213,654	1,186,968	82.00
5%个	210	F	12	1911,00	1567.02	3,948,890	343,98	866,830	4,815,720	82.00
	- H	MO BL	UE TOTA	LS:		4,922,204		1,080,484	6,002,688	
The district										
HMO Blue	232	1	12	722.00	577.60	1,608,038	144.40	402,010	2,010,048	80.00
5%个	258	F	12	1911.00	1528.80	4,733,165	382.20	1,183,291	5,916,456	80.00
		MO BL	UE TOTAL	LS:		6,341,203		1,585,301	7,926,504	
			N. N. L.							en men
MANAGED BLUE	175	j	12	376.86	339.17	712,265	37.69	79,141	791,406	90.00
FOR SENIORS	0	F			0.00	-	0.00	-	•	
Actual	N	MANAG	ED BLUE	FOR SRS.	TOTALS:	712,265		79,141	791,406	
		Tallery.	14.578/WE-33							
НРНС НМО	25	1	12	612.00	501.84	150,552	110,16	33,048	183,600	82.00
5%个	40	F	12	1628.00	1334.96	640,781	293.04	140,659	781,440	82.00
	Н	IPHC TO	OTALS:			791,333		173,707	965,040	
The state of the s										
НРНС НМО	73	ŀ	12	612,00	489.60	428,890	122.40	107,222	536,112	80.00
5%个	74	F	12	1628.00	1302.40	1,156,531	325,60	289,133	1,445,664	80.00
4 Managaran Carana	Н	PHC TO	OTALS:			1,585,421		396,355	1,981,776	
								Cagrenian) Anazelak		
DENTAL BLUE	704	1	12	35.00	17.50	147,840	17.50	147,840	295,680	50.00
5%个	750	F	12	83.00	41.50	373,500	41.50	373,500	747,000	50.00
		DENTAL	. BLUE	TOTALS:		521,340		521,340	1,042,680	
	40 m		AND SEPTIONS	漢學學					第5000000	
MEDEX	265	j	12	451.00	338,25	1,075,635	112.75	358,545	1,434,180	75.00
5%个										
to to TW- to a section of	N	MEDEX	TOTALS:			1,075,635		358,545	1,434,180	
	的學學	李寶 ]					经现代			沙峰的
			ВІ	JDGET TO	TALS:	16,456,281		4,363,833	20,820,114	
						79.04%		20.96%	100.00%	

Blue Choice \$5 OV, \$50 ER, \$5/15/30 RX, Mail RX \$5/15/30 HMO Blue \$5 OV, \$25 ER, \$5/15/30 RX, Mail RX \$5/15/30 HPHC HMO \$5 OV, \$30 ER, \$5/10/25 RX, Mail RX \$10/20/75

Schools are at 80/20%

#### omas Ambrosino

m: t.

Robyn Zwolinski [rzwolinski@ccmsi.com]

Thursday, April 07, 2011 11:53 AM

Thomas Ambrosino

iject: ichments: FW: Payments - City of Revere revere totals for 4.1.10 to 3.31.11.pdf

e are the updated numbers for 4/1/10 through 3/31/11:

#### t of Public Works

emnity Paid

\$248,927.42

dical Paid ense Paid

\$305,114.23

52,530.17 3,656.64

' Hall

al Paid

emnity Paid dical Paid

\$46,654.37 23,112.86

ense Paid al Paid

779.00 707.24

al Paid

\$71,253.47

300 1924. 67 EB 75643.03

ou have any questions, please call me.

byn Zwolinski, CPCU, PMP um Manager :MSI ) Quannapowitt Pkwy ıkefield, MA 01880 1-683-1091 x 781-246-3425

om: Tammy Smith

volinski@ccmsi.com

nt: Monday, April 04, 2011 7:48 AM

: Robyn Zwolinski

bject: FW: Payments - City of Revere

byn,

ere are the totals for 4/1/10-3/31/11.

om: Robyn Zwolinski

:nt: Monday, March 07, 2011 1:00 PM

: Thomas Ambrosino

:: Kim Dubois; Tarnmy Smith

ıbject: RE: Payments - City of Revere

EXHIBIT Z

# Revere Retirement Board Appropriation by Governmental Unit

Fiscal Year 2012 - July 1, 2011 to June 30, 2012

Aggregate amount of appropriation: \$9,843,417

	<u></u>	7. 3. 7
Total Appropriation	\$7,046,167 \$2,107,700 \$689,550	59,843,4117
Table 1	\$406,197 \$75,761 \$27,793	\$509,451
Eunding Schedule (excluding BRI)	\$6,639,970 \$2,031,939 \$661,757	999 686:68
Percent of Aggregate Amount	71.14% 21.77% 7.09%	100%
	City of Revere School Department Revere Housing Authority	UNITATIONAL

The Total Appropriation column shown above is in accordance with your current funding schedule and the scheduled payment reflect interest at the rate assumed in the most recent actuarial valuation. Payments should be made before the end of the fiscal date(s) in that schedule. Whenever payments are made after the scheduled date(s), the total appropriation should be revised to

#### Budget Building Expenses

1.	Elevator maintenance and yearly inspection	1800.00
2.	HVAC maintenance for year.	5000.00
3.	Boiler maintenance for year.	1200.00
4.	Generator maintenance for year	1500.00
5.	Door access control and camera maintenance	5000.00
6.	Misc. repairs	3000.00
7.	Sprinkler system maintenance yearly insp.	School Contract?
8.	Landscaping maintenance	5000.00
	Total	22,500.00
9.	Cleaning Company (seven day coverage)	46,000.00
	Total	68,500.00

#### GENERAL DIVISION - BREAKDOWN OF ACCOUNTS

#### Rubbish Collection

Capital Waste – Rubbish, recycling, white goods and yard waste 7/1/11 – 6/30/12 estimated 3% increase on CPI misc. dumpsters for clean ups as needed estimated cost for misc. yard waste disposal increase for second recycling truck	\$1,670,833.00 \$ 50,124.00 \$ 10,000.00 \$ 5,000.00 \$ 270,000.00 \$2,005,957.00
---	--

#### Rubbish Disposal

\$ 1,277,500.00
. \$ 25,000.00
\$ 42,000.00 (12 payments for 2012 budget)
\$ 5,920.00
\$ 15,000.00
\$ 10,000.00
\$ 5,000.00
\$ 5,000.00
\$ 110,590.00 (payments 17-28 of 84) for 2012 budget
\$ 8,486.00
\$1,504,496.00

#### Public Building Lighting

National Grid \$6,200.00 mthly x 12 mths.	\$ 74,400.00		
Suez Energy \$5,000.00 mthly x 12 mths.	\$ 72,000.00		
33 . ,		. \$	146,400.00

#### Public Building Heat

Keyspan \$1,000.00 per month x 12 months	\$ 12,000.00	
Santa Buckley \$6,000.00 per month x 12 months	\$ 72,000.00	
J . , , , , , , , , , , , , , , , , , ,		\$ 84,000.00

#### Street Lighting

National Grid \$33,000.00 per month x 12 months	\$ 396,000.00	
Glacial Energy \$24,000.00 per month x 12 months		
		684 000 00

### BREAKDOWN OF ACCOUNTS PARKS/FORESTRY

#### Field Maintenance

RHS Baseball Field	8,300.00	
Harry DellaRusso Stadium	9,600.00	
Leach Park	4,500.00	
Sonny Myers Park	3,000.00	
City Hall	3,000.00	
West Revere School	13,000.00	
Rumney Marsh Academy/Ambrose Park	11,000.00	
Paul Revere School	8,000.00	
Infield repairs	5,600.00	
Clay mix for infield repairs	4,000.00	
Fence repairs at fields and parks	10,000.00	
Sprinkler system maintenance and repairs	6,000.00	
American Legion Building	1,500.00	
Misc. Landscaping to include:	<u>2,750.00</u>	\$90,250.00
small islands, field fertilization, etc.		

#### Capitol Improvements

Sod center of field at Harry Della Russo Stadium	13,000.00	
Swing set at Gibson Park	8,000.00	
Replace safety surface at Hill Park	4,800.00	
Replace safety surface at Sonny Myers Park	3,200.00	
Replace safety surface at Louis Pasture Park	4,200.00	•
Replace safety surface at Liberty Park	6,800.00	\$40,000.00

Massachusetts Water Resources Authority Preliminary FY12 Water and Sewer Assessments

MWRA Fully Served Water and Sewe Customers	er	Final FY11 I Water Assessment	Preliminary FY12 Water ( Assessment	Percent Change from FY11	Final FY11 Sewer Assessment	Preliminary FY12 Sewer Assessment	Percent Change from FY11	Final FY11 F Combined Assessment	reliminary FY12 Combined Assessment f	Percent Change rom FY11
	,	\$3,993,340	\$4,080,393	2.2%	\$6,763,055	\$7,253,472	7.3%	\$10,756,395	\$11,333,865	5.4%
ARLINGTON		2,183,280	2,236,627	2.4%	4,234,838	4,530,535	7.0%	6,418,118	6,767,162	5.4%
BELMONT		67,381,413	66,078,017	-1.9%	109,888,745	116,181,319	5.7%	177,270,158	182,259,336	2.8%
BOSTON (BWSC)		5,310,862	5,136,757	-3,3%	11,279,012	12,162,571	7.8%	16,589,874	17,299,328	4.3%
BROOKLINE			3,033,466	-2.7%	6,157,340	6,370,938	3.5%	9,276,250	9,404,404	1.4%
CHELSEA		3,118,910		-0.6%	6,514,319	6,968,650	5,4%	10,766,487	11,095,221	3,1%
EVEREIT		4,152,168	4,126,571	5,6%	9,983,704	10,455,532	4,7%	16,431,922	17,263,347	5.1%
FRAMINGHAM		6,448,218	6,807,815		6,405,931	6,866,826	7.2%	11,151,024	11,878,917	6.5%
LEXINGTON		4,745,093	5,012,091	5.6%	10,588,739	10,945,343	3.4%	16,082,752	16,333,001	1.6%
MALDEN		5,494,013	5,387,658	-1.9%		10,925,974	5.6%	15,412,100	15,951,231	3.5%
MEDFORD		5,061,181	5,025,257	-0,7%	10,350,919	5,430,208	3.5%	7.338.923	7.691.683	4.8%
MELROSE		2,093,320	2,261,475	8.0%	5,245,603 4,536,045	4,839,034	6.7%	6,826,335	7,315,116	7.2%
MILTON		2,290,290	2,476,082	8.1% 1.9%	18,034,955	19,722,652	9,4%	26,745,475	28,595,301	5,9%
NEWTON		8,710,520	8,872,649	9.8%	5,561,031	5,821,946	4.7%	8,436,429	8,979,538	5.4%
NORWOOD		2,875,398	3,157,592 9,236,681	-1.6%	17,150,548	17,816,425	3.9%	26,538,292	27,053,106	1.9%
QUINCY		9,387,744 1,726,878	1,759,085	1.9%	3,922,062	4,164,476	6,2%	5,648,960	5,923,561	4.9%
READING		4,086,484	4,128,534	1.0%	9,553,669	9 284 905	-2.8%	13,640,153	13,413,440	-1.7%
REVERE		5,958,943	5,790,771	-2.8%	12,822,076	13,951,648	8,8%	18,781,019	19,742,419	5.1%
SOMERVILLE		2,710,209	2,855,799	5.4%	4,035,494	4,291,131	6.3%	6,746,703	7,146,930	5.9%
STONEHAM WALTHAM		7,639,702	7,643,524	0.1%	11,906,428	12,458,139	4.6%	19,546,130	20,101,663	2.8%
WATERTOWN		2,683,079	2,638,812	-1.6%	5,271,596	5,591,351	6.1%	7,954,675	8,230,163	3,5%
WINTHROP		1,239,532	1,230,989	-0.7%	2,871,107	3,153,150	9.8%	4,110,639	4,384,139	6.7%
	TOTAL	\$159,290,577	\$158,976,645	-0.2%	\$283,178,236	\$299,186,225	5.7%	\$442,468,813	\$458,162,871 ·	3.5%
		Final FY11	Preliminary FY12	Percent	Final FY11	Preliminary	Percent		Preliminary FY12	Percent
MWRA Sewer and Partial Water		Water	Water	Change from	Sewer	FY12 Sewer	Change from	Combined	Combined	Change
Customers		Assessment	Assessment	FY11	Assessment	Assessment	FY11	Assessment	Assessment	from FY11
CANTON		\$2,245,811	\$2,198,633	-2.1%	\$3,240,704	\$3,280,257	1.2%	\$5,486,515	\$5,478,890	-0.1%
NEEDHAM		265,017	605,448	128,5%	5,043,945	5,337,491	5.8%	5,308,962	5,942,939	11.9%
STOUGHTON		560,611	623,476	11.2%	4,209,243	4,478,056	8.4%	4,769,854	5,101,532 6,930,037	7.0% 5.7%]
WAKEFIELD		1,519,711	1,466,686	-3,5%	5,033,655	5,463,351	B.5%	6,553,366	6,930,037	4,1%
WELLESLEY		1,039,510	1,035,399	-0.4%	4,801,042 1,963,446	5,043,767 2,208,067	5,1% 12.5%	5,840,552 2,064,228	2,697,738	30.7%
WILMINGTON		100,782	489,671	385.9%		3,640,174	5.0%	4,302,203	4,647,175	8,0%
WINCHESTER		836,681	1,007,001 2,278,024	20.4% 33,0%	3,465,522 9,292,091	9 125 716	-1.8%	11,005,418	11,403,740	3.6%
WOBURN	TOTAL	1,713,327 \$8,281,450	\$9,704,338	17.2%	\$37,049,648	\$38,576,879	4.1%	\$45,331,098	\$48,281,217	6.5%
					F:! FV64	Preliminary	Percent	Final FY11	Preliminary FY12	Percent
		Final FY11	Preliminary FY12	Percent Change from	Final FY11 Sewer	FY12 Sewer	Change from	Combined	Combined	Change
MWRA Sewer-only Customers		Water Assessment	Water Assessment	FY11	Assessment	Assessment	FY11	Assessment	Assessment	from FY11
		H226221116118								
					\$1,942,553	52 013 448	3.6%	\$1,942,553	\$2,013,448	3,6%
ASHLAND	,				\$1,942,553 2,872,853	\$2,013,448 2,974,597	3.6%	\$1,942,553 2,872,853	\$2,013,448 2,974,697	3,6% 3.5%
BEDFORD					2,872,853	2,974,697	3.6% 3.5% 2.6%	\$1,942,553 2,872,853 7,090,129		
BEDFORD BRAINTREE							3,5%	2,872,853	2,974,697	3.5%
BEDFORD BRAINTREE BURLINGTON					2,872,853 7,090,129	2,974,697 7,271,655	3,5% 2,6%	2,872,853 7,090,129	2,974,697 7,271,555 4,778,421 21,699,797	3.5% 2.6% 7.4% 0.4%
BEDFORD BRAINTREE BURLINGTON CAMBRIDGE					2,872,853 7,090,129 4,447,740	2,974,597 7,271,555 4,778,421	3,5% 2,6% 7,4%	2,872,853 7,090,129 4,447,740	2,974,697 7,271,555 4,778,421	3.5% 2.6% 7.4% 0.4% 2.9%
BEDFORD BRAINTREE BURLINGTON CAMBRIDGE DEDHAM					2,872,853 7,090,129 4,447,740 21,622,817	2,974,697 7,271,655 4,778,421 21,699,797	3,5% 2.6% 7.4% 0.4% 2.9% 5.6%	2,872,853 7,090,129 4,447,740 21,622,817 4,715,220 1,434,012	2,974,697 7,271,555 4,778,421 21,699,797 4,851,692 1,514,903	3.5% 2.6% 7.4% 0.4% 2.9% 5,6%
BEDFORD BRAINTREE BURLINGTON CAMBRIDGE DEDHAM HINGHAM SEWER DISTRICT					2,872,853 7,090,129 4,447,740 21,622,817 4,715,220	2,974,697 7,271,655 4,778,421 21,699,797 4,851,692 1,514,903 1,437,546	3.5% 2.6% 7.4% 0.4% 2.9% 5.6% 4.2%	2,872,853 7,090,129 4,447,740 21,622,817 4,715,220 1,434,012 1,379,633	2,974,697 7,271,555 4,778,421 21,699,797 4,851,692 1,514,903 1,437,546	3.5% 2.6% 7.4% 0.4% 2.9% 5.6% 4.2%
BEDFORD BRAINTREE BURLINGTON CAMBRIDGE DEDHAM HINGHAM SEWER DISTRICT HOLBROOK					2,872,853 7,090,129 4,447,740 21,622,817 4,715,220 1,434,012 1,379,633 4,345,280	2,974,697 7,271,655 4,778,421 21,699,797 4,851,692 1,514,903 1,437,546 4,493,588	3,5% 2,6% 7,4% 0,4% 2,9% 5,6% 4,2% 3,4%	2,872,853 7,090,129 4,447,740 21,622,817 4,715,220 1,434,012 1,379,633 4,346,280	2,974,697 7,271,555 4,778,421 21,699,797 4,851,692 1,514,903 1,437,546 4,493,588	3.5% 2.6% 7.4% 0.4% 2.9% 5.6% 4.2% 3.4%
BEDFORD BRAINTREE BURLINGTON CAMBRIDGE DEDHAM HINGHAM SEWER DISTRICT					2,872,853 7,090,129 4,447,749 21,622,817 4,715,220 1,434,012 1,379,633 4,345,280 4,910,670	2,974,697 7,271,655 4,778,421 21,699,797 4,851,692 1,514,903 1,437,546 4,493,588 5,244,167	3,5% 2.6% 7.4% 9.4% 2.9% 5.6% 4.2% 3.4% 6.8%	2,872,853 7,090,129 4,447,740 21,622,817 4,715,220 1,434,012 1,379,633 4,346,280 4,910,570	2,974,697 7,271,555 4,776,421 21,699,797 4,851,692 1,514,903 1,437,546 4,493,588 5,244,167	3.5% 2.6% 7.4% 0.4% 2.9% 5.6% 4.2% 3.4% 6.8%
BEDFORD BRAINTREE BURLINGTON CAMBRIDGE DEDHAM HINGHAM SEWER DISTRICT HOLBROOK NATICK					2,872,853 7,090,129 4,447,740 21,622,817 4,715,220 1,434,012 1,379,633 4,345,280 4,910,670 3,116,054	2,974,697 7,271,655 4,778,421 21,699,797 4,851,692 1,514,903 1,437,546 4,493,588 5,244,167 3,260,898	3,5% 2,6% 7,4% 0,4% 2,9% 5,6% 4,2% 3,4% 6,8% 5,3%	2,872,853 7,090,129 4,447,740 21,622,817 4,715,220 1,434,012 1,379,633 4,346,260 4,910,670 3,116,054	2,974,697 7,271,555 4,778,421 21,699,797 4,851,692 1,514,903 1,437,546 4,493,588 5,244,167 3,280,898	3.5% 2.6% 7.4% 0.4% 2.9% 5.6% 4.2% 3.4% 6.8% 5.3%
BEDFORD BRAINTREE BURLINGTON CAMBRIDGE DEDHAM HINGHAM SEWER DISTRICT HOLBROOK NATICK RANDOLPH WALPOLE WESTWOOD					2,872,853 7,090,129 4,447,740 21,622,817 4,715,220 1,434,012 1,379,633 4,345,280 4,910,670 3,116,054 2,158,037	2,974,697 7,271,655 4,778,421 21,699,797 4,851,692 1,514,903 1,437,546 4,493,588 5,244,167 3,260,698 2,288,279	3,5% 2.6% 7.4% 0.4% 2.9% 5.6% 4.2% 3.4% 6.8% 5.3%	2,872,853 7,990,129 4,447,740 21,622,817 4,715,220 1,434,012 1,379,633 4,346,280 4,910,670 3,116,054 2,158,037	2,974,697 7,271,555 4,776,421 21,699,797 4,851,692 1,514,903 1,437,546 4,493,588 5,244,167 3,280,698 2,288,279	3.5% 2.6% 7.4% 0.4% 2.9% 5.6% 4.2% 3.4% 6.8% 5.3% 6.0%
BEDFORD BRAINTREE BURLINGTON CAMBRIDGE DEDHAM HINGHAM SEWER DISTRICT HOLBROOK NATICK RANDOLPH WALPOLE					2,872,853 7,990,129 4,447,740 21,622,817 4,715,220 1,434,012 1,379,633 4,345,280 4,910,670 3,116,054 2,158,037 9,316,303	2,974,697 7,271,655 4,778,421 21,699,797 4,851,692 1,514,903 1,437,546 4,493,588 5,244,167 3,260,898 2,268,279 9,954,136	3,5% 2.6% 7.4% 0.4% 2.9% 5.6% 4.2% 3.4% 6.8% 6.0% 6.8%	2,872,853 7,990,129 4,447,740 21,622,817 4,715,220 1,434,012 1,379,633 4,346,280 4,910,670 3,116,054 2,158,037 9,316,303	2,974,697 7,271,555 4,778,421 21,699,797 4,851,692 1,514,903 1,437,546 4,493,588 5,244,167 3,280,698 2,288,279 9,954,136	3.5% 2.6% 7.4% 0.4% 2.9% 5.6% 4.2% 3.4% 6.8% 5.3% 6.0% 6.8%
BEDFORD BRAINTREE BURLINGTON CAMBRIDGE DEDHAM HINGHAM SEWER DISTRICT HOLBROOK NATICK RANDOLPH WALPOLE WESTWOOD	TOTAL				2,872,853 7,090,129 4,447,740 21,622,817 4,715,220 1,434,012 1,379,633 4,346,280 4,910,670 3,116,054 2,158,037 9,316,303 \$69,352,301	2,974,697 7,271,655 4,778,421 21,699,797 4,851,692 1,514,903 1,437,546 4,493,568 5,244,167 3,260,698 2,283,279 9,954,136 \$71,803,427	3,5% 2,6% 7,4% 0,4% 2,9% 5,6% 4,2% 3,4% 6,8% 6,0% 6,8% 3,5%	2,872,853 7,990,129 4,447,740 21,622,817 4,715,220 1,434,012 1,379,633 4,346,280 4,910,670 3,116,054 2,158,037 9,318,303 \$69,352,301	2,974,697 7,271,555 4,778,421 21,699,797 4,651,692 1,514,903 1,437,546 4,493,588 5,244,167 3,280,898 2,288,279 9,954,136 \$71,803,127	3.5% 2.6% 7.4% 0.4% 2.9% 5.6% 4.2% 3.4% 6.6% 6.0% 6.0%
BEDFORD BRAINTREE BURLINGTON CAMBRIDGE DEDHAM HINGHAM SEWER DISTRICT HOLBROOK NATICK RANDOLPH WALPOLE WESTWOOD	TOTAL	Final FY11	Preliminary FY12	Percent	2,872,853 7,090,129 4,447,740 21,622,817 4,715,220 1,434,012 1,379,633 4,345,280 4,910,670 3,116,054 2,158,037 9,316,303 \$69,352,301 Final FY11	2,974,697 7,271,655 4,778,421 21,699,797 4,851,692 1,514,903 1,437,546 4,493,588 5,244,167 3,260,898 2,268,279 9,954,136 \$71,803,127	3,5% 2,6% 7,4% 0,4% 2,9% 5,6% 4,2% 3,4% 6,8% 5,3% 6,0% 6,8% 3,5%	2,872,853 7,990,129 4,447,740 21,622,817 4,715,220 1,434,012 1,379,633 4,346,280 4,910,670 3,116,054 2,158,037 9,316,303 \$69,352,301	2,974,697 7,271,555 4,776,421 21,699,797 4,851,692 1,514,903 1,437,546 4,493,588 5,244,167 3,280,698 2,288,279 9,954,136 \$71,803,127	3.5% 2.6% 7.4% 0.4% 2.9% 5.6% 4.2% 3.4% 6.8% 5.3% 6.0% 6.8% 3.5%
BEDFORD BRAINTREE BURLINGTON CAMBRIDGE DEDHAM HINGHAM SEWER DISTRICT HOLBROOK NATICK RANDOLPH WALPOLE WESTWOOD	TOTAL	Final FY11 Water	Water	Change from	2,872,853 7,990,129 4,447,740 21,622,817 4,715,220 1,434,012 1,379,633 4,345,280 4,910,670 3,116,054 2,158,037 9,316,303 \$69,352,301 Final FY11 Sewer	2,974,697 7,271,655 4,778,421 21,699,797 4,851,692 1,514,903 1,437,546 4,493,588 5,244,167 3,260,698 2,268,279 9,954,136 \$71,803,127 Preliminary FY12 Sewer	3,5% 2,6% 7,4% 0,4% 2,9% 5,6% 4,2% 3,4% 6,8% 5,3% 6,0% 6,8% 3,5% Percent	2,872,853 7,990,129 4,447,740 21,622,817 4,715,220 1,434,012 1,379,633 4,346,280 4,910,670 3,116,054 2,158,037 9,316,303 \$69,352,301 Final FY11 Combined	2,974,697 7,271,555 4,776,421 21,699,797 4,651,692 1,514,903 1,437,546 4,493,588 5,244,167 3,280,998 2,288,279 9,954,136 \$71,803,127 Preliminary FY12 Combined	3.5% 2.6% 7.4% 0.4% 2.9% 5.6% 4.2% 3.4% 6.8% 5.3% 6.0% 6.8% 3.5%
BEDFORD BRAINTREE BURLINGTON CAMBRIDGE DEDHAM HINGHAM SEWER DISTRICT HOLBROOK NATICK RANDOLPH WALPOLE WESTWOOD WEYMOUTH	TOTAL	Final FY11		Change from FY11	2,872,853 7,090,129 4,447,740 21,622,817 4,715,220 1,434,012 1,379,633 4,345,280 4,910,670 3,116,054 2,158,037 9,316,303 \$69,352,301 Final FY11	2,974,697 7,271,655 4,778,421 21,699,797 4,851,692 1,514,903 1,437,546 4,493,588 5,244,167 3,260,898 2,268,279 9,954,136 \$71,803,127	3,5% 2,6% 7,4% 0,4% 2,9% 5,6% 4,2% 3,4% 6,8% 5,3% 6,0% 6,8% 3,5%	2,872,853 7,990,129 4,447,740 21,622,817 4,715,220 1,434,012 1,379,633 4,346,280 4,910,670 3,116,054 2,158,037 9,316,303 \$69,352,301 Final FY11 Combined Assessment	2,974,697 7,271,555 4,776,421 21,699,797 4,651,692 1,514,903 1,437,546 4,493,588 5,244,167 3,280,998 2,288,279 9,954,136 \$71,803,127  Preliminary FY12 Combined Assessment	3.5% 2.6% 7.4% 0.4% 2.9% 5.6% 4.2% 3.4% 6.8% 5.3% 6.8% 3.5% Percent Change from FY11
BEDFORD BRAINTREE BURLINGTON CAMBRIDGE DEDHAM HINGHAM SEWER DISTRICT HOLBROOK NATICK RANDOLPH WALPOLE WESTWOOD WEYMOUTH	TOTAL	Final FY11 Water	Water	Change from	2,872,853 7,990,129 4,447,740 21,622,817 4,715,220 1,434,012 1,379,633 4,345,280 4,910,670 3,116,054 2,158,037 9,316,303 \$69,352,301 Final FY11 Sewer	2,974,697 7,271,655 4,778,421 21,699,797 4,851,692 1,514,903 1,437,546 4,493,588 5,244,167 3,260,698 2,268,279 9,954,136 \$71,803,127 Preliminary FY12 Sewer	3,5% 2,6% 7,4% 0,4% 2,9% 5,6% 4,2% 3,4% 6,8% 5,3% 6,0% 6,8% 3,5% Percent	2,872,853 7,990,129 4,447,740 21,622,817 4,715,220 1,434,012 1,379,633 4,346,280 4,910,570 3,116,054 2,158,037 9,316,303 \$69,352,301 Final FY11 Combined Assessment \$352,005	2,974,697 7,271,555 4,776,421 21,699,797 4,851,692 1,514,903 1,437,546 4,493,588 5,244,167 3,280,898 2,288,279 9,954,136 \$71,803,127 Preliminary FY12 Combined Assessment \$420,825	3.5% 2.6% 7.4% 0.4% 2.9% 5.6% 4.2% 3.4% 6.6% 5.3% 6.0% 3.5% 8.8% 3.5% Percent Change from FY11 16.2%
BEDFORD BRAINTREE BURLINGTON CAMBRIDGE DEDHAM HINGHAM SEWER DISTRICT HOLBROOK NATICK RANDOLPH WALPOLE WESTWOOD WEYMOUTH  MWRA Water-only Customers	TOTAL	Final FY11 Water Assessment	Water Assessment	Change from FY11	2,872,853 7,990,129 4,447,740 21,622,817 4,715,220 1,434,012 1,379,633 4,345,280 4,910,670 3,116,054 2,158,037 9,316,303 \$69,352,301 Final FY11 Sewer	2,974,697 7,271,655 4,778,421 21,699,797 4,851,692 1,514,903 1,437,546 4,493,588 5,244,167 3,260,698 2,268,279 9,954,136 \$71,803,127 Preliminary FY12 Sewer	3,5% 2,6% 7,4% 0,4% 2,9% 5,6% 4,2% 3,4% 6,8% 5,3% 6,0% 6,8% 3,5% Percent	2,872,853 7,990,129 4,447,740 21,622,817 4,715,220 1,434,012 1,379,633 4,346,280 4,910,570 3,116,054 2,158,037 9,316,303 \$69,352,301 Final FY11 Combined Assessment \$362,005 1,805,608	2,974,697 7,271,555 4,778,421 21,699,797 4,851,692 1,514,903 1,437,546 4,493,588 5,244,167 3,280,898 2,288,279 9,954,136 \$71,803,127 Preliminary FY12 Combined Assessment \$420,825 1,816,156	3.5% 2.6% 7.4% 0.4% 2.9% 5.6% 4.2% 3.4% 6.8% 5.3% 6.0% 3.5% Percent Change from FY11 16.2% 0.6%
BEDFORD BRAINTREE BURLINGTON CAMBRIDGE DEDHAM HINGHAM SEWER DISTRICT HOLBROOK NATICK RANDOLPH WALPOLE WESTWOOD WEYMOUTH  MWRA Water-only Customers LYNNFIELD WATER DISTRICT	TOTAL	Final FY11 Water Assessment \$362,005	Water Assessment \$420,825	Change from FY11 16,2%	2,872,853 7,990,129 4,447,740 21,622,817 4,715,220 1,434,012 1,379,633 4,345,280 4,910,670 3,116,054 2,158,037 9,316,303 \$69,352,301 Final FY11 Sewer	2,974,697 7,271,655 4,778,421 21,699,797 4,851,692 1,514,903 1,437,546 4,493,588 5,244,167 3,260,698 2,268,279 9,954,136 \$71,803,127 Preliminary FY12 Sewer	3,5% 2,6% 7,4% 0,4% 2,9% 5,6% 4,2% 3,4% 6,8% 5,3% 6,0% 6,8% 3,5% Percent	2,872,853 7,990,129 4,447,740 21,622,817 4,715,220 1,434,012 1,379,633 4,346,280 4,910,570 3,116,054 2,158,037 9,316,303 \$69,352,301 Final FY11 Combined Assessment \$362,005 1,805,608 303,713	2,974,697 7,271,555 4,778,421 21,699,797 4,851,692 1,514,993 1,437,546 4,493,588 5,244,167 3,280,898 2,288,279 9,954,136 \$71,803,127 Preliminary FY12 Combined Assessment \$420,825 1,816,156 321,083	3.5% 2.6% 7.4% 0.4% 2.9% 5.6% 4.2% 3.4% 6.8% 5.3% 6.0% 6.8% 3.5% 2.7% 2.7%
BEDFORD BRAINTREE BURLINGTON CAMBRIDGE DEDHAM HINGHAM SEWER DISTRICT HOLBROOK NATICK RANDOLPH WALPOLE WESTWOOD WEYMOUTH  MWRA Water-only Customers LYNNFIELD WATER DISTRICT MARBLEHEAD	TOTAL	Final FY11 Water Assessment \$362,005 1,805,608 303,713	Water Assessment \$420,825 1,816,156	Change from FY11 16.2% 0,6%	2,872,853 7,990,129 4,447,740 21,622,817 4,715,220 1,434,012 1,379,633 4,345,280 4,910,670 3,116,054 2,158,037 9,316,303 \$69,352,301 Final FY11 Sewer	2,974,697 7,271,655 4,778,421 21,699,797 4,851,692 1,514,903 1,437,546 4,493,588 5,244,167 3,260,698 2,268,279 9,954,136 \$71,803,127 Preliminary FY12 Sewer	3,5% 2,6% 7,4% 0,4% 2,9% 5,6% 4,2% 3,4% 6,8% 5,3% 6,0% 6,8% 3,5% Percent	2,872,853 7,990,129 4,447,740 21,622,817 4,715,220 1,434,012 1,379,633 4,346,280 4,910,670 3,116,054 2,158,037 9,316,303 \$69,352,301 Final FY11 Combined Assessment \$362,005 1,805,608 303,713 2,972,346	2,974,697 7,271,555 4,778,421 21,699,797 4,651,692 1,514,903 1,437,546 4,493,588 5,244,167 3,280,898 2,288,279 9,954,136 \$71,803,127  Preliminary FY12 Combined Assessment \$420,825 1,816,156 321,083	3.5% 2.6% 7.4% 0.4% 2.9% 5.6% 4.2% 6.8% 5.3% 6.0% 6.8% 3.5% Percent Change from FY11 16.2% 0.6% 5.7%
BEDFORD BRAINTREE BURLINGTON CAMBRIDGE DEDHAM HINGHAM SEWER DISTRICT HOLBROOK NATICK RANDOLPH WALPOLE WESTWOOD WEYMOUTH  MWRA Water-only Customers LYNNFIELD WATER DISTRICT MARBLEHEAD NAHANT SAUGUS	TOTAL	Final FY11 Water Assessment \$385,005 1,805,608 303,713 2,972,346	Water Assessment \$420,825 1,816,156 321,083	Change from FY11 16.2% 0.6%	2,872,853 7,990,129 4,447,740 21,622,817 4,715,220 1,434,012 1,379,633 4,345,280 4,910,670 3,116,054 2,158,037 9,316,303 \$69,352,301 Final FY11 Sewer	2,974,697 7,271,655 4,778,421 21,699,797 4,851,692 1,514,903 1,437,546 4,493,588 5,244,167 3,260,698 2,268,279 9,954,136 \$71,803,127 Preliminary FY12 Sewer	3,5% 2,6% 7,4% 0,4% 2,9% 5,6% 4,2% 3,4% 6,8% 5,3% 6,0% 6,8% 3,5% Percent	2,872,853 7,990,129 4,447,740 21,622,817 4,715,220 1,434,012 1,379,633 4,346,280 4,910,570 3,116,054 2,158,037 9,316,303 \$69,352,301 Final FY11 Combined Assessment \$362,005 1,805,608 303,713	2,974,697 7,271,555 4,778,421 21,699,797 4,851,692 1,514,993 1,437,546 4,493,588 5,244,167 3,280,898 2,288,279 9,954,136 \$71,803,127 Preliminary FY12 Combined Assessment \$420,825 1,816,156 321,083	3.5% 2.6% 7.4% 0.4% 2.9% 5.6% 4.2% 3.4% 6.8% 5.3% 6.0% 6.8% 3.5% 2.8% 2.9% 3.5% 6.0% 6.8% 3.5% 6.0% 6.8% 3.5% 6.0% 6.8% 3.5% 6.0% 6.8% 3.5% 6.0% 6.8% 3.5% 6.0% 6.8%
BEDFORD BRAINTREE BURLINGTON CAMBRIDGE DEDHAM HINGHAM SEWER DISTRICT HOLBROOK NATICK RANDOLPH WALPOLE WESTWOOD WEYMOUTH  MWRA Water-only Customers LYNNFIELD WATER DISTRICT MARBLEHEAD NAHANT SAUGUS SOUTHBOROUGH	TOTAL	Final FY11 Water Assessment \$362,005 1,805,608 303,713 2,972,346 625,916	Water Assessment \$420,825 1,816,156 321,083 2,874,794 722,312	Change from FY11 16.2% 0.6% 5.7% -3.3% 15.4%	2,872,853 7,990,129 4,447,740 21,622,817 4,715,220 1,434,012 1,379,633 4,345,280 4,910,670 3,116,054 2,158,037 9,316,303 \$69,352,301 Final FY11 Sewer	2,974,697 7,271,655 4,778,421 21,699,797 4,851,692 1,514,903 1,437,546 4,493,588 5,244,167 3,260,698 2,268,279 9,954,136 \$71,803,127 Preliminary FY12 Sewer	3,5% 2,6% 7,4% 0,4% 2,9% 5,6% 4,2% 3,4% 6,8% 5,3% 6,0% 6,8% 3,5% Percent	2,872,853 7,990,129 4,447,740 21,622,817 4,715,220 1,434,012 1,379,633 4,346,280 4,910,670 3,116,054 2,158,037 9,316,303 \$69,352,301 Final FY11 Combined Assessment \$362,005 1,805,608 303,713 2,972,346	2,974,697 7,271,555 4,778,421 21,699,797 4,651,692 1,514,903 1,437,546 4,493,588 5,244,167 3,280,898 2,288,279 9,954,136 \$71,803,127  Preliminary FY12 Combined Assessment \$420,825 1,816,156 321,083	3.5% 2.6% 7.4% 0.4% 2.9% 5.6% 4.2% 3.4% 6.8% 5.3% 6.0% 6.8% 3.5% 2 Percent Change from FY11 16.2% 0.6% 5.7% 
BEDFORD BRAINTREE BURLINGTON CAMBRIDGE DEDHAM HINGHAM SEWER DISTRICT HOLBROOK NATICK RANDOLPH WALPOLE WESTWOOD WEYMOUTH  MWRA Water-only Customers LYNNFIELD WATER DISTRICT MARBLEHEAD NAHANT SAUGUS SOUTHBOROUGH SWAMPSCOTT	TOTAL	Final FY11 Water Assessment \$362,005 1,805,608 303,713 625,916 1,462,442	Water Assessment \$420,825 1,816,156 321,083 2,874,794 722,312 1,463,732	Change from FY11 16.2% 0.6% 5.7% -3.3% 15.4%	2,872,853 7,090,129 4,447,740 21,622,817 4,715,220 1,434,012 1,379,633 4,345,280 4,910,670 3,116,054 2,158,037 9,316,303 \$69,352,301 Final FY11 Sewer Assessment	2,974,697 7,271,655 4,778,421 21,699,797 4,851,692 1,514,903 1,437,546 4,493,588 5,244,167 3,260,698 2,268,279 9,954,136 \$71,803,127 Preliminary FY12 Sewer	3,5% 2,6% 7,4% 0,4% 2,9% 5,6% 4,2% 3,4% 6,8% 5,3% 6,0% 6,8% 3,5% Percent	2,872,853 7,990,129 4,447,740 21,622,817 4,715,220 1,434,012 1,379,633 4,346,280 4,910,670 3,116,054 2,158,037 9,316,303 \$69,352,301 Final FY11 Combined Assessment \$362,005 1,805,608 303,713 2,972,346 625,916	2,974,697 7,271,555 4,778,421 21,699,797 4,851,692 1,514,903 1,437,546 4,493,588 5,244,167 3,280,898 2,288,279 9,954,136 \$71,803,127 Preliminary FY12 Combined Assessment \$420,825 1,816,156 321,083 2,874,794 722,312	3.5% 2.6% 7.4% 0.4% 2.9% 5.6% 4.2% 3.4% 6.8% 5.3% 6.0% 6.8% 3.5% Percent Change from FY11 16.2% 0.6%, 5.7%
BEDFORD BRAINTREE BURLINGTON CAMBRIDGE DEDHAM HINGHAM SEWER DISTRICT HOLBROOK NATICK RANDOLPH WALPOLE WESTWOOD WEYMOUTH  MWRA Water-only Customers LYNNFIELD WATER DISTRICT MARBLEHEAD NAHANT SAUGUS SOUTHBOROUGH	TOTAL	Final FY11 Water Assessment \$362,005 1,805,608 303,713 2,972,346 625,916	Water Assessment \$420,825 1,816,156 321,083 2,874,794 722,312	Change from FY11 16.2% 0.6% 5.7% -3.3% 15.4% 0.1% 27.1%	2,872,853 7,090,129 4,447,740 21,622,817 4,715,220 1,434,012 1,379,633 4,345,280 4,910,670 3,116,054 2,158,037 9,316,303 \$69,352,301 Final FY11 Sewer Assessment	2,974,697 7,271,655 4,778,421 21,699,797 4,851,692 1,514,903 1,437,546 4,493,588 5,244,167 3,260,698 2,268,279 9,954,136 \$71,803,127 Preliminary FY12 Sewer	3,5% 2,6% 7,4% 0,4% 2,9% 5,6% 4,2% 3,4% 6,8% 5,3% 6,0% 6,8% 3,5% Percent	2,872,853 7,990,129 4,447,740 21,622,817 4,715,220 1,434,012 1,379,633 4,346,280 4,910,670 3,116,054 2,158,037 9,316,303 \$69,352,301 Final FY11 Combined Assessment \$362,005 1,805,608 303,713 2,972,346 625,916 1,462,442	2,974,697 7,271,555 4,778,421 21,699,797 4,651,692 1,514,903 1,437,546 4,493,588 5,244,167 3,280,998 2,288,279 9,954,136 \$71,803,127 Preliminary FY12 Combined Assessment \$420,825 1,816,156 321,083 2,874,794 722,312	3.5% 2.6% 7.4% 0.4% 2.9% 5.6% 4.2% 3.4% 6.6% 5.3% 6.0% 3.5% 2 Percent Change from FY11 16.2% 0.6% 5.7% 0.6% 5.7%
BEDFORD BRAINTREE BURLINGTON CAMBRIDGE DEDHAM HINGHAM SEWER DISTRICT HOLBROOK NATICK RANDOLPH WALPOLE WESTWOOD WEYMOUTH  MWRA Water-only Customers LYNNFIELD WATER DISTRICT MARBLEHEAD NAHANT SAUGUS SOUTHBOROUGH SWAMPSCOTT		Final FY11 Water Assessment \$382,005 1,805,608 303,713 2,972,346 625,916 1,462,442 1,367,778 \$8,899,808	Water Assessment \$420,825 1,816,156 321,083 2,874,794 722,312 1,463,732 1,738,750 \$9,357,652	Change from FY11  16.2%  0.6%  5.7%  -3.3%  15.4%  0.1%  27.1%	2,872,853 7,090,129 4,447,740 21,622,817 4,715,220 1,434,012 1,379,633 4,345,280 4,910,670 3,116,054 2,158,037 9,316,303 \$69,352,301 Final FY11 Sewer Assessment	2,974,697 7,271,555 4,778,421 21,699,797 4,851,692 1,514,903 1,437,546 4,493,588 5,244,167 3,260,898 2,288,279 9,954,136 \$71,803,127 Preliminary FY12 Sewer Assessment	3,5% 2,6% 7,4% 0,4% 2,9% 5,6% 4,2% 3,4% 6,8% 5,3% 6,0% C,8% 3,5% Percent Change from FY11	2,872,853 7,990,129 4,447,740 21,622,817 4,715,220 1,434,012 1,379,633 4,346,280 4,910,670 3,116,054 2,158,037 9,316,303 \$69,352,301 Final FY11 Combined Assessment \$362,005 1,805,608 303,713 2,972,346 625,916 1,462,442 1,367,778 \$8,899,808	2,974,697 7,271,555 4,778,421 21,699,797 4,851,692 1,514,903 1,437,546 4,493,588 5,244,167 3,280,898 2,288,279 9,954,136 \$71,803,127 Preliminary FY12 Combined Assessment \$420,825 1,816,156 321,083 2,874,794 722,312 1,463,732 1,738,750 \$9,357,662	3.5% 2.6% 7.4% 0.4% 2.9% 5.6% 4.2% 3.4% 6.0% 5.3% 6.0% 6.8% 3.5% 7.0% 6.8% 3.5% 7.0% 6.8% 3.5% 7.0% 6.0%
BEDFORD BRAINTREE BURLINGTON CAMBRIDGE DEDHAM HINGHAM SEWER DISTRICT HOLBROOK NATICK RANDOLPH WALPOLE WESTWOOD WEYMOUTH  MWRA Water-only Customers LYNNFIELD WATER DISTRICT MARBLEHEAD NAHANT SAUGUS SOUTHBOROUGH SWAMPSCOTT	TOTAL	Final FY11 Water Assessment \$362,005 1,805,608 2,972,346 625,916 1,462,442 1,367,778 \$8,899,808 Final FY11	Water Assessment \$420,825 1,816,156 321,083 2,874,794 722,312 1,463,732 1,738,750 \$9,357,652  Preliminary FY12	Change from FY11  16.2%  0.6% 5.7%  -3.3% 15.4%  0.1% 27.1% 5.1%	2,872,853 7,090,129 4,447,740 21,622,817 4,715,220 1,434,012 1,379,633 4,345,280 4,910,670 3,116,054 2,158,037 9,316,303 \$69,352,301 Final FY11 Sewer Assessment	2,974,697 7,271,555 4,778,421 21,699,797 4,851,692 1,514,903 1,437,546 4,493,588 5,244,167 3,260,698 2,268,279 9,954,136 \$71,803,127 Preliminary FY12 Sower Assessment	3,5% 2,6% 7,4% 0,4% 2,9% 5,6% 4,2% 3,4% 6,8% 5,3% 6,0% 6,8% 3,5% Percent Change from FY11	2,872,853 7,990,129 4,447,740 21,622,817 4,715,220 1,434,012 1,379,633 4,346,280 4,910,670 3,116,054 2,158,037 9,316,303 \$69,352,301 Final FY11 Combined Assessment \$362,005 1,805,608 303,713 2,972,346 625,918 1,462,442 1,367,778 \$8,899,808	2,974,697 7,271,555 4,776,421 21,699,797 4,851,692 1,514,903 1,437,546 4,493,588 5,244,167 3,280,898 2,288,279 9,954,136 \$71,803,127 Preliminary FY12 Combined Assessment \$420,825 1,816,156 321,083 2,874,794 722,312 1,463,732	3.5% 2.6% 7.4% 0.4% 2.9% 5.6% 4.2% 3.4% 6.0% 5.3% 6.0% 6.8% 3.5% 7.0% 6.8% 3.5% 7.0% 6.8% 3.5% 7.0% 6.0%
BEDFORD BRAINTREE BURLINGTON CAMBRIDGE DEDHAM HINGHAM SEWER DISTRICT HOLBROOK NATICK RANDOLPH WALPOLE WESTWOOD WEYMOUTH  MWRA Water-only Customers LYNNFIELD WATER DISTRICT MARBLEHEAD NAHANT SAUGUS SOUTHBOROUGH SWAMPSCOTT	TOTAL	Final FY11 Water Assessment \$362,005 1,805,608 303,713 6,925,916 1,462,442 1,367,778 \$8,899,808 Final FY11 Water	Water Assessment \$420,825  1,816,156 321,083 2,874,794 722,312 1,463,732 1,738,750 \$9,357,652  Preliminary FY12 Water	Change from FY11  16.2%  0.6%  5.7%  -3.3%  15.4%  0.1%  27.1%  5.1%  Percent  Change from	2,872,853 7,090,129 4,447,740 21,622,817 4,715,220 1,434,012 1,379,633 4,345,280 4,910,670 3,116,054 2,158,037 9,316,303 \$69,352,301 Final FY11 Sewer Assessment	2,974,697 7,271,555 4,778,421 21,699,797 4,851,692 1,514,903 1,437,546 4,493,588 5,244,167 3,260,998 2,288,279 9,954,136 \$71,803,127 Preliminary FY12 Sewer Assessment	3,5% 2,6% 7,4% 0,4% 2,9% 5,6% 4,2% 3,4% 6,8% 5,3% 6,0% C,8% 3,5% Percent Change from FY11	2,872,853 7,990,129 4,447,740 21,622,817 4,715,220 1,434,012 1,379,633 4,346,280 4,910,670 3,116,054 2,158,037 9,316,303 \$69,352,301 Final FY11 Combined Assessment \$362,005 1,805,608 303,713 2,972,346 625,916 1,462,442 1,367,778 \$8,899,808	2,974,697 7,271,555 4,776,421 21,699,797 4,651,692 1,514,903 1,437,546 4,493,588 5,244,167 3,280,898 2,288,279 9,954,136 \$71,803,127  Preliminary FY12 Combined Assessment \$420,825 1,816,156 321,083 2,874,794 722,312 1,463,732 1,738,750 \$9,357,652	3.5% 2.6% 7.4% 0.4% 2.9% 5.6% 4.2% 3.4% 6.8% 5.3% 6.0% 6.8% 3.5% Percent Change from FY11 16.2% 0.6% 5.7% -3.3% 15.4% 0.1% 27.1% 5.1%
BEDFORD BRAINTREE BURLINGTON CAMBRIDGE DEDHAM HINGHAM SEWER DISTRICT HOLBROOK NATICK RANDOLPH WALPOLE WESTWOOD WEYMOUTH  MWRA Water-only Customers LYNNFIELD WATER DISTRICT MARBLEHEAD NAHANT SAUGUS SOUTHBOROUGH SWAMPSCOTT WESTON	TOTAL	Final FY11 Water Assessment \$362,005 1,805,608 303,713 2,972,346 625,916 1,462,442 1,367,778 \$8,899,808 Final FY11 Water Assessment	Water Assessment \$420,825 1,816,156 321,083 2,874,794 722,312 1,463,732 1,738,750 \$9,357,652 Preliminary FY12 Water Assessment	Change from FY11  16.2%  0.6% 5.7% -3.3% 15.4% 0.1% 27.1% 5.1% Percent Change from FY11	2,872,853 7,090,129 4,447,740 21,622,817 4,715,220 1,434,012 1,379,633 4,345,280 4,910,670 3,116,054 2,158,037 9,316,303 \$69,352,301 Final FY11 Sewer Assessment	2,974,697 7,271,555 4,778,421 21,699,797 4,851,692 1,514,903 1,437,546 4,493,588 5,244,167 3,260,698 2,268,279 9,954,136 \$71,803,127 Preliminary FY12 Sower Assessment	3,5% 2,6% 7,4% 0,4% 2,9% 5,6% 4,2% 3,3% 6,8% 5,3% 6,0% 3,5% Percent Change from FY11	2,872,853 7,990,129 4,447,740 21,622,817 4,715,220 1,434,012 1,379,633 4,346,280 4,910,570 3,116,054 2,158,037 9,316,303 \$69,352,301 Final FY11 Combined Assessment \$362,005 1,805,608 303,713 2,972,346 625,916 1,462,442 1,367,778 \$8,899,808 Final FY11 Combined Assessment	2,974,697 7,271,555 4,776,421 21,699,797 4,851,692 1,514,903 1,437,546 4,493,588 5,244,167 3,280,998 2,288,279 9,954,136 \$71,803,127 Preliminary FY12 Combined Assessment \$420,825 1,816,156 321,083 2,874,794 722,312 1,463,732 1,738,750 \$9,357,652 Preliminary FY11 Combined Assessment	3.5% 2.6% 7.4% 0.4% 2.9% 5.6% 4.2% 5.6% 6.0% 5.3% 6.0% 6.8% 3.5% Percent Change from FY11 16.2% 0.6% 5.7% -3.3% 15.4% 0.1% 27.1% 5.1% 2 Percent Change from FY11
BEDFORD BRAINTREE BURLINGTON CAMBRIDGE DEDHAM HINGHAM SEWER DISTRICT HOLBROOK NATICK RANDOLPH WALPOLE WESTWOOD WEYMOUTH  MWRA Water-only Customers LYNNFIELD WATER DISTRICT MARBLEHEAD NAHANT SAUGUS SOUTHBOROUGH SWAMPSCOTT WESTON  MWRA Partial Water-only Custom DEDHAM-WESTWOOD WATER D	TOTAL	Final FY11 Water Assessment \$382,005 1,805,608 303,713 2,972,346 625,916 1,462,442 1,367,778 \$8,899,808 Final FY11 Water Assessment \$781	Water Assessment \$420,825 1,816,156 321,083 2,874,794 722,312 1,463,732 1,738,750 \$9,357,652 Preliminary FY12 Water Assessment \$46,883	Change from FY11  16.2%  0.6%  5.7%  -3.3%  15.4%  0.1%  27.1%  5.1%  Percent Change from FY11  5902.9%	2,872,853 7,090,129 4,447,740 21,622,817 4,715,220 1,434,012 1,379,633 4,345,280 4,910,670 3,116,054 2,158,037 9,316,303 \$69,352,301 Final FY11 Sewer Assessment	2,974,697 7,271,555 4,778,421 21,699,797 4,851,692 1,514,903 1,437,546 4,493,588 5,244,167 3,260,998 2,288,279 9,954,136 \$71,803,127 Preliminary FY12 Sewer Assessment	3,5% 2,6% 7,4% 0,4% 2,9% 5,6% 4,2% 3,3% 6,8% 5,3% 6,0% 3,5% Percent Change from FY11	2,872,853 7,990,129 4,447,740 21,622,817 4,715,220 1,434,012 1,379,633 4,346,280 4,910,670 3,116,054 2,158,037 9,316,303 \$69,352,301 Final FY11 Combined Assessment \$362,005 1,805,608 303,713 2,972,346 625,918 1,462,442 1,367,778 \$8,899,808 Final FY11 Combined Assessment \$781	2,974,697 7,271,555 4,778,421 21,699,797 4,851,692 1,514,903 1,437,546 4,493,588 5,244,167 3,280,898 2,288,279 9,954,136 \$71,803,127 Preliminary FY12 Combined Assessment \$420,825 1,816,156 321,083 2,874,794 722,312 1,463,732 1,738,750 \$9,357,652 Preliminary FY2 Combined Assessment \$46,8383	3.5% 2.6% 7.4% 0.4% 2.9% 5.6% 4.2% 3.4% 6.0% 5.3% 6.0% 6.8% 3.5% 7.0% 7.0% 7.1%
BEDFORD BRAINTREE BURLINGTON CAMBRIDGE DEDHAM HINGHAM SEWER DISTRICT HOLBROOK NATICK RANDOLPH WALPOLE WESTWOOD WEYMOUTH  MWRA Water-only Customers LYNNFIELD WATER DISTRICT MARBLEHEAD NAHANT SAUGUS SOUTHBOROUGH SWAMPSCOTT WESTON  MWRA Partial Water-only Custom DEDHAM-WESTWOOD WATER D	TOTAL	Final FY11 Water Assessment \$362,005 1,805,608 303,713 2,972,346 525,916 1,462,442 1,367,778 \$8,899,808 Final FY11 Water Assessment \$781 169,958	Water Assessment \$420,825 1,816,156 321,083 2,874,794 722,312 1,463,732 1,738,730 \$9,357,652  Preliminary FY12 Water Assessment \$46,863 201,055	Change from FY11  16.2%  0.6%  5.7%  -3.3%  15.4%  0.1%  27.1%  5.1%  Percent Change from FY11  5902.9%  16.3%	2,872,853 7,090,129 4,447,740 21,622,817 4,715,220 1,434,012 1,379,633 4,345,280 4,910,670 3,116,050 2,158,037 9,316,303 \$69,352,301 Final FY11 Sewer Assessment	2,974,697 7,271,555 4,778,421 21,699,797 4,851,692 1,514,903 1,437,546 4,493,588 5,244,167 3,260,998 2,288,279 9,954,136 \$71,803,127 Preliminary FY12 Sewer Assessment	3,5% 2,6% 7,4% 0,4% 2,9% 5,6% 4,2% 3,3% 6,8% 5,3% 6,0% 3,5% Percent Change from FY11	2,872,853 7,990,129 4,447,740 21,622,817 4,715,220 1,434,012 1,379,633 4,346,280 4,910,670 3,116,054 2,158,037 9,316,303 \$69,352,301 Final FY11 Combined Assessment \$362,005 1,805,608 303,713 2,972,346 625,916 1,462,442 1,367,778 \$8,899,808 Final FY11 Combined Assessment \$781 169,958	2,974,697 7,271,555 4,776,421 21,699,797 4,651,692 1,514,903 1,437,546 4,493,588 5,244,167 3,280,898 2,288,279 9,954,136 \$71,803,127 Preliminary FY12 Combined Assessment \$420,825 1,816,156 321,083 2,874,794 722,312 1,463,732 1,738,750 \$9,357,652 Preliminary FY11 Combined Assessment \$45,883	3.5% 2.6% 7.4% 0.4% 2.9% 5.6% 4.2% 3.4% 6.8% 5.3% 6.0% 6.8% 3.5% Percent Change from FY11 16.2% 0.6% 5.7% -3.3% 15.4% 0.1% 27.1% 5.1% 2 Percent Change from FY11 5.1% 5.1%
BEDFORD BRAINTREE BURLINGTON CAMBRIDGE DEDHAM HINGHAM SEWER DISTRICT HOLBROOK NATICK RANDOLPH WALPOLE WESTWOOD WEYMOUTH  MWRA Water-only Customers LYNNFIELD WATER DISTRICT MARBLEHEAD NAHANT SAUGUS SOUTHBOROUGH SWAMPSCOTT WESTON  MWRA Partial Water-only Custom DEDHAM-WESTWOOD WATER D LYNN (LWSC) MARLBOROUGH	TOTAL	Final FY11 Water Assessment \$362,005 1,805,608 303,713 2,972,346 525,916 1,462,442 1,367,778 \$6,899,808 Final FY11 Water Assessment \$781 169,958 2,390,943	Water Assessment \$420,825 1,816,156 321,083 2,874,794 722,312 1,463,732 1,738,750 \$9,357,652  Preliminary FY12 Water Assessment \$46,883 201,055 2,944,041	Change from FY11  16.2%  0.6% 5.7% -3.3% 15.4% 0.1% 27.1% 5.1% Percent Change from FY11 5902.9% 16.3% 23.1%	2,872,853 7,990,129 4,447,740 21,622,817 4,715,220 1,434,012 1,379,633 4,345,280 4,910,670 3,116,054 2,158,037 9,316,303 \$69,352,301 Final FY11 Sewer Assessment	2,974,697 7,271,555 4,778,421 21,699,797 4,851,692 1,514,903 1,437,546 4,493,588 5,244,167 3,260,998 2,288,279 9,954,136 \$71,803,127 Preliminary FY12 Sewer Assessment	3,5% 2,6% 7,4% 0,4% 2,9% 5,6% 4,2% 3,3% 6,8% 5,3% 6,0% 3,5% Percent Change from FY11	2,872,853 7,990,129 4,447,740 21,622,817 4,715,220 1,434,012 1,379,633 4,346,280 4,910,670 3,116,054 2,158,037 9,316,303 \$69,352,301 Final FY11 Combined Assessment \$362,005 1,805,608 303,713 2,972,346 625,916 1,462,442 1,367,778 \$8,899,808 Final FY11 Combined Assessment \$7811 169,958	2,974,697 7,271,555 4,776,421 21,699,797 4,851,692 1,514,903 1,437,546 4,493,588 5,244,167 3,280,898 2,288,279 9,954,136 \$71,803,127 Preliminary FY12 Combined Assessment \$420,825 1,816,156 321,083 2,874,794 722,312 1,463,732 1,738,750 \$9,357,652 Preliminary FY1: Combined Assessment \$420,825 2,874,794 722,312 1,463,732 1,738,750 \$9,357,652	3.5% 2.6% 7.4% 0.4% 2.9% 5.6% 4.2% 3.4% 6.8% 5.3% 6.8% 3.5% Percent Change from FY11 16.2% 0.6% 5.7% 0.1% 27.1% 5.1% Percent Change from FY11 16.2% 0.1% 27.1% 5.1%
BEDFORD BRAINTREE BURLINGTON CAMBRIDGE DEDHAM HINGHAM SEWER DISTRICT HOLBROOK NATICK RANDOLPH WALPOLE WESTWOOD WEYMOUTH  MWRA Water-only Customers LYNNFIELD WATER DISTRICT MARBLEHEAD NAHANT SAUGUS SOUTHBOROUGH SWAMPSCOTT WESTON  MWRA Partial Water-only Custom DEDHAM-WESTWODD WATER D LYNN (LWSC) MARLBOROUGH	TOTAL	Final FY11 Water Assessment \$362,005 1,805,608 303,7136 625,916 1,462,442 1,367,778 \$8,899,808 Final FY11 Water Assessment \$781 169,956 2,390,943 793,981	Water Assessment \$420,825 1,816,156 321,083 2,874,794 722,312 1,463,732 1,738,750 \$9,357,652  Preliminary FY12 Water Assessment \$46,883 201,055 2,944,041 741,904	Change from FY11  16.2%  0.6% 5.7% -3.3% 15.4% 0.1% 27.1% 5.1%  Percent Change from FY11 5902.9% 23.1% -6.6%	2,872,853 7,090,129 4,447,740 21,622,817 4,715,220 1,434,012 1,379,633 4,345,280 4,910,670 3,116,054 2,158,037 9,316,303 \$69,352,301 Final FY11 Sewer Assessment Final FY11 Sewer Assessment	2,974,697 7,271,555 4,778,421 21,699,797 4,851,692 1,514,903 1,437,546 4,493,588 5,244,167 3,260,998 2,288,279 9,954,136 \$71,803,127 Preliminary FY12 Sewer Assessment	3,5% 2,6% 7,4% 0,4% 2,9% 5,6% 4,2% 3,3% 6,8% 5,3% 6,0% 3,5% Percent Change from FY11	2,872,853 7,990,129 4,447,740 21,622,817 4,715,220 1,434,012 1,379,633 4,346,280 4,910,570 3,116,054 2,158,037 9,316,303 \$69,352,301 Final FY11 Combined Assessment \$362,005 1,805,608 303,713 2,972,346 625,916 1,462,442 1,367,778 \$8,899,808 Final FY11 Combined Assessment \$781 169,958 2,390,943 793,981	2,974,697 7,271,555 4,776,421 21,699,797 4,851,692 1,514,903 1,437,546 4,493,588 5,244,167 3,280,898 2,288,279 9,954,136 \$71,803,127 Preliminary FY12 Combined Assessment \$420,825 1,816,156 321,083 2,874,794 722,312 1,463,732 1,738,750 \$9,357,652 Preliminary FY1: Combined Assessment \$46,883 201,055 2,944,041 741,904	3.5% 2.6% 7.4% 0.4% 2.9% 5.6% 4.2% 3.4% 6.6% 5.3% 6.0% 3.5% 8.8% 3.5% Percent Change from FY11 16.2% 0.6% 5.7% -3.3% 15.4% 0.1% 27.1% 5.1% 2 Percent Change from FY11 3 5902.9% 18.3% 23.1% 4 -6.6%
BEDFORD BRAINTREE BURLINGTON CAMBRIDGE DEDHAM HINGHAM SEWER DISTRICT HOLBROOK NATICK RANDOLPH WALPOLE WESTWOOD WEYMOUTH  MWRA Water-only Customers LYNNFIELD WATER DISTRICT MARBLEHEAD NAHANT SAUGUS SOUTHBOROUGH SWAMPSCOTT WESTON  MWRA Partial Water-only Custom DEDHAM-WESTWOOD WATER D LYNN (LWSC) MARLBOROUGH	TOTAL ners	Final FY11 Water Assessment 303,713 2,972,346 625,916 1,462,442 1,367,778 4,889,808 Final FY11 Water Assessment \$781 169,958 2,390,943 793,981 392,317	Water Assessment \$420,825 1,816,156 321,083 2,874,794 722,312 1,463,732 1,738,750 \$9,357,652  Preliminary FY12 Water Assessment \$46,883 201,055 2,944,041 741,904 661,250	Change from FY11  16.2%  0.6%  5.7%  -3.3%  15.4%  0.1%  27.1%  5.1%  Percent  Change from FY11  5902.9%  16.3%  23.1%  -6.6%  68.5%	2,872,853 7,090,129 4,447,740 21,622,817 4,715,220 1,434,012 1,379,633 4,345,280 4,910,670 3,116,054 2,158,037 9,316,303 \$69,352,301 Final FY11 Sewer Assessment	2,974,697 7,271,555 4,778,421 21,699,797 4,851,692 1,514,903 1,437,546 4,493,588 5,244,167 3,260,998 2,288,279 9,954,136 \$71,803,127 Preliminary FY12 Sewer Assessment	3,5% 2,6% 7,4% 0,4% 2,9% 5,6% 4,2% 3,3% 6,8% 5,3% 6,0% 3,5% Percent Change from FY11	2,872,853 7,990,129 4,447,740 21,622,817 4,715,220 1,434,012 1,379,633 4,346,280 4,910,670 3,116,054 2,158,037 9,316,303 \$69,352,301 Final FY11 Combined Assessment \$362,005 1,805,608 303,713 2,972,346 625,916 1,462,442 1,367,778 \$8,899,808 Final FY11 Combined Assessment \$781 169,958 2,390,943 793,981 392,317	2,974,697 7,271,555 4,778,421 21,699,797 4,851,692 1,514,903 1,437,546 4,493,588 5,244,167 3,280,898 2,288,279 9,954,136 \$71,803,127 Preliminary FY12 Combined Assessment \$420,825 1,816,156 321,083 2,874,794 722,312 1,463,732 1,738,756 \$9,357,652 Preliminary FY2 Combined Assessment \$420,825 2,874,794 722,312 1,463,732 1,738,756 \$9,357,652 Preliminary FY12 Combined Assessment \$46,883 201,055 2,944,041 741,904 681,250	3.5% 2.6% 7.4% 0.4% 2.9% 5.6% 4.2% 3.4% 6.8% 5.3% 6.0% 6.8% 3.5% Percent Change from FY11 16.2% 0.6% 5.7% -3.3% 15.4% 0.1% 2.1.% 5.1% 2 Percent Change from FY11 590.9% 5.1% 5.1% 5.1% 5.1% 5.1% 5.1% 6.5% 6.5% 6.5% 6.5% 6.5%
BEDFORD BRAINTREE BURLINGTON CAMBRIDGE DEDHAM HINGHAM SEWER DISTRICT HOLBROOK NATICK RANDOLPH WALPOLE WESTWOOD WEYMOUTH  MWRA Water-only Customers LYNNFIELD WATER DISTRICT MARBLEHEAD NAHANT SAUGUS SOUTHBOROUGH SWAMPSCOTT WESTON  MWRA Partial Water-only Custom DEDHAM-WESTWODD WATER D LYNN (LWSC) MARLBOROUGH	TOTAL	Final FY11 Water Assessment \$362,005 1,805,608 303,7136 625,916 1,462,442 1,367,778 \$8,899,808 Final FY11 Water Assessment \$781 169,956 2,390,943 793,981	Water Assessment \$420,825 1,816,156 321,083 2,874,794 722,312 1,463,732 1,738,750 \$9,357,652  Preliminary FY12 Water Assessment \$46,883 201,055 2,944,041 741,904 661,250 \$4,595,133	Change from FY11  16.2%  0.6% 5.7% -3.3% 15.4% 0.1% 27.1% 5.1% Percent Change from FY11 5902.9% 18.3% 23.1% -6.6% 68.5% 22.5%	2,872,853 7,090,129 4,447,740 21,622,817 4,715,220 1,434,012 1,379,633 4,345,280 4,910,670 3,116,054 2,158,037 9,316,303 \$69,352,301 Final FY11 Sewer Assessment	2,974,697 7,271,555 4,778,421 21,699,797 4,851,692 1,514,903 1,437,546 4,493,588 5,244,167 3,260,998 2,288,279 9,954,136 \$71,803,127 Preliminary FY12 Sewer Assessment	3,5% 2,6% 7,4% 0,4% 2,9% 5,6% 4,2% 3,4% 6,8% 5,3% 6,0% Change from FY11  Percent Change from FY11	2,872,853 7,990,129 4,447,740 21,622,817 4,715,220 1,434,012 1,379,633 4,346,280 4,910,670 3,116,054 2,158,037 9,316,303 \$69,352,301 Final FY11 Combined Assessment \$362,005 1,805,608 303,713 2,972,346 625,916 1,462,442 1,367,778 \$8,899,808 Final FY11 Combined Assessment \$781 169,958 2,390,943 793,991 392,317 \$3,747,980	2,974,697 7,271,555 4,776,421 21,699,797 4,651,692 1,514,903 1,437,546 4,493,588 5,244,167 3,280,898 2,288,279 9,954,136 \$71,803,127 Preliminary FY12 Combined Assessment \$420,825 1,816,156 321,083 2,674,794 722,312 1,463,732 1,738,756 \$9,357,652 Preliminary FY11 Combined Assessment \$468,833 2,944,041 741,904 661,255 \$4,595,133	3.5% 2.6% 7.4% 0.4% 2.9% 5.6% 4.2% 3.4% 6.8% 5.3% 6.0% 6.8% 3.5% 2 Percent Change from FY11 16.2% 5.7% -3.3% 15.4% 0.1% 27.1% 5.7% 5.1% 2 Percent Change from FY11 5902.9% 6 18.3% 2 23.1% 6 18.3% 2 23.1%



#### The City of REVERE, MASSACHUSETTS

Office of the Mayor 281 Broadway, Revere, MA 02151 (781) 286-8110 Fax (781) 286-8199 EXHIBIT 12

OMAS G. AMBROSINO Mayor

March 29, 2011

Mr. Donald P. St. Marie
Department of Environmental Protection
Division of Municipal Services
One Winter Street, 5<sup>th</sup> Floor
Boston, Massachusetts 02108

Re:

City of Revere, Massachusetts

Summary of Project Cost Allocation - CWSRF-3410

Contract Nos. WW-001 & WW-002

Dear Mr. St Marie:

The City of Revere recently advertised and received bids for two construction contracts included in CY-2010 Clean Water State Revolving Fund (CWSRF) Project No. 3410. The information regarding these projects and a request to award the construction contracts was recently submitted to the Massachusetts Department of Environmental Protection (MA DEP) under separate cover. The intent of this letter is to provide a summary of total project costs and the allocation between the CWSRF program and other available City funding for ineligible costs.

The City intends to award both construction contracts for a total project cost of \$7,234,349 along with the required Technical Services and Police Details in accordance with the attached Revised Project Cost Estimate Summary (dated March 7, 2011). The approved CY-2010 CWSRF Loan Amount is \$6,750,000. The intent of this letter is to notify MA DEP that ineligible project costs for Technical Services (\$250,000) and for Police Details (\$234,349) will be funded through the City's water and sewer enterprise fund.

If you have any questions or require additional information, please do not hesitate to contact me at (781) 286-8100.

ontact me at (781) 280-8100.

Thomas G. Ambrosino

Mayor

CC:

Mr. Frank Stringi, Director of Planning and Community Development

Mr. Donald Goodwin, Superintendent of Public Works

Mr. George Anzuoni, Director of Finance

Mr. Robert Button/Mr. Steven Callahan, CDM

### CITY OF REVERE

Program and Operating Budget

# ENTERPRISE FUND FISCAL YEAR 2012 BUDGET

# City of Revere Water & Sewer Enterprise Fund - FY 2012

A. Costs Appropriated in Enterprise Fund		
Salaries and Wages	900,513	
Expenses	2,030,576	
Assessments Water	4,128,534	
Assessments Sewer	9,284,906	
	16,344,529	
B. Costs Appropriated in General Fund Transferred		
to Enterprise Fund		
Health Insurance	363,228	
Pensions	323,587	
Shared Employees	934,886	
Shared Facilities	723,232	
Debt & Interest	1,005,510	
P.S.M Outside Meter Credit	289,000	
Discount - Senior	<u>193,000</u>	
m	3,832,443	20.45.25
Total Costs:		20,176,972
C. General Fund Subsidy		
Revenue - from Rate	20,176,972	
Less Total Costs	20,176,972	
Total General Fund Subsidy:	0	
D. Source of Funding for Costs Appropriated in		
D. Source of Funding for Costs Appropriated in <a href="Enterprise Fund">Enterprise Fund</a>		
	20,176,972	
Enterprise Fund	20,176,972	
Enterprise Fund Revenue		
Enterprise Fund Revenue Taxation	0	
Enterprise Fund Revenue Taxation Free Cash	0	

COLLECTOR / TREASURER			
Appropriations:	Dept. Rec. 2012	Mayor Rec. 2012	Difference Mayor/ Dept.
Summary of Debt Service - FY 2012 Control Account: Bonded Debt			
Principal Payments on Outstanding Bonded Indebtedness (Enterprise Fund)	847,100	847,100 *	
Totals:	847,100	<u>847,100</u> <b>(2)</b>	0
Previous Year Appropriation	696,783	Diff. Prev:	150,317
Control Account: Bonded Debt - Interest			
Interest Payments on Outstanding Bonded Indebtedness and Temporary Borrowing (Enterprise Fund)	158,410	158,410 *	
Totals:	<u>158,410</u>	<u>158,410</u> (2)	0
Previous Year Appropriation	100,613	Diff. Prev:	57,797

2012

**DIRECTOR OF FINANCE** 

**DEPARTMENT:** 

<sup>\*</sup> Note: Although Debt & Interest amounts are listed in the Collector/Treasure budget, the cost associated will be included in the Enterprise Fund figures and not included as part of the tax levy.

<sup>(2)</sup> See Appendix, Exhibit 2

**DEPARTMENT:** 

## PUBLIC WORKS -Sewer and Water Billing Division

2012

**Salaries and Wages:** 

Desition	Number		New	Salary	Dept. Rec.	Mayor Rec.	Difference Mayor/
Position	Req.	Status	Y or N	Rate	2012	2012	Dept.
Assist Director W/S Billing (26 yr step)	1	Appointed	N	46,234	46,234	45,139	(1,094)
Supervisor (26 yr step)	1	Civil Service	N	51,314	51,314	51,314	
Foreman	1	Civil Service	N	43,368	43,368	43,368	
Water Meter Maint. Craftsman	1	Civil Service	N	41,309	41,309	41,309	
Principal Clerk (26 yr step)	1	Appointed	N	41,369	41,369	40,390	(979)
Clerk & Typist	1	Civil Service	N	34,330	34,330	33,517	(813)
6% Differential - Meter Reader					0	0	
CDL Stipend					3,000	3,000	
Overtime					10,000	8,000	(2,000)
Longevity					14,400	14,208	(192)
Educational Incentive					3,849	3,849	0
Sick Leave Buy Back					5,311	5,252	(59)
		TOTALS:			294,482	<u>289,346</u>	(5,137)
	Previous	Year Appropriation:			281,715	Diff. Prev:	7,631

DEPARTMENT: PUBLIC WORKS - 2012
Sewer and Water Billing Division

Ap	pr	op	ria	tio	ns:
----	----	----	-----	-----	-----

дриорнацона.		Dept. Rec. 2012	Mayor Rec. 2012	Difference Mayor/ Dept.
Summary of Personal Services Control Account: Clothing Allowance	FY 2012	2012	20.2	Бори
Clothing Allowance for 3 Employees @ As per Contract.	1100 per Employee	4,400	4,400	
·	Totals:	<u>4,400</u>	<u>4,400</u>	0
	Previous Year Appropriation:	3,150	Diff. Prev:	1,250
Control Account: Stipends				
Water Facility Grade 2D License at \$4 Travel Allowance (1) @ 166.67/month		0 2,000	0 2,000	
	Totals:	2,000	2,000	0
	Previous Year Appropriation:	2,000	Diff. Prev:	0
Summary of Materials and Supplies Control Account: Office Supplies	FY 2012			
Office Supplies, Telephone Service, A	larm Service, Etc.	7,060	7,060	
	Totals:	<u>7,060</u>	<u>7,060</u>	0
	Previous Year Appropriation:	7,845	Diff. Prev:	(785)
Control Account: Equipment & Supplie	es			
Services and Supplies for Water/Sew	er Billing Processing.	47,007	47,007	
	Totals:	47,007	<u>47,007</u>	0
	Previous Year Appropriation:	52,230	Diff. Prev:	(5,223)

DEPARTMENT: PUBLIC WORKS - 2012
Sewer and Water Billing Division

Appropriations:		Dept. Rec. 2012	Mayor Rec. 2012	Difference Mayor/ Dept.
Summary of Purchase of Services Control Account: Water Assessment	FY 2012			200
Water Charged to the City of Revere by the M.W.R.A.		4,128,534	4,128,534 (11)	
	Totals:	4,128,534	4,128,534	0
	Previous Year Appropriation:	4,086,484	Diff. Prev:	42,050
Control Account: Sewer Assessment				
Sewer Charged to the City of Revere b	by the M.W.R.A.	9,284,906	9,284,906 (11)	
	Totals:	9,284,906	9,284,906	0
	Previous Year Appropriation:	9,551,140	Diff. Prev:	(266,234)
Control Account: Safe Water Drinking	Assessment			
To meet assessment charged by D.E.I Water Drinking Act.	P. for the Mass Safe	15,400	15,400	
	Totals:	15,400	<u>15,400</u>	0
	Previous Year Appropriation:	15,400	Diff. Prev:	0

DEPARTMENT: PUBLIC WORKS - 2012
Sewer and Water Billing Division

Appropriations:		Dept. Rec. 2012	Mayor Rec. 2012	Difference Mayor/ Dept.
Control Account: Lead Test and	Consumer Education, Water Conservation			
Lead Testing in schools and Educ	cational Materials	0	0	
	Totals:	<u>0</u>	<u>0</u>	0
	Previous Year Appropriation:	0	Diff. Prev:	0
Control Account: Computer Servi	ices			
Annual fees for Liogicon, Pitney E	Bowes & Ikon Capital	7,695	7,695	
	Totals:	<u>7,695</u>	<u>7,695</u>	0
	Previous Year Appropriation:	8,552	Diff. Prev:	(857)
PUBLIC WORKS - SEWER & WA	ATER BILLING - DEPARTMENTAL TOTALS			
CURRENT YEAR RECOMME	ENDATION:	<u>13,791,484</u>	13,786,348 *	(5,136)
PREVIOUS YEAR APPROPR	NATION:	14,008,516	Diff. Prev:	(222,168)

<sup>\*</sup> Note: The total costs of this department will be included in the enterprise fund figures and not included as part of the tax levy.

DEPARTMENT: PUBLIC WORKS - Sewer Division 2012

Salaries and Wages: Labor Force

Position	Number Req.	Personnel Status	New Y or N	Salary Rate	Dept. Rec. 2012	Mayor Rec. 2012	Difference Mayor/ Dept.
Supervisor	1	Civil Service	N	48,880	48,880	48,880	
Working Foreman	2	Civil Service	N	43,368	86,736	86,736	
Water Maintenance Craftsman	1	Civil Service	N	41,309	41,309	41,309	
CDL Stipend					4,000	4,000	
Overtime - Work Force					60,000	60,000	
Longevity					0	0	
Sick Leave Buy Back					3,402	3,402	
Educational Incentive					0	0	
		TOTALS:			244,327	244,327	0
	Previous	Year Appropriation:			125,311	Diff. Prev:	119,016

DEPARTMENT:	PUBLIC WORKS - Sewer Division		2012	
Appropriations:  Summary of Personal Services Control Account: Clothing Allowance	FY 2012	Dept. Rec. 2012	Mayor Rec. 2012	Difference Mayor/ Dept.
Clothing Allowance for 4 Employees @ As per Contract.	∄ 1100 per Employee,	4,400	4,400	
	Totals:	<u>4,400</u>	<u>4,400</u>	0
	Previous Year Appropriation:	2,100	Diff. Prev:	2,300
Control Account: Stipends				
Water Facility Grade 2D License at \$4	8.00/week per employee	7,500	7,500	
	Totals:	<u>7,500</u>	<u>7,500</u>	0
	Previous Year Appropriation:	5,000	Diff. Prev:	2,500
Summary of Materials and Supplies Control Account: Miscellaneous Tools	FY 2012 s & Equipment			
Brooms, Jackhammers, Rakes, Flashl	lights, Drills, Etc.	4,000	2,400	
	Totals:	<u>4,000</u>	<u>2,400</u>	(1,600)
	Previous Year Appropriation:	2,400	Diff. Prev:	0
Control Account: Building Maintenand	ce			
Maintenance of Facilities Housing Sev Pump Station Repairs.	ver Equipment and	85,000	68,000	
	Totals:	85,000	<u>68,000</u>	(17,000)
	Previous Year Appropriation:	68,000	Diff. Prev:	0

**DEPARTMENT:** 

#### **PUBLIC WORKS - Sewer Division**

2012

**Appropriations:** 

		Dept. Rec. 2012	Mayor Rec. 2012	Difference Mayor/ Dept.
Control Account: Maintenar	nce of Equipment			
Maintenance, Parts and Rep	pairs to Sewer Division Equip.	24,000	24,000	
	Totals:	24,000	<u>24,000</u>	0
	Previous Year Appropriation:	24,000	Diff. Prev:	0
Control Account: Sewer Su	pplies			
Materials and Supplies, Pipe for Sewer Repair and Service	es, Repair Clamps, Misc. Parts ce.	12,000	12,000	
	Totals:	<u>12,000</u>	12,000	0
	Previous Year Appropriation:	12,000	Diff. Prev:	0
Control Account: Materials				
Materials and Supplies for S Installation.	Sewer Repair and	36,000	36,000	
	Totals:	36,000	<u>36,000</u>	0
	Previous Year Appropriation:	36,000	Diff. Prev:	0

DEPARTMENT:	PUBLIC WORKS - Sewer Division		2012	
Appropriations:		Dept. Rec. 2012	Mayor Rec. 2012	Difference Mayor/ Dept.
Control Account: Catch Basin Cleanin	g			
Cleaning of catch basins(storm drains) throughout the City of Revere		40,000	40,000	
	Totals:	40,000	40,000	0
	Previous Year Appropriation:	40,000	Diff. Prev:	0
Control Account: Culvert Cleaning				
Cleaning of Culverts & mowing of phra	gmities throughout City of Revere	40,000	40,000	
	Totals:	<u>40,000</u>	40,000	0
	Previous Year Appropriation:	40,000	Diff. Prev:	0
Control Account: Gas & Oil				
Gas & Oil for Vehicle		35,000	35,000	
	Totals:	<u>35,000</u>	<u>35,000</u>	0
	Previous Year Appropriation:	25,000	Diff. Prev:	10,000

DEPARTMENT:	PUBLIC WORKS - Sewer Division		2012	
Appropriations:		Dept. Rec. 2012	Mayor Rec. 2012	Difference Mayor/
Summary of Capital Outlay	FY 2012	2012	2012	Dept.
Control Account: Capital Improvemen	nts			
Consultant Work; Cleaning, televis     (As required by Dept. of Justice Control		500,000	500,000	
2.) Wet-Well cleaning of sewer pump	·	75,000	75,000	
3.) CDM Engineering Contract		250,000	250,000 <b>(12)</b>	
4.) Police Details of Construction		234,349	234,349 <b>(12)</b>	
	Totals:	1,059,349	1,059,349	0
	Previous Year Appropriation:	825,000	Diff. Prev:	234,349
PUBLIC WORKS - SEWER DIVISION	N - DEPARTMENTAL TOTALS			
CURRENT YEAR RECOMMEND	ATION:	<u>1,591,576</u>	<u>1,572,976</u> *	(18,600)
PREVIOUS YEAR APPROPRIAT	ION:	1,204,811	Diff. Prev:	368,165

See Appendix, Exhibit 12 (12)

Note: The total costs of this department will be included in the enterprise fund figures and not included as part of the tax levy.

**DEPARTMENT:** 

#### PUBLIC WORKS - Water Division

2012

Salaries and Wages:

Labor Force

Position	Number Req.	Personnel Status	New Y or N	Salary Rate	Dept. Rec. 2012	Mayor Rec. 2012	Difference Mayor/ Dept.
Enterprise General Foreman	1 Ci	vil Service	N	66,310	66,310	66,310	
Foreman	1 Ci	vil Service	N	43,368	43,368	43,368	
Water Maintenance Craftsman	3 Ci	vil Service	N	41,309	123,926	123,926	
Overtime - Work Force					100,000	100,000	0
Stipends/Water Licenses					13,500	13,500	
CDL Stipend					5,000	5,000	
Longevity					9,700	9,700	
Sick Leave Buy Back					5,035	5,035	
Educational Incentive					0	0	
	то	OTALS:			366,840	<u>366,840</u>	0
	Previous Ye	ear Appropriation:			437,318	Diff. Prev:	(70,478)

DEPARTMENT:	PUBLIC WORKS - Water Division		2012	
Appropriations:		Dept. Rec. 2012	Mayor Rec. 2012	Difference Mayor/
Summary of Personal Services Control Account: Clothing Allowance	FY 2012	2012	2012	Dept.
Clothing Allowance for 5 Employees @ As per Contract.	2 1100 per Employee,	5,500	5,500	
	Totals:	<u>5,500</u>	<u>5,500</u>	0
	Previous Year Appropriation:	7,350	Diff. Prev:	(1,850)
Control Account: Academic Achievement				
Continuing Education as Mandated by the DEP		2,500	2,500	
	Totals:	2,500	<u>2,500</u>	0
	Previous Year Appropriation:	2,500	Diff. Prev:	0
Summary of Purchase of Services Control Account: Building Maintenance	FY 2012 e & Repair			
Maintenance of Facilities Housing War Stations, Etc.	ter Equipment, Pumping	23,600	23,600	
	Totals:	23,600	23,600	0
	Previous Year Appropriation:	23,600	Diff. Prev:	0

DEPARTMENT:	PUBLIC WORKS - Water Division		2012		
Appropriations:		Dept. Rec. 2012	Mayor Rec. 2012	Difference Mayor/ Dept.	
Control Account: Maintenance/New Eqipment					
Maintenance, Parts and Minor Repairs Major Maintenance and repairs; New		25,000 0	25,000 0		
	Totals:	<u>25,000</u>	<u>25,000</u>	0	
	Previous Year Appropriation:	205,700	Diff. Prev:	(180,700)	
Control Account: Leak Detection					
Coverage of costs incurred during Lea Survey mandated by the MWRA regul performed every other year.		12,765	12,765		
	Totals:	<u>12,765</u>	<u>12,765</u>	0	
	Previous Year Appropriation:	12,317	Diff. Prev:	448	

DEPARTMENT:	PUBLIC WORKS - Water Division		2012	
Appropriations:		Dept. Rec. 2012	Mayor Rec. 2012	Difference Mayor/ Dept.
Summary of Materials and Supplies Control Account: Water Services	FY 2012			
Copper coils, Fire Hydrants, Bands for Miscellaneous Parts and Supplies for \		36,000	36,000	
	Totals:	36,000	<u>36,000</u>	0
	Previous Year Appropriation:	36,000	Diff. Prev:	0
Control Account: Materials				
Materials and Supplies for Water Repart of New Lines.	airs and Installations	40,000	40,000	
	Totals:	40,000	40,000	0
	Previous Year Appropriation:	40,000	Diff. Prev:	0
Control Account: Gas & Oil				
Gas & Oil for Vehicles		35,000	35,000	
	Totals:	<u>35,000</u>	<u>35,000</u>	0
	Previous Year Appropriation:	25,000	Diff. Prev:	10,000

DEPARTMENT:	PUBLIC WORKS - Water Division		2012	
Appropriations:		Dept. Rec. 2012	Mayor Rec. 2012	Difference Mayor/ Dept.
Control Account: Miscellaneous To	pols & Equipment			
Brooms, Jackhammers, Rakes, Fla Water Department.	ashlights, Drills for Use in	8,000	8,000	
	Totals:	8,000	<u>8,000</u>	0
	Previous Year Appropriation:	8,000	Diff. Prev:	0
Summary of Capital Outlay	FY 2012			
Control Account: Improvements				
Removal of Excavation Materials DCR Water Line Payment		180,000 250,000	180,000 250,000	
	Totals:	430,000	<u>430,000</u>	0
	Previous Year Appropriation:	350,000	Diff. Prev:	80,000
PUBLIC WORKS - WATER DIVISI	ON - DEPARTMENTAL TOTALS			
CURRENT YEAR RECOMMEN	IDATION:			
		<u>985,205</u>	<u>985,205</u> *	0
PREVIOUS YEAR APPROPRIA	ATION:			(100
		1,147,785	Diff. Prev:	(162,580)

<sup>\*</sup> Note: The total costs of this department will be included in the enterprise fund figures and not included as part of the tax levy.