







# Diabetes Update Focusing on GLP-1s + SGLT-2s

Elisabeth Fowlie Mock, MD, MPH
Charles Pattavina, MD



### **Disclosures**

- MICIS does not accept any money from pharmaceutical companies nor ineligible companies
- None of the individuals in control of content for this activity have relevant financial relationships to disclose
- > I have no conflicts of interest
- Off-label use of GLP-1s is pointed out
- This activity has been planned and implemented in accordance with the accreditation requirements and policies of the Accreditation Council for Continuing Medical Education (ACCME) through the joint providership of the Maine Medical Education Trust and the Maine Independent Clinical Information Service (MICIS). The Maine Medical Education Trust is accredited by the Maine Medical Association Committee on Continuing Medical Education and Accreditation to provide continuing medical education for physicians.



# **Learning Objectives**

At the end of this presentation, learners should be able to:

- Analyze strategies for diabetes prevention
- ➤ Investigate the pharmacology of the diabetes drug classes: GLP-1s and SGLT-2s
- > Formulate a framework for comprehensive diabetes care



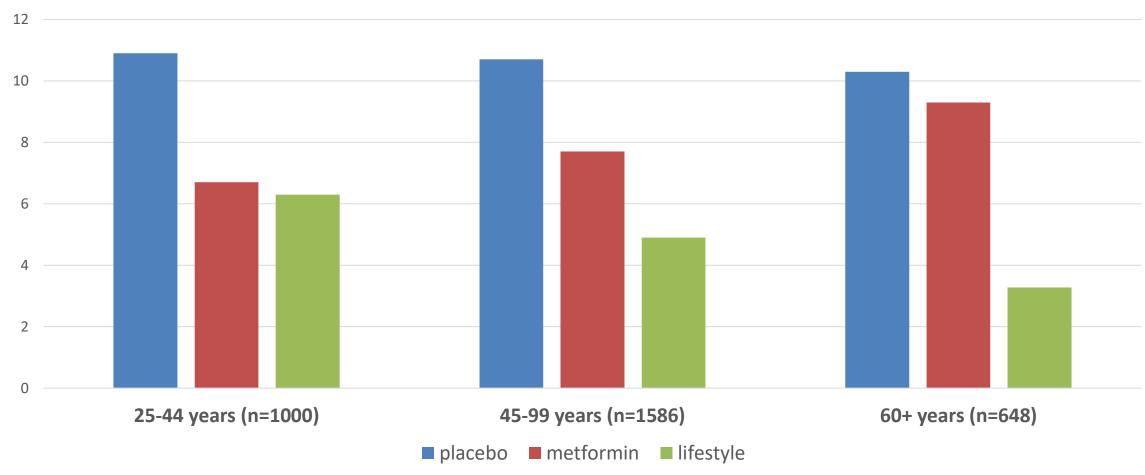
### **Prediabetes**

- > Identify those at risk
- > Screen
- > Encourage diet changes & exercise



### Progression to diabetes in patients with prediabetes

(per 100 person years)





# Lifestyle Management Recommendations

### Meal Planning

- Discuss food + housing insecurity, financial limitations
- Refer to Diabetes Educator or Dietician or local Diabetes Prevention Program (Bangor YMCA)

### Exercise

- Combination of aerobic & resistance training
- Stand up & move every 30 minutes
- Any activity is better than none



# Diagnosis

Prediabetes: A1C 5.7-6.4

Diabetes: FPG>126 or

A1C>6.5 or

Random PG>200 + classic sx



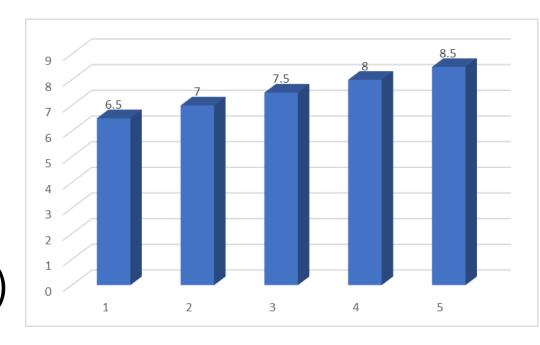
# Case Study: Angus

- 45 year old recently diagnosed with type II diabetes
- Works as a local delivery truck driver and lives in Crabapple Cove, Maine
- What are some initial strategies to employ and what are our goals?





### **Individualize A1C Goals**



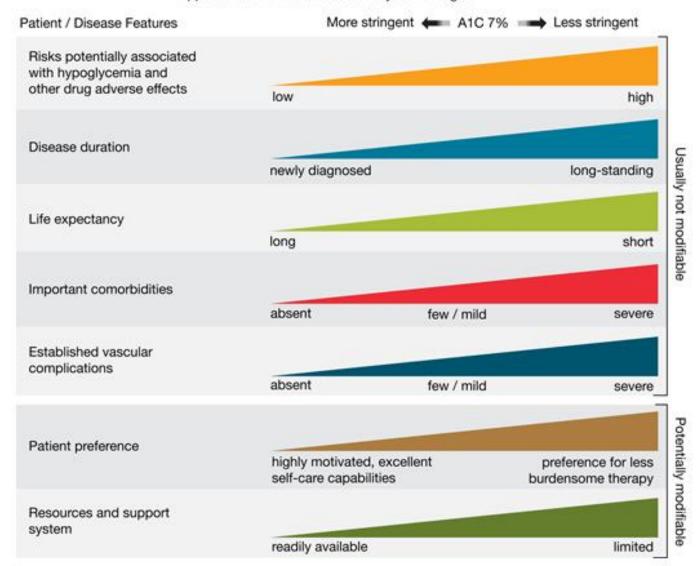
- <6.5 tight control (young, recent dx)</p>
- <7 usual control (most patients)</p>
- <8 relaxed control (older, comorbidities, decreased function)</p>
- <8.5 loose control (frail, end-stage)</p>

\*consider that A1C has a margin of error 0.5% on either side of value



# **Individualizing Control**

Approach to Individualization of Glycemic Targets





# **Individualizing Control**

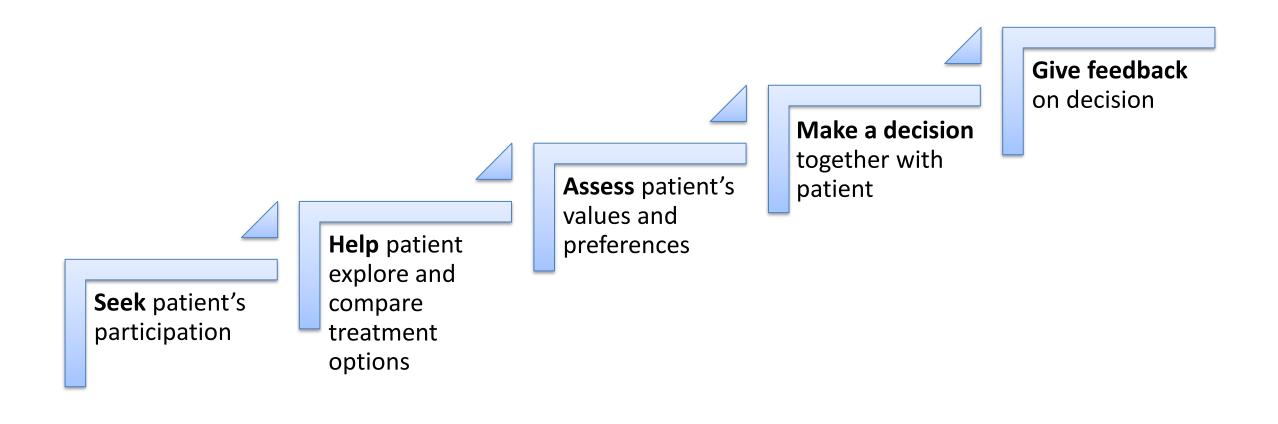
- Lower risk of hypoglycemia/side effects
- Newer diagnosis
- Long life expectancy
- Absent major co-morbidities
- Absent vascular complications
- Patient motivation & ability for selfcare
- High support level/access to resources →

- → Higher risk of hypoglycemia/side effects
- → Long-standing disease duration
- → Short life expectancy
- → Severe co-morbidities
- → Severe vascular complications
- → Preference for less burden of treatment
- → Limited support/access to resources

Less stringent control



# Goals for shared decision-making in diabetes







#### From: 4. Comprehensive Medical Evaluation and Assessment of Comorbidities: Standards of Care in Diabetes—2023

#### DECISION CYCLE FOR PERSON-CENTERED GLYCEMIC MANAGEMENT IN TYPE 2 DIABETES

#### **REVIEW AND AGREE ON MANAGEMENT PLAN**

- · Review management plan
- Mutually agree on changes
- · Ensure agreed modification of therapy is implemented in a timely fashion to avoid therapeutic inertia
- Undertake decision cycle regularly (at least once/twice a year)
- Operate in an integrated system of care

#### PROVIDE ONGOING SUPPORT AND MONITORING OF:

- Emotional well-being
- Lifestyle and health behaviors
- Tolerability of medications
- Biofeedback including BGM/CGM, weight, step count, A1C, BP, lipids

#### IMPLEMENT MANAGEMENT PLAN

 Ensure there is regular review; more frequent contact initially is often desirable for DSMES

### **ASSESS KEY PERSON CHARACTERISTICS**

- · The individual's priorities
- Current lifestyle and health behaviors
- · Comorbidities (i.e., CVD, CKD, HF)
- Clinical characteristics (i.e., age, A1C, weight)
- Issues such as motivation, depression, cognition

**OF TREATMENT** 

Social determinants of health

### **GOALS** OF CARE

- Prevent complications
- Optimize quality of life

### **UTILIZE SHARED DECISION-MAKING TO**

CONSIDER SPECIFIC FACTORS THAT IMPACT CHOICE

Impact on weight, hypoglycemia, and cardiorenal protection

Complexity of regimen (i.e., frequency, mode of administration)

Individualized glycemic and weight goals

Regimen choice to optimize medication use

Underlying physiological factors

Side effect profiles of medications

and reduce treatment discontinuation Access, cost, and availability of medication

- Ensure access to DSMES
- Involve an educated and informed person (and the individual's family/caregiver)
- Explore personal preferences

CREATE A MANAGEMENT PLAN

- Language matters (include person-first, strengths-based, empowering language)
- Include motivational interviewing, goal setting, and shared decision-making

#### **AGREE ON MANAGEMENT PLAN**

- · Specify SMART goals:
  - **S**pecific
  - Measurable
  - **A**chievable
- Realistic
- Time limited



Decision cycle for person-centered glycemic management in type 2 diabetes. Adapted from Davies et al. (211). BGM, blood glucose monitoring; BP, blood pressure; CGM, continuous glucose monitoring; CKD, chronic kidney disease; CVD, atherosclerotic cardiovascular disease; DSMES, diabetes self-management education and support; HF, heart failure.



# Person-centered glycemic management

### ASSESS KEY PERSON CHARACTERISTICS

- The individual's priorities
- Current lifestyle and health behaviors
- Comorbidities (i.e., CVD, CKD, HF)
- Clinical characteristics (i.e., age, A1C, weight)
- Issues such as motivation, depression, cognition
- Social determinants of health

### CONSIDER SPECIFIC FACTORS THAT IMPACT CHOICE OF TREATMENT

- · Individualized glycemic and weight goals
- · Impact on weight, hypoglycemia, and cardiorenal protection
- Underlying physiological factors
- · Side effect profiles of medications
- Complexity of regimen (i.e., frequency, mode of administration)
- Regimen choice to optimize medication use and reduce treatment discontinuation
- · Access, cost, and availability of medication



# Person-centered glycemic management

### UTILIZE SHARED DECISION-MAKING TO CREATE A MANAGEMENT PLAN

- Ensure access to DSMES
- Involve an educated and informed person (and the individual's family/caregiver)
- Explore personal preferences
- Language matters (include person-first, strengths-based, empowering language)
- Include motivational interviewing, goal setting, and shared decision-making

### AGREE ON MANAGEMENT PLAN

- Specify SMART goals:
  - Specific
  - Measurable
  - Achievable
  - Realistic
  - Time limited



# Person-centered glycemic management

### IMPLEMENT MANAGEMENT PLAN

 Ensure there is regular review; more frequent contact initially is often desirable for DSMES

### PROVIDE ONGOING SUPPORT AND MONITORING OF:

- Emotional well-being
- Lifestyle and health behaviors
- Tolerability of medications
- Biofeedback including BGM/CGM, weight, step count, A1C, BP, lipids

### REVIEW AND AGREE ON MANAGEMENT PLAN

- Review management plan
- Mutually agree on changes
- Ensure agreed modification of therapy is implemented in a timely fashion to avoid therapeutic inertia
- Undertake decision cycle regularly (at least once/twice a year)
- · Operate in an integrated system of care



### **Medication List**

### Class/Medication

### biguanide

metformin (Glucophage)

#### **SGLT-2** inhibitors (flozins)

canagliflozin (Invokana) empagliflozin (Jardiance)

dapagliflozin (Farxiga)

ertugliflozin (Steglatro)

### **GLP-1** receptor agonists

liraglutide (Victoza) semaglutide (Ozempic) dulaglutide (Trulicity)

exenatide (Bydureon) lixisenatide (Adlyxin) semaglutide (Rybelsus)

exenatide (Byetta)



# Case Study: Angus

- 45 year old recently diagnosed with type II diabetes
- HgBA1C=8.5 despite 3 months of lifestyle changes
- What will drive your decision in choosing a medication?





# **Evidence of Benefit**

	ASCVD	Heart failure	Chronic kidney disease**	Overweight or obesity	All other patients
Sodium-glucose co-transporter 2 inhibitor (SGLT-2i)	<b>✓</b>	<b>✓</b>	<b>✓</b>		
Glucagon-like peptide-1 receptor agonist (GLP-1 RA)	<b>✓</b>		<b>✓</b>	<b>✓</b>	
Biguanide (metformin)					<b>✓</b>



# **ADA 2023 Treatment Algorhythm**

### **USE OF GLUCOSE-LOWERING MEDICATIONS IN THE MANAGEMENT OF TYPE 2 DIABETES**

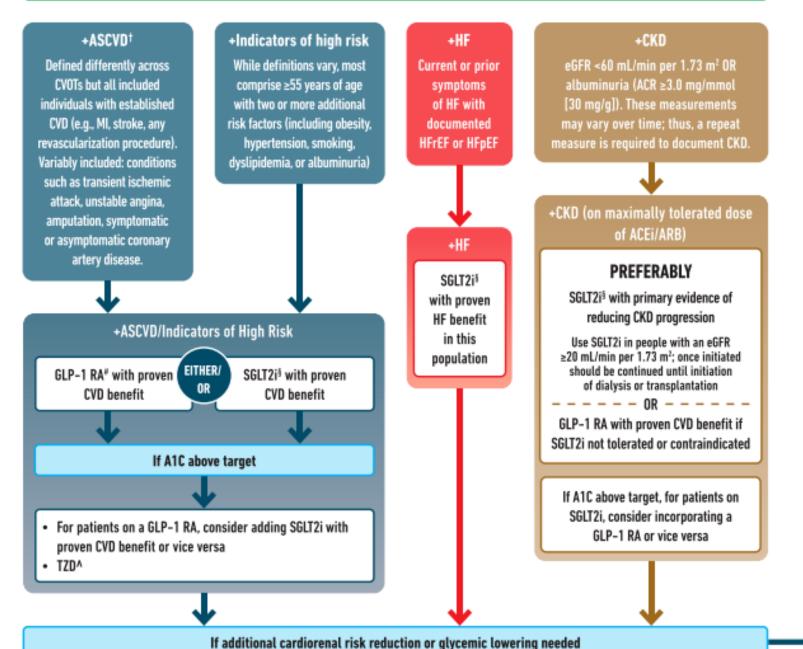
HEALTHY LIFESTYLE BEHAVIORS; DIABETES SELF-MANAGEMENT EDUCATION AND SUPPORT (DSMES); SOCIAL DETERMINANTS OF HEALTH (SDOH)



https://diabetesjournals.org/view-large/figure/4482963/dc23S009f3.tif

https://diabetesjournals.org/care/issue/46/Supplement\_1 Chapter 9, page 8 (Figure 9.3)







#### Goal: Achievement and Maintenance of Glycemic and Weight Management Goals

#### Glycemic Management: Choose approaches that provide the efficacy to achieve goals:

Metformin OR Agent(s) including COMBINATION therapy that provide adequate EFFICACY to achieve and maintain treatment goals

Consider avoidance of hypoglycemia a priority in high-risk individuals

In general, higher efficacy approaches have greater likelihood of achieving glycemic goals

Efficacy for glucose lowering

#### Very High:

Dulaglutide (high dose), Semaglutide, Tirzepatide

Insulin

Combination Oral, Combination Injectable (GLP-1 RA/Insulin)

#### High:

GLP-1 RA (not listed above), Metformin, SGLT2i, Sulfonylurea, TZD

> Intermediate: DPP-4i

#### Achievement and Maintenance of Weight Management Goals:

Set individualized weight management goals

General lifestyle advice: medical nutrition therapy/eating patterns/ physical activity Intensive evidencebased structured weight management program

Consider medication for weight loss Consider metabolic surgery

#### When choosing glucose-lowering therapies:

Consider regimen with high-to-very-high dual glucose and weight efficacy

Efficacy for weight loss

Very High:

Semaglutide, Tirzepatide

High:


Dulaglutide, Liraglutide

Intermediate:

GLP-1 RA (not listed above), SGLT2i

Neutral:

DPP-4i, Metformin







MICIS

Identify barriers to goals:

- . Consider DSMES referral to support self-efficacy in achievement of goals
- . Consider technology (e.g., diagnostic CGM) to identify therapeutic gaps and tailor therapy
- . Identify and address SDOH that impact achievement of goals

So let's start with a GLP-1!



# GLP-1s

### (glucagon-like peptide agonists)

- FDA approved in 2005-2017
- Nickname: the "tides"
- Mechanism of action: works in the pancreas to increase glucose dependent insulin secretion as an incretin mimetic, decreases glucagon, decreases GI emptying, increases satiety



What benefits would we expect from a GLP-1?



# GLP-1s

### (glucagon-like peptide agonists)

Benefits (newer drugs studied more/more evidence):

- decreased mortality
- decreased MACE (major adverse cardiac events)
- possible slowed progression of CKD
- weight loss



What side effects are most common with a GLP-1?



# GLP-1s

### (glucagon-like peptide agonists)

### Side effects:

- > GI: nausea, vomiting, diarrhea, constipation
- decreased appetite
- tolerance



What are some tips for using GLP-1s?



# GLP-1s

### (glucagon-like peptide agonists)

- > Always start with a low dose, including after a period of abstinence
- Wait 4-6 weeks before increasing dose
- Eat smaller, more frequent, low fat meals slowly
- Monitor glycemic control and decrease insulin if necessary
- Check baseline and periodic creatinine; electrolytes if significant ongoing GI symptoms



# **Indication: Obesity**

GLP-1s	DM	Obesity
semaglutide subq	Ozempic ™	Wegovy ™
liraglutide	Victoza ™	Saxenda ™
tirzepatide	Mounjaro™	Zepbound ™

- Other drugs in class (and certain brand versions) likely being used off-label
- > Studies of benefits in obesity without DM ongoing



# Medications for Type 2 Diabetes

Maine Independent Clinical Information Service, 2023



https://micismaine .org/educationtopics/clinicaltoolkit/

### GLP-1s (glucagon-like peptide agonists)

FDA approved in 2005-17 NICKNAME: the "tides"

MECHANISM OF ACTION: works in the pancreas to increase glucose dependent insulin secretion as an incretin mimetic, decreases glucagon, decreases GI emptying, increases satiety

BENEFITS (see individual drug information, newer drugs studied more): decreased mortality, decreased MACE (major adverse cardiac events), possible slowed progression of CKD

CONTRAINDICATIONS: Personal/family hx medullary thyroid carcinoma or multiple endocrine neoplasia syndrome type 2 (MEN-2, black box warning); use with relative caution with hx gastric surgery, gastroparesis, hx pancreatitis

#### SIDE EFFECTS:

Common: GI: nausea. vomiting, diarrhea, constipation, decreased appetite; tolerance;

Rare: thyroid C-cell tumor, MEN-2, pancreatitis, AKI, retinopathy, gallbladder disease



ADVICE TO COUNTER GI SIDE EFFECTS:

DRUG INTERACTIONS: Insulin (monitor glycemic control, consider

# Case Study: Angus

- ➤ 45 year old with type II diabetes
- > Taking a GLP-1 for one year
- Recent hospital stay for NSTEMI
- Any changes to diabetes regimen?





# SGLT-2s

(sodium-glucose co-transporter-2 inhibitors)

- > FDA approved in 2013-4
- > Nickname: the "flozins"
- Mechanism of action: works in the kidney to increase urinary glucose excretion by decreasing glucose resorption



What benefits would we expect from a SGLT-2?



### SGLT-2s

### (sodium-glucose co-transporter-2 inhibitors)

BENEFITS (not all drugs in class have data on all benefits, see individual drug information)

- decreases mortality
- decreases MACE (major adverse cardiac events)
- slows progression of CKD,
- decreases hospitalization in HFrEF (heart failure, EF<40%)</p>
- Benefit in other heart failure types
- Lowers blood pressure



What side effects are most common with a SGLT-2?



# SGLT-2s

### (sodium-glucose co-transporter-2 inhibitors)

#### SIDE EFFECTS:

- > Common: increased urinary frequency and volume resulting in
  - Thirst
  - Hypovolemia
  - acute kidney injury
  - Orthostatic hypotension
- infection (genital mycotic, UTI),
- > DKA-euglycemic



# SGLT-2s

### (sodium-glucose co-transporter-2 inhibitors)

#### INCREASED RISK FACTORS FOR DKA:

- acute serious illness
- surgery & colonoscopy (hold 3d prior)
- low carbohydrate diet (i.e. keto)
- Fasting
- sudden decrease in insulin dose
- hx of DKA
- alcohol use
- type 1 DM
- > age >65



What are some tips for using SLGT-2s?



### SGLT-2s

### (sodium-glucose co-transporter-2 inhibitors)

- Counsel patients to drink significantly more water
- Recheck Na, K, Cr at 4 weeks
- Use lowest starting dose, consider increase after 4 week labs (stop if GFR decreases 30%, smaller decreases common)
- Monitor blood pressure and volume status



### Medications for Type 2 Diabetes

Maine Independent Clinical Information Service, 2023



https://micismaine .org/educationtopics/clinical-

toolkit/

### SGLT-2s (sodium-glucose co-transporter-2 inhibitors)

FDA approved in 2013-4 NICKNAME: the "flozins"

MECHANISM OF ACTION: works in the kidney to increase urinary glucose excretion by decreasing glucose resorption

BENEFITS (not all drugs in class have data on all benefits, see individual drug information): decreases mortality, decreases MACE (major adverse cardiac events), slows progression of CKD, decreases hospitalization in HFrEF (heart failure, EF<40%), benefit in HFpEF (heart failure, EF>40%), lowers blood pressure

INCREASED RISK FACTORS FOR DKA: acute serious illness, surgery & colonoscopy (hold 3d prior), low carbohydrate diet (i.e. keto), fasting, sudden decrease in insulin dose, hx of DKA, alcohol use, type 1 DM, age >65

**CONTRAINDICATIONS**: severe renal or hepatic impairment (check individual drug dosing and GFR parameters)

#### DRUG INTERACTIONS: monitor diuretics and anti-hypertensives,

#### SIDE EFFECTS:

Common: increased urinary frequency and volume (resulting in thirst, hypovolemia, acute kidney injury, orthostatic hypotension), infection (genital mycotic, UTI), DKAeuglycemic

Rare: Fournier's gangrene, acute pancreatitis, increased fracture (canagliflozin), amputation (canagliflozin)





# **Case Study: Atticus**

- 65 year old with type II diabetes for 20 years
- Taking basal insulin for two years
- Started on SGLT-2
- Two episodes of symptomatic hypoglycemia with glucose of 60 and 50 in past week
- Considerations?





# Modifiable and non-modifiable risk factors for hypoglycemia

Modifiable	Non-modifiable
Irregular eating habits	Longer duration of diabetes
Insulin	Frailty or older age
Sulfonylureas, meglitinides	Cognitive impairment
Polypharmacy (e.g., non-selective beta-blockers)	Chronic kidney disease or hepatic dysfunction
Alcohol use	Hypoglycemia unawareness

Source: Veterans Administration materials, p.16,

https://www.pbm.va.gov/PBM/AcademicDetailingService/Documents/Academic\_Detailing Educational Material Catalog/IB 1402 Diabetes CG.pdf



# Hypoglycemia increases risk of:

- Cardiovascular events
- Cardiovascular mortality
- All-cause mortality
- > Falls
- Car crashes

Rule of 15: if less than 70, consume 15g carbs 4-6oz juice/soda, wait 15 min, recheck (if over 100, proceed with snack/meal), if not repeat



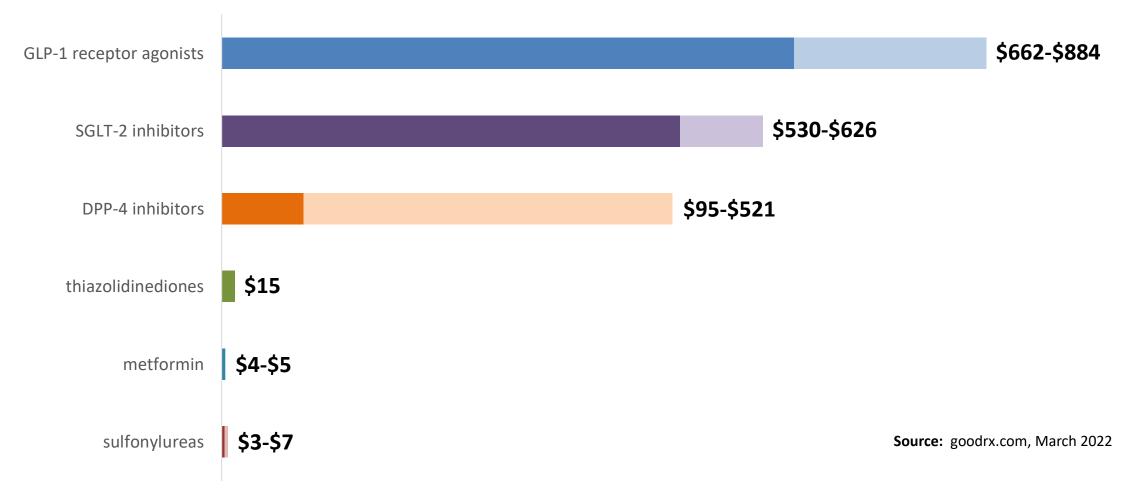


# **Continuous Blood Glucose Monitoring**

- Can help patients achieve target glucose levels & improve quality of life
- Most insurance coverage based on insulin use or hypoglycemic events
- Some patients choose to purchase sensors/use coupons
- Target ranges/warnings can be individualized
- For those on insulin, can increase hypoglycemia awareness



### **Costs of medications**





Antiplatelet recommendations



#### Primary prevention (no CVD)

Balance risk and benefits. In older adults (e.g., ≥ 70 years), risk appears to outweigh benefit.

#### Secondary prevention (has CVD)

- Use antiplatelet therapy (e.g., aspirin) in most patients unless contraindicated.
- Use clopidogrel 75mg in patients with an aspirin allergy.



Blood pressure recommendations



- Measure BP at every clinical visit using appropriate method, patient preparation, and technique.
- Suggest BP goal < 130/80 mm Hg. For patients 60 years and over with T2DM, recommend Systolic BP goal < 140 mm Hg with an added benefit to lowering Systolic BP further for those between 130 and 140 mm Hg.
- Treat with a thiazide diuretic, angiotensin-converting enzyme inhibitor (ACEI), angiotensin receptor blocker (ARB), or calcium channel blocker (CCB).
- Consider use of an ACEI or ARB if proteinuria present.\*\*



Cholesterol



- For all patients with diabetes who are > 40 years of age, prescribe a statin.
- Patients > 40 years without other CVD risk factors:
  - Prescribe a moderate intensity statin (e.g., atorvastatin 20mg daily).
- Patients with CVD or CVD risk factors (e.g., 10-year ASCVD risk > 20%):
  - Prescribe a high-intensity statin (e.g., atorvastatin 40-80mg).



> Feet



- VA PAVE (Prevention of Amputation for Veterans Everywhere) is a program designed to prevent limb loss. It expands the care and treatment of clients at risk for amputation or who have had a prior amputation. <u>VHA Directive 1410 for PAVE</u>.
- Veterans are encouraged to not go barefoot, use mirrors to view the bottom of their feet to look for ulcers, avoid hot water, and notify their healthcare team if they have wounds that do not heal rapidly.



Gastroparesis



- Recommend a low-fiber, low fat dietary plan with small, frequent meals with a greater proportion of calories as liquids.
- Withdraw medications that can worsen symptoms: Opioids (slowly taper), anticholinergics, GLP-1s, pramlintide, and DPP-4s when clinically feasible
- Metaclopramide may be used for up to 12 weeks in patients unresponsive to other therapies.
- · Consider referral to registered dietitian.



Kidney disease



- Determine eGFR at diagnosis and annually thereafter.
- Obtain a urine albumin-to-creatinine ratio at diagnosis and annually thereafter.
- Prescribe an ACEI or ARB in Veterans with diabetes, hypertension, and elevated urinary albumin >30 mg/g Cr (e.g., spot urinary to albumin creatinine ratio (UACR)) and/or an eGER <60 ml /min/1.73 m<sup>2</sup>.



### Neuropathy



- Comprehensive foot exam, including:
- Visual inspection (e.g., skin integrity, toe nails, callouses, deformities, ulcers)
- Determination of temperature, vibration, or pinprick sensation, and 10-g monofilament exam
- Optimize glycemic control for symptoms of autonomic neuropathy and overall health.
- Prescribe duloxetine, gabapentin, or pregabalin for neuropathic pain in accordance with VA PBM clinical guidance.



Obesity



- Refer Veterans to the MOVE! Weight Management Program and/or refer to registered dietitian for individual counseling.
- Provide pharmacologic therapy for weight loss when indicated.
- Avoid medications which can contribute to weight gain where clinically feasible.
- · Refer for surgical weight loss interventions, especially if:
  - BMI 35-39 kg/m<sup>2</sup> with obesity associated conditions
  - BMI ≥ 40mg/m²



### Retinopathy



- All Veterans should have a dilated retinal exam or retinal imaging to detect retinopathy.
- Screen at least every other year for Veterans with no retinopathy on prior exams.
- More frequent screenings required if risk factors for progression of retinopathy are present (e.g., pregnancy).
- Follow-up for retinopathy should occur in conjunction with an eye care professional.



### Smoking



- Drug therapy using nicotine replacement, bupropion, or varenicline significantly improves
  cessation rates.
- Adding counseling programs to pharmacotherapy further increases the chances for success.
- Contact your tobacco cessation clinician to learn about programs available at your facility.
- Veterans can also be referred to the Veteran tobacco quitline at 1-855-QUIT-VET.



Vaccines



- Recommend influenza vaccine annually. + COVID vaccine
- Other recommended vaccines include:
  - Pneumonia vaccines
  - Hepatitis B
  - Vaccines as per immunization schedule (e.g., Tdap, MMR, HPV, Zoster)



# Summary

- Lifestyle management remains the cornerstone of managing prediabetes and diabetes
- Choose medications based on co-morbidities
- Adjust A1C targets to avoid hypoglycemia
- Use guidelines to provide comprehensive care for people with diabetes



# micismaine.org



### References

- Standards of Care in Diabetes-2023, Diabetes Care 46(1).
  <a href="https://diabetesjournals.org/care/issue/46/Supplement 1">https://diabetesjournals.org/care/issue/46/Supplement 1</a>
- Type 2 Diabetes: A VA Clinician's Guide to Diabetes Management in Primary Care, 2020.
  - https://www.pbm.va.gov/PBM/AcademicDetailingService/Documents/508/IB10-1402 Type2DiabetesCliniciansGuide 508Conformant.pdf
- Alosa Health: Managing type 2 diabetes. <a href="https://alosahealth.org/clinical-modules/diabetes/">https://alosahealth.org/clinical-modules/diabetes/</a>
- RxFiles: Objective Comparisons for Optimal Drug Therapy, subscription required. https://www.rxfiles.ca/rxfiles/

